

2016-2017 ANNUAL REPORT





Eastgardens Customer Service Centre 152 Bunnerong Road Eastgardens NSW 2036

Rockdale Customer Service Centre 444-446 Princes Highway Rockdale NSW 2216

1300 581 299 | 9562 1666 Tel Email council@bayside.nsw.gov.au www.bayside.nsw.gov.au Web

Ref F17/1272



CONTENT

Introduction

04 Mayor's Message

05 General Manager's Message

06 About Bayside

08 About Council

Progress Reporting

11 Major Projects

25 End of Term Report

26 Challenges and Looking Ahead

27 Operational Plan



Statutory Reporting

128 Condition of Public Assets

129 Elected Members

130 Senior Staff

132 Overseas Visits

133 Contracts Awarded

134 Legal Proceedings

136 Private Works

137 Financial Assistance

139 External Organisations

142 Equal Employment Opportunity

144 Stormwater Management

145 Coastal Protection

146 Companion Animals

147 Special Rate Variations

151 Code of Conduct Complaints

153 Public Interest Disclosures

154 Access to Information

MAYOR'S MESSAGE



As the inaugural Mayor of Bayside Council I am very pleased to present this first annual report.

I have been in local government for over 30 years and I am very aware of the great responsibility that has been given to me.

I would like to thank all staff for the work they have done on the amalgamation so far. There is still much more to do. I will continue to work for all our residents and ensure that we are indeed one community.

One of my first acts as Mayor was to call for a full review of the cost of this amalgamation. I intend to ask the state Government to fully fund all costs associated with the amalgamation.

I am also aware of the importance of open space and sporting fields. I live in the area and, like all residents, I am concerned about the increasing high rise development across our city. It is important that we maintain the right balance between development and services and facilities that satisfy the recreational needs of our growing community.

This Annual Report highlights Council's major projects being undertaken to provide quality and appropriate facilities which support community life in Bayside.

Council is here to serve the community and I am committed to ensuring Council remains focused on residents and their concerns.

To ensure we remain accountable to our community, all Council meetings are live streamed on social media and I will work to ensure levels of transparency and openness are maintained in all Council's decisions.

I would like to thank my fellow Councillors for their support as we continue to make Bayside a better place.

Cr Bill Saravinovski

Mayor

GENERAL MANAGER'S MESSAGE

I am pleased to present the 2016/17 Annual Report, in which you will read about Bayside Council's achievements over the past year. The Annual Report outlines Council's activities, outcomes and financial position for the year ending 30 June 2017. It is an assessment of Council's sound performance in the past financial year.

It is important to ensure Council is achieving its organisational goals and performing in line with the 2016/17 Operational Plan. The Annual Report allows us to demonstrate to the community what has been achieved throughout the past financial year, and how we are delivering Bayside's strategies and plans.

A Time of Change

In September 2017, Bayside welcomed the return to elected representation with 15 Councillors, including a Mayor and Deputy Mayor being sworn in at the first Extraordinary Meeting of Bayside Council. From an organisational perspective, the stability and retention of knowledge due to the return of 11 elected representatives from the former councils, as well as the welcome addition of our four new Councillors, will be extremely beneficial as we continue to work together to improve services, infrastructure and community facilities for Bayside, now and into the future.


Organisationally, Council staff have been colocated across the Bayside local government area, to ensure consistent and responsive service delivery, which has continued to expand in a planned manner through a strategic approach to understanding community needs.

Capital Works

As promised, we have delivered several major infrastructure projects for the community. Among these are the Angelo Anestis Aquatic Centre and the Mascot Childcare Centre. These key projects continue to demonstrate Council's commitment to the early delivery of quality infrastructure that meets the needs of our diverse and unique community.

In Closing

As always, I am most grateful for the ongoing support I receive in my role from all staff and my Executive Team. It is a team effort and we all strive to make improvements for the well-being and advancement of the Bayside community. Much has been achieved, yet of course, there remains much to be done in the year ahead.



Meredith Wallace General Manager



ABOUT BAYSIDE

On 9 September 2016, the Minister for Local Government issued the Governor's Proclamation that created Bayside Council by amalgamating the former local government areas of the Rockdale City Council and the City of Botany Bay.

Snapshot

The Bayside local government area now comprises 29 suburbs covering a combined land area of 5,538 hectares (55 square kilometres). At 30 June 2016 the estimated resident population of Bayside local government area was 160,944. This is forecast to grow to 213,291 by the year 2036 – an increase of 25.7%.

Bayside has a high residential population with an approximate population density of 32.24 persons per hectare. 54% of Bayside's housing is comprised of medium and high density as compared to 40% in Greater Sydney. Whereas only 45.4% of housing is a separate dwelling as compared to 58.9% in Greater Sydney.

The Bayside local government area is a culturally diverse community with 38% of residents coming from a culturally and linguistically diverse background and 8.2% of residents do not speak English fluently compared to the Greater Sydney average of 5.8%.

The Bayside Council has significant NSW infrastructure within our boundaries and key transport corridors between Port Botany, Sydney Airport and greater Sydney, change is everywhere and so are the opportunities.

More information on Bayside Council's Profile may be found at **www.bayside.nsw.gov.au**



Infrastructure Assets

8 km Lady Robinsons Beach

721 km Kerb & Gutter

684 km Paved Footpaths

358 km Sealed Roads

44 Bridges

15 km Retaining Walls & Sea Walls

10 km Creeks & Channels

8063 Drainage Pits

207 km Pipes, Culverts & Channels

80 Pollutant Traps & Quality Devices

227 Parks & Reserves

124 Playgrounds

23 Reserves with Sport Facilities

3 Depots

2 Administration Buildings

3 Town Halls

2 Aquatic Centres

8 Library Buildings

8 Child Care & Kindergarten Buildings

4 Baby Health Centre Buildings

62 Public Amenity Buildings

80 Recreation & Community Buildings

5 Grandstands



ABOUT COUNCIL

Council's Role

The Local Government Act requires Council to:

- Properly manage appropriate services and facilities for the local community.
- Exercise community leadership.
- Exercise its functions taking into account the principles of multiculturalism and social justice.
- Look after the environment, taking into account the long-term and cumulative effects of its decisions.
- Effectively account for and manage local assets.
- ▶ Plan for future and current communities.
- Aid the involvement of Councillors, the public and Council staff for the benefit of local government.
- Raise money for local purposes by such means as levying rates, charges and fees in a fair way.
- Keep our community and the State Government informed about its activities.
- Exercise its regulatory functions consistently and without bias.

Our Values

VISIONARY LEADERSHIP

We are all leaders – decisive, outward focused and forward thinking, setting the vision for Bayside Council today and into the future.

MEANINGFUL RELATIONSHIPS

We support and invest in each other - creating a strong collaborative culture.

EMPOWERED PEOPLE

We are courageous and innovative - committed to making a difference in our work.

EXCEPTIONAL SERVICE

We go above and beyond - delivering an outstanding customer experience every time.

At Bayside Council, we believe that to achieve sustainable success, we need to grow in a responsible way and meet the expectations of our customers, regulators, employees and the wider community. This belief is reflected in the values that are at the heart of our culture and guide us in our day-to-day operations.

We aim to be dependable, open and connected in everything we do. We want to ensure that our employees feel able to stand up for what is right, highlight potential risks and act with integrity, even when faced with pressure to act otherwise.

To make sure everybody at Council lives up to these values, they form part of everyone's annual performance review. The values include identifying statements and signature behaviours to demonstrate what working at Bayside means.

Decision-Making

This report is for the period 9 September 2016 to 30 June 2017. It includes the achievements of Council in implementing the former City of Botany Bay and Rockdale City Council's Operational Plan based on composite Delivery Programs as well as the statutory information required by clause 217 of the Local Government (General Election) Regulation 2005.

Bayside Planning Panel

Council has established an Independent Hearing and Assessment Panel, referred to as the 'Bayside Planning Panel'. It comprises appropriately qualified people independent of Council and community representatives.

The Bayside Planning Panel is charged with determining a range of development applications on behalf of Council and reviewing and making recommendations to the Council about planning proposals. Panel determinations are made as independent assessments consistent with the Local Environment Plan and Development Control Plans, adopted by Council.

Bexley Rockdale Banksia Kyeemagh Hillsdale Banksmeadow Bexley Bexley Rockdale Banksia Kyeemagh Hillsdale Banksmeadow Bexley Botany Brighton Le Sands Monterey Botany Bay Ramsgate Beach Ramsgate Ramsgate Banksmeadow Sandringham Rosebery Daceyville Rastcot Pagewood Pag

BEXLEY WARD

BOTANY BAY WARD





ROCKDALE WARD



Councillor **Joe Awada** ALP



Councillor

James Macdonald

IND



Councillor **Tarek Ibrahim**ALP



Councillor
Christina Curry
ALP



Councillor **Petros Kalligas**LIB



Councillor **Liz Barlow** IND



Councillor **Ed McDougall**ALP



Councillor

Michael Nagi

LIB



Councillor **Scott Morrissey**ALP



Councillor **Bill Saravinovski** ALP

Councillors

Mayor:

Councillor Bill Saravinovski September 2017 to September 2019

Deputy Mayor:

Councillor Joe Awada September 2017 to September 2019



Councillor **Ron Bezic** LIB



Councillor **Vicki Poulos** LIB



Councillor **Dorothy Rapisardi**ALP



Councillor **Paul Sedrak**LIB



Councillor **Andrew Tsounis** IND

Executive and Services



Meredith Wallace General Manager

- ► Executive Services
- Communications & Events
- ► Major Projects Delivery
- People & Organisational Culture



Michael McCabe
Director City Futures

- ▶ Strategic Planning
- ► Development Services
- Certification
- ► City Infrastructure
- Property



Debra Dawson Director City Life

- ► Community Capacity Building
- Recreation & Community Services
- ▶ Compliance
- ► Libraries & Customer Service



Daniel Fabri Director City Performance

- Finance
- ► Governance & Risk
- ► Information Technology
- ▶ Procurement



Colin Clissold Director City Presentation

- ► City Works
- ► Parks & Open Space
- ► Airport Business Unit
- Waste & Cleansing Services

PROGRESS REPORTING

Major Projects


Council is committed to progressing major community projects to provide quality and appropriate facilities which support community life in the City of Bayside.

The following projects were completed in the 2016-2017 year:

- ► Angelo Anestis Aquatic Centre
- ▶ Mascot Childcare Centre

The following projects are currently underway:

- ▶ Ramsgate Beach Thriving Town Centre (Construction)
- Cook Park Amenities opposite Emmaline Street (Construction)
- ► Cahill Park playground (Construction)
- ▶ Booralee Amenities (Design)
- ▶ Jellicoe Park Amenities (Design)
- ▶ Bicentennial Park Synthetic Turf (Design)
- ▶ Bexley Oval Amenities (Design)
- ► Scarborough Park Amenities (Production Ave) (Design)
- ► Tonbridge Reserve Amenities (Design)
- ► Eastgardens Library (Design)
- ▶ Wentworth Avenue two intersections (Design)
- ▶ Depena Reserve Amenities (Design)
- ► Kyeemagh Reserve Amenities (Design)
- ► Scott Park Amenities (Design)
- Mutch Park Skatepark (Design)
- ► Exell Street Drainage (Design)
- ► Arncliffe Youth Centre (Planning)



Angelo Anestis Aquatic Centre

The Angelo Anestic Aquatic Centre was officially opened by Council on 26 January 2017. The centre provides the community with a state-of-the art aquatic and leisure centre.

Facilities include:

- ▶ 50 metre outdoor pool capable of hosting water polo, with a covered grandstand adjacent;
- ▶ 25 metre indoor pool functioning as a combined learn-to-swim and competition pool (8 lanes);
- ► Children's club / creche combined with community space;
- Gymnasium and fitness area;
- Café;
- ► Changerooms and amenities;
- Administrative rooms;
- ► Car parking for approximately 109 cars.

Total Project Cost: \$24 million

Funding sources:

- ► Developer (Section 94) contributions: \$13.2 million
- ► Asset renewal funds: \$5 million
- ► Asset sales: \$5.8 million







Mascot Childcare Centre

The works at the Mascot Childcare Centre include improved security and entry to the centre with new fencing, and an administration centre created. Rooms and playgrounds were created to provide new care service for 0-2 year old children.

Construction started in December 2016 and was completed to meet the February 2017 new term.





Ramsgate Beach Thriving Town Centre

The former Rockdale City Council created the Thriving Town Centres Program as a means to establish sustained public investment in areas which function as focal points for economic activity and the community as a whole.

Planning for the upgrade of the Ramsgate Beach Thriving Town Centre commenced in late 2012 with the engagement of a multi-disciplinary design team to develop master plan options and detailed design documentation. Construction commenced in 2016.

The key improvements of the reconfigured town centre are:

- Improved circulation and parking, including additional disabled parking;
- Creation of public plaza;
- Improved lighting;
- Additional seating;
- New public amenities;
- Wider paved footpaths suitable for outdoor dining and improved access and safety for pedestrians;
- ▶ Street trees and landscaping.



Cook Park Amenities opposite Emmaline Street, Ramsgate

Council is undertaking upgrades to the Cook Park Amenities opposite Emmaline Street to provide the community with high quality facilities that are accessible to everyone and to replace the existing facilities.

The building includes new accessible unisex toilet with baby change, four new unisex toilets, operational lunch room, storage area and external hand wash and bubbler.





Cahill Park Playground, Wolli Creek

Council is constructing a new playground at Cahill Park, Wolli Creek. Construction started in April 2017 and opened to the public in September 2017.

Stage I of the Cahill Park Masterplan implementation works is a new playground designed for different ages and capabilities adopting new play concepts that encourages imaginative play.





Booralee Amenities

Council has approved the design and construction of an amenities building at Booralee Park.

Construction is commencing in August 2017.

Jellicoe Park Amenities

Council is building a new sports facilities and amenities at Jellicoe Park, Pagewood.

The proposal is to demolish the three existing buildings and consolidate the facilities into one building.

The building will include:

- ▶ 5 unisex toilets:
- ▶ 1 ambulant unisex toilet:
- ▶ 2 accessible toilets with shower and baby change;
- ▶ 4 change rooms;
- ▶ 1 referee change room;
- ▶ Canteen;
- Operational lunch room and storage;
- Meeting room;
- External hand wash.

Construction commenced October 2017.





Bicentennial Park Synthetic Sporting Fields

Council has approved the design and construction of a Football synthetic playing surface, drainage and pavement at Ilinden Sports Centre, Bicentennial Park, Rockdale for use by local schools and clubs, as well as recreational use by the community for training and competitions.

The purpose of the synthetic playing surface is to allow for current usage as well as expectations for future growth in the area.

The project consists of the replacement of the existing turf playing field with a state of the art FIFA 1 Star accredited synthetic field and which meets the requirements of Football NSW.

Construction commenced in August 2017.

Bexley Oval Amenities

Council is building new public amenities at Bexley Oval. The project aims to provide safe facilities for the community and will include:

- ▶ 4 new unisex toilets;
- ▶ 1 accessible toilet with baby change;
- ▶ 1 x ambulant toilet;
- ► Canteen and storage area;
- External hand wash and bubblers.

Construction commenced in Spring 2017.



Scarborough Park Amenities (Production Ave) and Tonbridge **Reserve Amenities**

Council is proposing upgrades to the amenities buildings in Scarborough Park and Tonbridge Reserve.

The proposal is to demolish the existing amenities and build two new high quality facilities that provide accessible facilities for park users and the community.

The new buildings will provide:

- ▶ Six new unisex toilets:
- ▶ One unisex accessible toilet with baby change facilities;
- ▶ Canteen facilities;
- Storage;
- ▶ Showers and change rooms;
- Meeting room;
- External hand wash and bubbler;
- ▶ Covered areas.

Construction is anticipated to commence in Spring 2017.






Eastgardens Library and Customer Service Centre

Council is refurbishing the existing Eastgardens Library which will include a new Customer Service Centre.

Construction started in June 2017 and it is anticipated to be open to the public by October 2017. The works include refurbishment of the existing council library foot print and an increase to the customer service area to offer a variety of services.

The open plan adopts new technologies and offers a welcoming spacious multipurpose centre for the community.





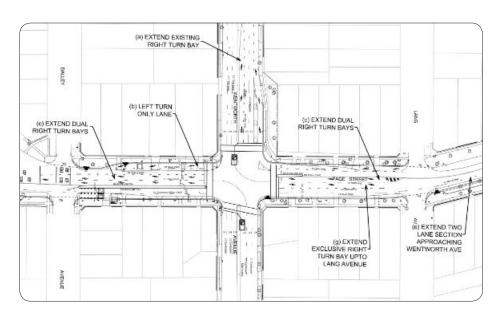
Wentworth Avenue - Two intersections

Due to increasing traffic congestions in the vicinity of Pagewood Public School during morning and afternoon peak times Council initiated traffic studies in mid-2015 to help control the problem by carrying out measures to increase the capacity of the roads, in this case, especially Page Street.

After undertaking traffic studies and performing traffic modelling, design plans have been prepared to undertake the necessary construction works for traffic improvements.

Council is improving traffic safety at the Wentworth Avenue and Baker Street intersection, Pagewood. Council proposes to have traffic lights installed at the intersection.

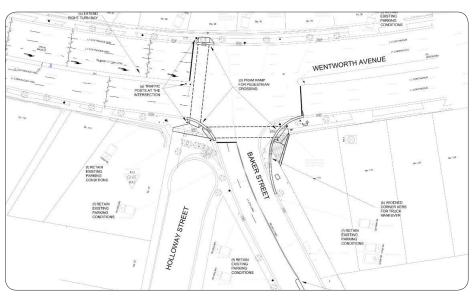
Design Plans have been prepared showing the extent of works as per following:



- (a) Traffic light posts at the intersection;
- (b) Widening the south-eastern corner kerb to allow trucks turning;
- (c) Extend existing eastbound right turn lane turning into Baker Street from Wentworth Avenue;
- (d) Construction of pram ramps providing pedestrian crossing at two points across Baker Street and Wentworth Avenue;
- (e) Traffic islands at the Baker Street and Holloway Street intersection to prioritise the Holloway Street Traffic; and
- (f) Retain existing parking arrangements at the intersection.

At this stage, Council is undertaking the construction and services designs. It is proposed to have these designs and subsequent approvals from RMS within the next 5-6 months.

Constructions works are envisaged to begin around May-June 2018.



Depena Reserve Amenities

Council is refurbishing and extending the existing public amenities at Depena Reserve. The project aims to provide safe facilities for the community and will include:

- ▶ 14 female toilets and 1 ambulant;
- ▶ 7 male toilets, 1 ambulant and 6 urinals;
- ▶ 1 accessible toilet with baby change;
- Store room;
- External hand wash.

Construction is commencing in February 2018.

Kyeemagh Boat Ramp Reserve Amenities

Council is building a new public amenities at Kyeemagh Boat Ramp Reserve. The project aims to provide safe facilities for the community and will include:

- ▶ 2 unisex toilets;
- ▶ 1 ambulant unisex toilet:
- ▶ 1 accessible toilet with baby change;
- ▶ Store Room;
- ► Operational lunch room;
- External hand wash.

Construction is commencing in February 2018.



Scott Park Amenities

Council is refurbishing the existing amenities at Scott Park, the project will provide new fixtures and fittings to the existing building. Improved security screens, ventilation and lighting.

The refurbishment will include:

- ▶ 2 female toilets;
- ▶ 2 male toilets and urinal;
- ▶ New basins:
- ▶ 1 accessible toilet with baby change;
- ▶ New doors to the existing facility;
- ▶ Paint the existing building;
- ▶ Retile the floors and walls;
- ▶ New lighting to the existing building.

Construction is commencing in February 2018.

Mutch Park Skatepark

Council is constructing a new skate park at Mutch Park, the works include new park furniture, shade/shelter, lighting and landscaping.

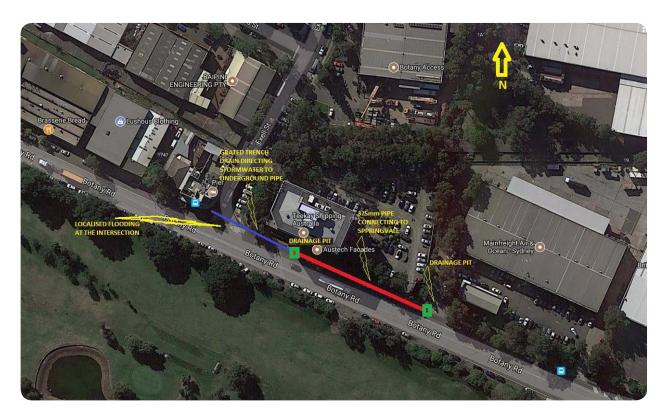
The development application has been lodged and we anticipate construction will commence early 2018.



Exell Street Drainage

The intersection of Exell Street and Botany Road floods during most storm events. Localised flooding occurs due to the topography of the intersection being a low point for water to pond in. Council has prepared design plans and is working with the RMS to have these plans approved in order to tender for construction.

The design involves having new stormwater pits and pipe along Botany Road to direct water away from the intersection into the Springvale drain. The intersection itself requires reconstruction and a grated trench drain to be installed to carry water away from the intersection into the stormwater pipeline.



Arncliffe Youth Centre

The Arncliffe Youth Centre will be a state-ofthe-art facility able to accommodate a wide range of services focused on young people and recreational activities. The Centre will provide young people with opportunities for learning, study, homework space, musical and artistic pursuits as well as a safe haven to receive ongoing support and counselling.

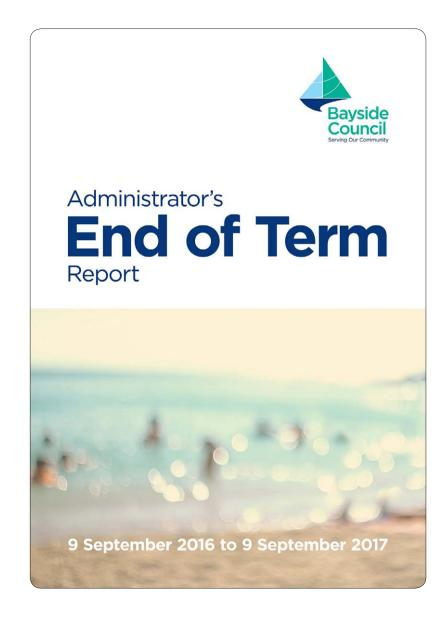
The two indoor multi-purpose courts, one with grandstand seating for up to 280 spectators, will provide for a variety of recreational activities including basketball, volleyball, futsal and badminton to the current and future needs of the growing population of young people in the Arncliffe and wider local government area.

The Youth Centre will be constructed in Arncliffe in conjunction with the housing development proposed for the same site.

END OF TERM REPORT

In addition to the Progress Reporting against the Operational Plan, an Administrator's End of Term Report was received at the Council Meeting of 9 August 2017.

This Report is included in the Appendix.



CHALLENGES AND LOOKING AHEAD



Challenges

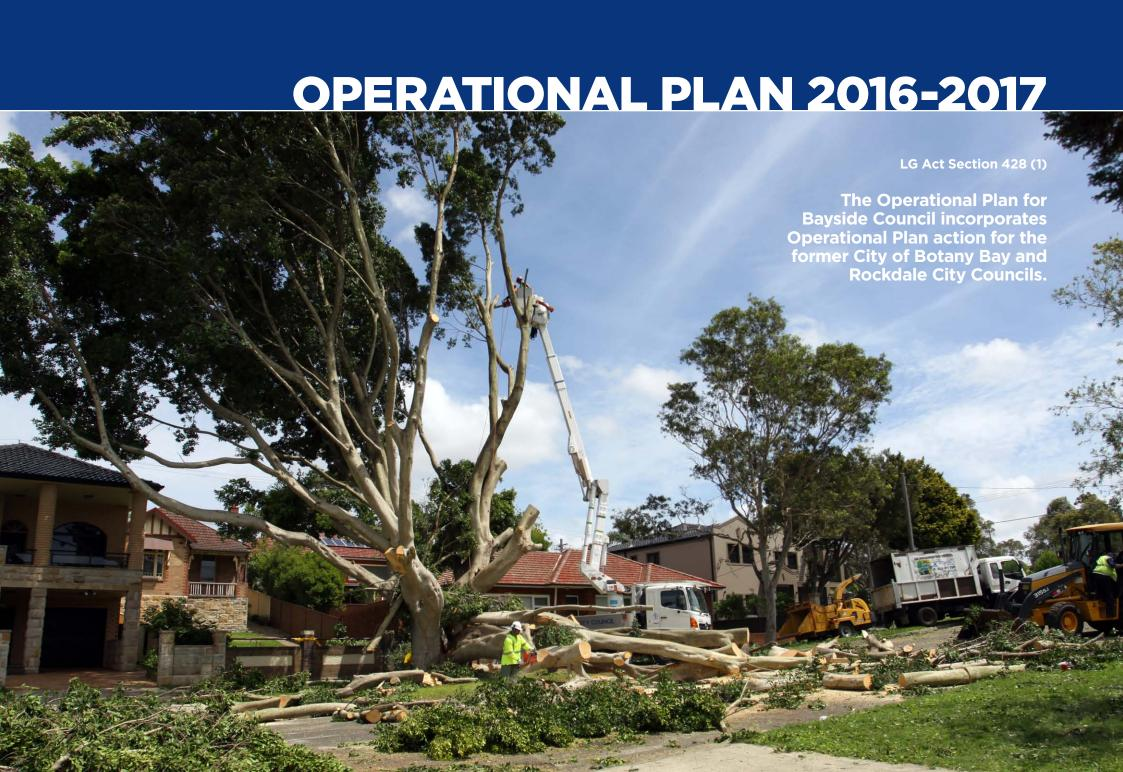
Council was faced with the following challenges in 2016/17:

- Managing its growing population;
- Advocating for improved traffic and transport options;
- Delivering key community infrastructure at the right time;
- Revitalising strip shopping centres;
- Addressing community perceptions of safety;
- ▶ Managing the transition to the new Council.

Looking Ahead

Council is looking ahead to 2017/18 and plans to undertake the following actions:

- ► Foster community pride;
- Develop precinct structure plans for urban growth areas;
- ► Complete projects identified in the Capital Works Plan;
- Undertake service reviews to identify efficiencies and cost saving opportunities.



"Diverse, Active, **Healthy and Inclusive** Communities"

Snapshot on Performance:

Bayside Council understands the complexities and benefits of a diverse and active community and works to initiate and support opportunities that enhance their health and wellbeing. We celebrate with pride our heritage and the uniqueness of our residents.

Some of the achievements for Bayside Council during the July 2016 to June 2017 period included:

- Welcoming 1280 new citizens to Australia and the Bayside area at 12 citizenship ceremonies:
- ► Celebrating community life through a diverse Events calendar which saw increasing numbers of people visit events including the Mascot Taste of Life Food & Wine Fair, Christmas Carols in Botany and Brighton, Australia Day celebrations, Lunar New Year festivals, Reconciliation Day and NAIDOC Week ceremonies, and ANZAC Day Remembrance services. Approximately 80 000 people watched Council's New Year's Eve fireworks display at Brighton Beach;
- ▶ Opening the Award winning Rockdale Library and commencing the renovation of Eastgardens Library and Customer Service Centre, which is due for completion in September 2017;

- ► Completing the Angelo Agnestis Aquatic Leisure Centre and continuing to encourage active and passive recreation through the provision of open space, playgrounds, sporting fields and community facilities:
- ▶ Partnering with NSW Government to establish the Stronger Communities Fund as part of the amalgamation. Bayside Council was allocated \$10 million over two (2) years to fund major infrastructure projects with \$1 million of that funding specifically targeted for grants to eligible community groups and organisations.

Council also continued to operate its Community Grants Funding program which assists not for profit community organisations with small grants, and continued its support of the local Club Grants funding program:

- Managing and delivering a comprehensive range of community services for older people, people with a disability, youth, families and children through the provision of Meals on Wheels and centre-based meals services. Children Services and Youth Services:
- Actively working with sporting clubs and the community to encourage the development and support of teams that incorporate people from diverse cultures and of all abilities:

- ▶ Maintaining an ongoing audit and upgrade of playground facilities and constructing new playgrounds at Slade Rd and Silver Jubilee Reserves;
- ► Strengthening of relationships with NSW Police LACs and the PCYC and continuing our active involvement in community safety initiatives including White Ribbon Day and maintaining and monitoring the location of CCTV surveillance at identified hot spots;
- ► Conducting Learn to Swim programs at Botany Pool and completing 192 pool inspections at private home swimming pools:
- ▶ Supporting lifelong learning through the provision of Library services across Bayside and over 25 community programs including language specific events, story time and author talks, and pop up libraries.

The Operational Plan for Bayside Council incorporates a number of the Operational Plan actions for the former City of Botany Bay and Rockdale City Councils.

For ease of identification a colour code text for results on measures has been utilised:

Rockdale: ORANGE Botany: **BLUE** Bayside: **GREEN**



An Inclusive Community that Celebrates Diversity

MEASURE	RESULT
ABS Statistics – Increasing proportion of overseas residents (residents for 2 years or more) who are citizens (Bayside).	For the period July 2016 - June 2017, a total of 1277 Bayside residents became Australian citizens. This figure incorporates 930 residents from the former Rockdale City Council and 347 residents from the former City of Botany Bay Council. For Rockdale this was an increase of 280 from 2015/16.
Community Survey, proportion of residents who are satisfied with 'feeling part of the community' in the former Rockdale City Council is steadily increasing (Bayside/Rockdale).	54% of residents agree or strongly agree to feeling a sense of community, decreased by 2% since 2013.

CODE	ACTION	ANNUAL TARGET	PERFORMANCE OF 6 MONTHS	ANNUAL ACHIEVEMENTS
1.3.1.A.1	Implement 4 year Reconciliation Action Plan.	No milestone scheduled.	A review of existing work and development of a new 4 Year Reconciliation Action Plan for Bayside Council is planned to commence in the first half of 2017.	Reconciliation Action Plan to be considered as a regional plan in Operational Plan 2017/18.
1.4.3.A.1	Implement the Children's and Family Plan.	 Early Years Literacy resource distributed; 10 families participate in the program. 2 specific activities to support grandparents as kinship carers planned and underway. 	Co-delivered a successful Grandparents and Kinship Carers Expo specifically targeting grandparents from a variety of cultural backgrounds.	 Over 200 Grandparents attended the Expo and engaged in a range of health and wellbeing activities. 20 families participated in the Georgie the Dragon Early Literacy program.
1.4.3.B.1	Implement the Ageing Strategy.	15 Senior Program activities delivered to include 'Tackling Abuse', 'Linking Seniors to Information' and Living Active Lives.	To be reconsidered as part of Operational Plan 2017/18.	20 Senior Program activities were organised including a focus on Elder Abuse, Active Ageing and linking seniors to information.
1.4.3.B.2 or 2.A.0.2	Implement the Disability Access and Inclusion Plan, post amalgamation decision.	3 activities delivered.	Work commenced on the establishment of a Disability Access and Inclusion Plan for Bayside Council.	Bayside Council Disability Access and Inclusion Plan was adopted on 12 July 2017 and an internal working party will work on implementation and recommendations.
1.4.3.B.3	Promote International Day of Disability event.	Promote International Day of Disability event.	Successful International Day of Disability event was held, connecting with local communities by showing movies made by and starring people with disabilities in local cafes.	Council engaged with over 100 people with disabilities through the International Day of Disability event and has used the positive feedback received from the participants to plan a similar, more robust event in 2017/18.
2.A.02	Review Disability Inclusion Plan.	-	Work commenced on the establishment of a Disability Access and Inclusion Plan for Bayside Council.	Disability Access and Inclusion Plan endorsed by Council. Plan to be implemented in Operational Plan 2017/18.
2.A.03	Implement Council's Ageing Strategic Plan.	-	Continued to deliver a range of services to Seniors as set out in the draft Ageing Strategic Plan.	Draft Ageing Strategy to be reviewed in Operational Plan 2017/18 including demographic analysis of new LGA area.

CODE	ACTION	ANNUAL TARGET	PERFORMANCE OF 6 MONTHS	ANNUAL ACHIEVEMENTS
2.B.1	Support programs within the community that celebrate our culturally diverse community.	-	Delivered a range of successful community events that celebrate our cultural diversity.	A range of successful community events were delivered in partnership including: • Migrant Information Day. • Aged Care Expo. • Doing It Differently Program Awards event. • Patricia Carlon Mural Family Fun Day. • Arts Festival with over 70 activities.
2.B.2	Organise Citizenship Ceremonies.	-	There was an increase in Citizenship Ceremonies - they continued to be a key event for our new Australian Citizens.	During the last 12 months Bayside Council has held 12 Citizenships ceremonies, including an Australia Day ceremony, welcoming more that 1280 new citizens. At each ceremony approximately 120 candidates are naturalised. (The July ceremony held by the former City of Botany Bay saw 50 invited candidates attend).
2.B.3	Organise and promote Sister City events and activities as directed by Council.		The welcoming ongoing relationship with Yamatsuri Province in Japan is testament to our commitment to the Sister Cities program.	As part of Council's Sister City arrangements with Yamatsuri Fukushima Prefecture, Japan 40 students from Yamatsuri Junior High School visited St Ursula's College Kingsgrove and Marist College Kogarah in April 2017 to participate in an exchange of cultural activities. Sister City Links with the former City of Botany Bay and Rockdale City Councils have been maintained.
2.D.1	Maintain Advisory Committees – Seniors, Access, Historical Trust and Aboriginal and Torres Strait Islander, Youth, Multicultural Committee.	-	Council continued to support and report to Advisory Committees when active.	Council Advisory Committees were suspended during the amalgamation process. The incoming Bayside Council will determine which Advisory Committees it wishes to hold.

Cultural and Community Events that Promote a Sense of Belonging

MEASURE	RESULT
Council and Partner Statistics, levels of volunteering increasing (Bayside).	10.3% of residents volunteered in some capacity (ABS 2011).
Community Survey, proportion of residents who are satisfied with 'feeling part of the community' in the former Rockdale City Council is steadily increasing (Bayside/Rockdale).	54% of residents agree or strongly agree to feeling a sense of community, decreased by 2% since 2013.
Satisfaction with support for multicultural communities is increasing (baseline 2012) (Bayside/Rockdale).	Performance gap: 0.23 Minimal change since 2013, increased by 0.10.
Increasing proportion of Young People who feel they can have a say on important issues (Bayside/Rockdale).	Performance gap: 0.83 Minimal change since 2013, increased by 0.08.
Community satisfaction with support for young people is increasing (baseline 2012) (Bayside/Rockdale).	Performance gap: 0.83 Minimal change since 2013, increased by 0.08.
Council Statistics, increasing levels of participation by young people in community engagement activities (Bayside).	Council's engagement of young people increased, primarily as a result of amalgamation. Approximately 870 young people were engaged directly or indirectly in Council events throughout 2016/17. These included participation at Art events, youth week activities, consultations and community days. In addition, an average of 30 young people per week participated in Council's Youth Drop in Centre program.
Community Survey, perception of range and quality of cultural events and activities increasing (Bayside/Rockdale).	63% of residents agree or strongly agree to the range and quality of cultural events increasing (set as baseline).
Community Survey: Satisfaction with public art increasing (Bayside/Rockdale).	Performance gap: -0.13 (set as baseline).
Community Survey, satisfaction with festivals and major events is increasing (baseline 2012) (Bayside/Rockdale).	Performance gap: -0.15 Moderate change since 2013, increased by 0.23.
Community Survey: Perception of range and quality of cultural events and activities increasing (Bayside/Rockdale).	63% of residents agree or strongly agree to the range and quality of cultural events increasing (set as baseline).

CODE	ACTION	ANNUAL TARGET	PERFORMANCE OF 6 MONTHS	ANNUAL ACHIEVEMENTS
1.3.3.A.2	Co-deliver the St George Arts and Cultural Forum with neighbouring councils.	Participants engage in 3 community capacity building activities.	Partnered with Kogarah and Hurstville Councils (now Georges River Council) to deliver a successful regional St George Arts and Cultural Forum.	Over 30 local artists participated in the GRAB market event, grant application/funding workshop and an arts forum.
1.3.3.B.1	Deliver an inclusive Events Program which adds value to our community and City, activates public spaces and invigorates town centres.	100% of scheduled and responsive events.	Delivered an extensive events program including cultural activities, workshops and Citizenship Ceremonies.	Bayside Council has continued to delivered an extensive events program across the entire Local Government Area including several major events: A Taste of Mascot Food and Wine Fair, Annual Garden Awards, Volunteers Morning Tea, RSL 100th Anniversary Morning Tea, Christmas Tree Lighting, Carols in the Park, Carols by the Sea, New Year's Eve Fireworks, Australia Day activities, Lunar New Year, Anzac Day Dawn Service, Senior's Garden Party. Approximately 112 000 residents participated in the events listed above.
1.3.3.B.2	Funding opportunities for events identified and pursued.	No milestone scheduled.	Council events are supported by traditional sponsors and in accordance with the Sponsorship Policy that is in line with ICAC sponsorship principles.	Council events are supported in accordance with the Sponsorship Policy and in line with ICAC sponsorship principles. Key events which attracted sponsorship in the past 12 months included the Garden Awards and Carols by the Sea.
1.3.3.B.3	Develop and publish Council's events calendar.	Events calendar revised.	Events Calendar is published quarterly and subject to modification.	Council's events calendar was published every three months with 4 calendars produced from July 2016 to June 2017.
2.E.1	Organise and administer an annual community events program.	-	Events Calendar is published quarterly and subject to modification.	Events Calendar is published quarterly. From July 2016 - June 2017 Council held 15 major events engaging with an estimated 250 000 constituents.

Accessible and Affordable Community Facilities

MEASURE	RESULT
Community Survey: Satisfaction with the condition of Council's community facilities including libraries, Town Hall and community halls is increasing (baseline 2012) (Bayside/Rockdale).	Performance gap: 0.39 Moderate change since 2013, increased by 0.22.
Council Statistics, increase in facility use (Bayside/Botany).	Facility usage (in hours): • 84,139 Community facilities (leased / licenced / permitted), increase of 27% from 2014/2015. • 36,319 Sporting facilities increase of 9% from 2014/2015. • Community halls/venues (west side) - 11 510 total hours for 2015/16??? financial year.
Community Survey: Satisfaction with the condition of Council's community facilities including libraries, Town Hall and community halls is increasing (baseline 2012) (Bayside/Rockdale).	Performance gap: 0.39 Moderate change since 2013, increased by 0.22.
Community Survey: Community satisfaction with the provision and maintenance of public toilets increasing (baseline 2012) (Bayside/Rockdale).	Performance gap: 1.47 Minimal change since 2013, increased by 0.08.
Community Survey, proportion of residents who are satisfied with 'feeling part of the community' in the former City of Rockdale is steadily increasing (Bayside/Rockdale).	54% of residents agree or strongly agree to feeling a sense of community, decreased by 2% since 2013.
Increasing satisfaction with support for older people and people with disabilities (baseline 2012) (Bayside).	Performance gap: 0.94 Moderate change since 2013, increased by 0.22.
	Access to primary and secondary health care has remained stable.
	At 30 June 2016, total operational Aged Care Ratio (places per 1,000 people aged 70 years and over) in South East Sydney was 121.3 places comprised of: Residential care: 87.9. The NSW average is 81.1. Home Care services: 31.5. The NSW average is 30.6.
	Transitional/Restorative Care: 1.9. The NSW average is: 1.6. The Ratio of Full Service Equivalent (FSE) General Practitioners is increasing. For the year 2015/16 there were 137.6 GPs per 100 000 residents in NSW. Of these 99.0 were FSE (7.5 hrs per day x 5 day per week). This is an increase of 3.1 and 3.1 respectively since 2014/15.

CODE	ACTION	ANNUAL TARGET	PERFORMANCE OF 6 MONTHS	ANNUAL ACHIEVEMENTS
1.2.1.A.3	Undertake 2016/17 Special Rate Variation playground upgrade	Refer CPP25 & CPP26	Program underway.	Playgrounds designed and constructed include: • Silver Jubilee Reserve, Bardwell Valley; • Slade Road Reserve, Bardwell Park; and, • Commenced construction Seaforth Park playground.
1.4.1.A.1	Review utilisation and promote community facilities to encourage increasing use and align with Council strategies	Utilisation rate higher than the 2015/16 period	Use of community facilities continued to be monitored. Strategies to promote additional use of community facilities being developed.	Inspections of our community facilities are currently underway. We are working with stakeholders to identify the need and the highest and best use for our community facilities.
1.4.1.A.2	Monitor the impact of the revised subsidy and fee waivers on Council facilities	4 quarterly reports completed	Council continues to monitor the impact of subsidies and fee waivers on Council facilities and reports the results annually.	Council has developed a new reporting methodology based on the adopted 2017 Financial Assistance Policy and the first report will be available in December 2017.
1.4.1.B.1	Undertake statutory inspections of Council buildings and facilities from Asset Management Strategy	100% annual scheduled inspections completed	Inspections for compliance include elevators, fire safety, working from heights, electrical, and hydraulic systems.	Inspections for compliance include elevators, fire safety, working from heights, electrical, and hydraulic systems.
1.4.1.B.2	Rehabilitation program and minor modifications in Council buildings including painting, pointing, roofing, and electrical. Refer to CPP38	Program completed	Program scope commenced.	Completed Jack & Jill preschool disabled access ramp. Completed building repairs and minor upgrade of Old St David's Church. Completed stage 1 of structural repairs at Arncliffe Preschool. Waterproofing of stairwells Bayside administration building. Sewer restoration Cahill Park amenities building. Completion of stage 2 air conditioning Rockdale Town Hall and repurposing of system to smaller community centres. Air conditioning replacement Bexley Community Centre. Painting of Kingsgrove Community Centre.

CODE	ACTION	ANNUAL TARGET	PERFORMANCE OF 6 MONTHS	ANNUAL ACHIEVEMENTS
1.4.1.B.3	Complete the Property and Buildings 2016/17 Special Rate Variation Program	Refer to CPP40-CPP45	Buildings on track.	Special Rate variation program progressed.
1.4.1.B.4	Comply with Council's obligations under the Development Agreement to progress the construction of the Arncliffe Youth Centre	Refer CPP33	Council's obligations under the Development Agreement have been complied with.	Council's obligations under the Development Agreement have been complied with.
1.4.2.A.1	Establish partnerships with local education institutions to maximise the use of public facilities by the community, post amalgamation	No milestones scheduled	Council is supporting the Department of Education in the development of their Joint Use Project Initiative.	Council continues to support the Department of Education in the Joint Use Project Initiative which looks at innovative ways to share and develop education facilities.
2.G.1	Review Plans of Management	-	All Plans of Management are being reviewed to determine an optimal Plan of Management Strategy for Bayside Council.	All Plans of Management are being reviewed to determine an optimal Plan of Management Strategy for Bayside Council.
2.G.2	Investigate partnerships and funding opportunities to assist in maintaining, upgrading and developing of new recreational facilities	-	Grant funding opportunities reviewed, including Community Building Partnerships and the Metropolitan Greenspace Program.	 Made grant submissions to Federal and NSW State Governments under safer roads 2018/2019 program. Drafting Grant submissions for cycling and walking under 2018/2019 NSW Active Transport Program to be completed by 13 October 2017.
2.G.3	Investigate opportunities for the sharing of community facilities, such as senior's centres, to meet the needs of the wider community	-	Community facilities profiling commenced to allow opportunities for co-sharing to be explored.	Inspections of our community facilities are currently underway. We are working with stakeholders to identify the need and the highest and best use for our community facilities.
3.B.1	Develop and manage a Community facility booking system	-	Bookings taken by Customer Service Centres and relevant bookings officers.	Bookings undertaken by Customer Service Centre and relevant bookings officers.
3.B.2	Investigate opportunities for community space in new developments	-	Council continues to investigate opportunities for community space in new developments based on community benefit.	Council continues to investigate opportunities for community space in new developments based on community benefit.

CODE	ACTION	ANNUAL TARGET	PERFORMANCE OF 6 MONTHS	ANNUAL ACHIEVEMENTS
3.B.3	Undertake maintenance works on council Buildings	-	Ongoing maintenance undertaken both reactively and proactively as required with all scheduled programmed works completed.	Ongoing maintenance undertaken both reactively and proactively as required with all scheduled programmed works completed.
3.B.4	Undertake building condition audits on Council facilities	-	Works commenced on building revaluation and condition assessment on buildings.	Building revaluations commissioned and commenced.
5.A.4	Promote and market existing facilities	-	Strategy scoped to identify opportunities to promote facilities for community use.	Inspections of our community facilities are currently underway. We are working with stakeholders to identify the need and the highest and best use for our community facilities.



Developing Strong, Healthy and Supportive Communities

MEASURE	RESULT
Community Survey, increasing satisfaction with public health inspections (baseline 2012) (Bayside/Rockdale).	Performance gap: 0.92 Moderate change since 2013, increased by 0.10.
Measures of state of health of the community included in the Community Strategi 100,000 population) <i>Source: Health Statistics NSW.</i>	c Plan to be reported on every two years (set baselines) (results - smoothed rate per
Obesity decreasing (Bayside).	Obesity levels remains stable: There were 470.9 high body mass attributable hospitalisations of Rockdale residents during 2013-2015. In Botany Bay there were 581.4 attributable hospitalisations.
Life expectancy stable or increasing (Bayside).	Life expectancy levels from birth continue to increase. In NSW, life expectancy is 84.6 years for females and 80.4 years for males.
Smoke frequency decreasing (Bayside).	The trend for smoking frequency is decreasing. In 2016, an estimated 14.6% of residents in SES Area Health district (16yrs and over) identified as a smoker. This is a down from 18.3% in 2015.
Risky alcohol consumption decreasing (Bayside).	Risky alcohol consumption is stable. There were 545.8 alcohol attributed hospitalisations for Rockdale residents between 2013 -15. In Botany Bay there were 755.3 attributable hospitalisations.
Prevalence of disease decreasing (Bayside).	Rockdale experienced a slight increase in hospitalisations due to coronary heart disease for the period 2014-16 with 467.6 hospitalisations compared to 455.2 in 2013-15. In Botany there was a slight decrease in attributable hospitalisations falling from 720.8 in 2013-15 to 713.4 in 2014-16.
Fall related injury decreasing (Bayside).	In Rockdale, fall related injuries requiring overnight hospitalisations remained stable with 651.4 hospitalisations between 2014 -2016. In Botany there was an increase in fall related hospitalisations with 766.3 residents requiring hospitalisation in 2014-16. This is an increase of 69.9 since 2012 -14.

CODE	ACTION	ANNUAL TARGET	PERFORMANCE OF 6 MONTHS	ANNUAL ACHIEVEMENTS
1.1.3.A.1	Partner with local and state stakeholders to advocate on behalf of the community and explore local health initiatives.	Four health specific related programs planned and underway.	Council continues to partner with local and state stakeholders, including South Eastern Sydney Local Health District, Medicare Local, Department of Family and Community Services through participation in local area workshops and program development and committees.	 4 health specific related programs: Aged Care Expo in partnership CHSP, over 300 attended. Health related information distributed. Grandparents Expo Specific Health activities including Zumba, Massage and Blood Pressure Checks. Support to 'Sing Your Heart Out Choir', 20 regular attendees. Geogie the Dragon Early Literacy program developed in partnership with St George Child and Family Interagency and FACs.
1.1.3.A.2	Co-deliver connecting communities pilot program in partnership with South Eastern Sydney Local Health District.	A minimum of 10 projects funded via the connecting community grants program.	For Project One Council designed and developed the Doing it Differently ABCD based Community Grants program in partnership with SEAHD. This program is funded by Health, delivered by Council and administered by a project steering committee. Council continues to be represented on the SESLHD Community Partnerships Board and supporting the development of a Youth Mental Health First Aid project to be delivered in 2017.	20 projects were funded via the Doing It Differently ABCD program. 60 people / organisations attended the ABCD training.
1.3.2.A.1	Support partners in the recruitment, training and support of volunteers.	2 volunteer planning forums held.	Revised Volunteer Strategy drafted for adoption in 2017.	 Volunteer Strategy drafted for adoption in 2017. 10 Volunteers recruited for the Arts Festival and Seniors Program.
1.3.2.A.2	Develop a Volunteer Strategy.	Volunteer Strategy drafted.	Revised Volunteer Strategy drafted for adoption in 2017.	 Volunteer Strategy drafted for adoption in 2017. 10 Volunteers recruited for the Arts Festival and Seniors Program.

CODE	ACTION	ANNUAL TARGET	PERFORMANCE OF 6 MONTHS	ANNUAL ACHIEVEMENTS
1.3.2.B.1	Develop and implement a community capacity building program with the Community Development Advisory & Safety Committee and other partners including neighbouring councils.	Community Plan drafted and exhibited.	Community Planning Workshop deferred until 2017.	Community Planning Workshop scheduled for November as part of Bayside 2030 Engagement.
1.3.2.C.1	Develop and implement a community capacity building program with the Youth Council and other partners.	Youth week event conducted.	Youth Council held three community capacity building events, working with Kogarah Council (now Georges River Council) and local service providers.	Youth Council put on hold following amalgamation.
2.A.01	Collaborate with government agencies and local service providers to identify gaps in service deliveries.	-	Continues to participate in and contribute to bi-monthly interagency meetings to represent and advocate on behalf of the community.	Council supports local and regional interagencies including domestic violence and multi-cultural communities.
2.A.04	Manage and deliver centre-based programs for Aged and disabilities.	-	Council provides 2 different types of centre-based programs to eligible community members on Tuesday (open group) and Wednesday (men's group) at Eastlakes Seniors Centre. Half yearly surveys conducted with service users reflect 100% satisfaction rate. There are currently 25 active volunteers.	Council continued to manage and deliver 2 centre-based programs. This included two Men's group activities on Tuesday's and Wednesdays and a Centre Based Meals Program designed for older people and people with a disability.
2.A.05	Assist local groups in the promotion of their services and activities.	-	Council partnered with local organisations to deliver community services and events, and promotes activities through library notice boards and external communications.	Council partnered with Advanced Diversity Services (ADS) to deliver a successful Migrant Information Day and supports SGS news as way of disseminative information.

CODE	ACTION	ANNUAL TARGET	PERFORMANCE OF 6 MONTHS	ANNUAL ACHIEVEMENTS
2.A.06	Coordinate and maintain a community grants/donations program.		Community Grants & Financial Assistance Policy adopted in December 2016.	 Bayside Council administers an Annual Community Grants program of \$100,000, under the Bayside Council Financial Assistance Policy. Council awarded \$60,000 under round one of the Community Grants program. Round two will be held in late 2017. The same policy can provide financial assistance to organisations who are delivering programs or services which benefit the local community and can demonstrate financial hardship.
2.A.07	Manage and operate two Long Day Care Centres.		The Long Day Care services has undergone 2 safety compliance audits at the service level with all identified maintenance and compliance issues addressed. Occupancy / utilisation rate was 90 - 95% with vacancies existing as a result of children leaving to go to school or children moving across the rooms in a different age group within the service.	Council has continued to manage and operate 2 Long Day Care services at Mascot and Hillsdale meeting all regulatory and Legislative requirements. All services occupancy rate remains at 90%. Mascot Child Care Centre extended care to include the 8 weeks to 2 years old age group in February 2017 in addition to 2-5 years.
2.A.08	Manage and operate Family Day Care.		Family Day Care services have undergone 2 safety compliance audits at the service level with all identified maintenance and compliance issues addressed. Family Day Care Educators continue to be monitored and supported. Annual re-registering of Family Day Care Educators will be conducted in June 2017.	Family Day Care Service successfully completed its annual re-registration in June 2017 and Educators have undergone rigorous compliance checks in health, safety of premises, and curriculum requirements. Services comply with the Service policies and procedures.

CODE	ACTION	ANNUAL TARGET	PERFORMANCE OF 6 MONTHS	ANNUAL ACHIEVEMENTS
2.A.09	Manage and operate School Aged Care (Before and After School Care/Vacation care).	-	School Aged Care Services have undergone 2 safety compliance audits at the service level with all identified maintenance and compliance issues addressed meeting all requirements. Occupancy / utilisation rate was 95% with vacancies existing as a result of children enrolments in the school and families care requirements and needs. Vacation care program operated in July and Sept / Oct holiday periods with an overall utilisation rate of 95% with planned external excursions operating at capacity.	Vacation Care program operated in January and April school holidays period. The overall utilisation rate of the school aged program and the vacation care is 95% with planned external excursions operating at capacity. Pagewood School Aged Care achieved an exceeding rating in staffing, relationships with Children and Management. The service is currently meeting all regulatory and legislative requirements.
2.A.10	Manage and operate two Youth Centres and Programs.	-	Youth Holiday program operated in the July and Sept / Oct holiday periods with program operating at full capacity. Three youth drop in programs currently operated with a number of health and fitness, cooking, HSC support and homework help, resume writing and interview skills programs.	Council managed two youth drop in programs and delivered on three nights a week during the school terms (including mixed aged and gender group on Tuesdays and Thursdays and a girl's only group on Friday nights). Youth Holiday program operated in the September/October school holiday period with all external excursions reaching capacity.
2.A.11	Manage and operate Meals on Wheels program.	-	25 active volunteers delivered Meals on Wheels to local residents. Service is meeting Food Safety standards and is compliant with all requirements.	Council delivered approximately 420 meals weekly to the Bayside East community. The Service undertook an external audit by the Department of Primary Industries - Food Authority in May 2017 achieving an Audit Level A and a high score of 4 meeting all regulatory requirements relating to Food Safety Standards.

CODE	ACTION	ANNUAL TARGET	PERFORMANCE OF 6 MONTHS	ANNUAL ACHIEVEMENTS
2.D.2	Develop and implement a Volunteer Program.	-	Volunteer program is on hold pending the development of a Volunteer Strategy.	Volunteer Strategy in draft. To be reviewed in Operational Plan 2017/18.
2.D.3	Implement the Community Recognition Strategy.	-	A number of successful community recognition events were held and positively promoted through the media.	Examples of successful community recognition events include: • Doing It Differently program; and • Patricia Carlton Reserve event.
2.H.8	Deliver training/programs and build capacity to community based agencies and voluntary groups.	-	Training programs developed and will be implemented across Bayside Council.	Asset Based Community Development (ABCD) training delivered to 60 people / organisations.
3.B.7	Manage and support three Senior Centres.	-	Mascot and Pagewood Senior Centres were supported to deliver programs and activities to meet their member's needs.	Council continued to support Mascot and Pagewood Senior Centres to deliver programs and activities to meet their member's needs and interest.



Fostering a Safe Environment

MEASURE	RESULT
Reported crime in the former Rockdale City Council is falling (NSW Bureau of Crime Statistics and Research) (Bayside)	For the period April 2016 - March 2017 the number of reported incidents of crime remained stable for Rockdale LGA. There were 9569 reported offences in Rockdale for all incidents.
Recorded offences for crimes against the person and crimes against property decreasing (NSW Bureau of Crime Statistics and Research) (Bayside)	 As at March 2016: Incidents of theft have decreased by 16.8% per year in Rockdale since 2015 with 2211 incidents recorded. In Botany the rate remained stable with 1619 incidents recorded. For incidents of Indecent assault the rate of incidents has remained stable for Rockdale and Botany. Incidents of Malicious damage to property remained stable with 345 incidents recorded in Botany and 624 incidents in Rockdale.
The proportion of people who feel safe in our community is steadily increasing (Community Survey) (Bayside)	 In 2015: 96% of residents feel safe at home during the day, minimal change increased by 1% since 2013. 95% feel safe walking alone during the day, no change since 2013. 90% feel safe at home alone at night, moderate change increased by 5% since 2013. 51% feel safe walking home alone at night, moderate change increased by 8% since 2013.
Family violence decreasing – Recorded incidents of domestic violence per 100,000 population decreasing (Bayside)	As at March 2017, reported Domestic Violence incidents for Rockdale and Botany numbered 394 and 141 incidents respectively. This indicates a slight increase in incidents in both areas since 2016. Reported breaches of AVO have increased by 35% in Rockdale and 46% in Botany in the past year.

••

MEASURE	RESULT
Community Survey, community satisfaction with community safety services is	Performance gap: 0.93
increasing (baseline 2012) (Bayside/Rockdale)	Minimal change since 2013, decreased by 0.05.
Council Statistics, six monthly measures will include amount of graffiti reported by	
the community and speed of removal (Bayside/Rockdale)	Rockdale LGA compared to 3059 from the previous financial year.
	• 98% of graffiti was removed within Council Standard Service Agreement of 3 days.
	• The volume of graffiti decreased from 6588 m2 to 5799m2. There are no graffiti removal statistics for Botany LGA for this period.
Road safety statistics are improving in the former Rockdale City Council (Bayside)	Preliminary data from RMS for Bayside shows that for 2016 a total of 724
	accidents were reported in Bayside LGA. Of these:
	• 4 fatalities.
	• 592 resulted in injury.
	• 239 vehicles required towing .
Community Survey, community satisfaction with traffic management increasing	Performance gap: 1.45
(baseline 2012) (Bayside/Rockdale)	Moderate change since 2013, increased by 0.21.
Community Survey, community satisfaction with animal control is increasing	Performance gap: -0.01
(baseline 2012) (Bayside/Rockdale)	Minimal change since 2013, decreased by .0.09.

CODE	ACTION	ANNUAL TARGET	PERFORMANCE OF 6 MONTHS	ANNUAL ACHIEVEMENTS
1.1.1.A.1	Conduct minimum of 2 Food Handling Workshops with food businesses across our Local Government Area.	2 handling food workshops delivered.	Annual Workshop preparations underway.	The Environmental Health Officers in Bayside West completed 2 food handling workshops on 9 May 2017.
1.1.1.A.2	Council to carry out 100% of its health inspections program annually comprising of 400 inspections.	400 inspections completed.	A total of 312 food shop inspections have taken place during the reporting period with the remainder to be completed by the end of the reporting period.	A total of 377 food shop inspections for Bayside West have taken place during the reporting period. The remainder shops are of low risk.
1.2.1.A.1	Carry out safety inspections on playground equipment every 3 months covering 79 sites to ensure compliance and safety.	4 inspections completed at each site.	All Council playground equipment was inspected in accordance with proactive maintenance schedules.	Playground equipment was inspected in accordance with proactive maintenance schedules.
1.2.1.A.2	Implement Playground & Park Rehabilitation Program.	CPP23 & CPP24.	Program underway.	 Replaced playground equipment component Walker Street, Turrella. Mulch top up and seating replacements. Replacement of rubber soft fall at King Street, Rockdale and Taylor Street, Carlton. Seating and edging treatments - Shaw Street Reserve, Bexley North.
1.2.1.B.1	Implement Community Safety Plan, with a focus on external partnerships, addressing perceptions of safety and streamlining community reporting systems.	4 community safety activities focusing on seniors, family violence, water safety and young planned and underway.	Continued to deliver Community Safety Initiatives, including partnering with Roads & Maritime Services and NSW Police to deliver water safety activities. Community Safety Plan to be reviewed in 2017.	 In partnership with Advance Diversity Services Council organised a Water Safety and Fly Fishing event with the Chinese Community. In partnership with St George Family & Domestic Violence Interagency Council supported 16 Days of Activism, White Ribbon Day and a Memorial event for victims of Domestic Violence. As part of our Seniors Program, an Elder Abuse Workshop was organised with 40 people in attendance.

CODE	ACTION	ANNUAL TARGET	PERFORMANCE OF 6 MONTHS	ANNUAL ACHIEVEMENTS
1.2.1.C.1	Implement the Road Safety Program 2016/17 with annual matching funding from Roads and Maritime Services.	 6 programs delivered: Bike Week Event 'On Ya Bike'. Motorcycle Safety Event 'Breakfast Torque'. 2 Free Child restraint Check Days. Free Workshop Helping Learner Drivers Become Safer Drivers. 'Don't Rush' Speed Campaign. Pedestrian Safety Campaign 'Walking Safely in Rockdale'. 	Delivered ongoing education programs for road safety.	Delivered ongoing education programs for road safety.
1.2.1.D.1	Enforce School Parking Patrol Program (276 parking spaces).	100% 6 month Program completed.	The KPI requires 276 annual patrols of school zones to be completed. For the first 6 months of the year a total of 217 school zone patrols were performed resulting in 304 penalty notices issued for illegally parked vehicles.	A total of 432 school patrols were completed in this 6 month period resulting in 128 penalty notices being issued across the LGA.
1.2.1.D.2	Regulate the use of the Footway Trading Policy.	100% of enquiries responded to within service agreement.	Regular foot patrols monitor Footway Trading and penalty notices issued where necessary.	Regular foot patrols monitor Footway Trading and penalty notices issued where necessary.
1.2.1.D.3	Implement Summer Ranger Program in Cook Park (increased regulatory presence on weekends and parking patrols).	Program continued and completed.	The Summer Ranger Program was run again over the 2016 Christmas period with Inspectors involved in educating park users in the responsible disposal of litter as well as beachfront parking. The interaction with the general public has resulted in positive community feedback.	The Summer Ranger Program was run again over the 2016 Christmas period and 2017 New Year period with the Inspectors involved in educating park users in the responsible disposal of litter as well as beachfront parking. The interaction with the general public has resulted in positive community feedback.

CODE	ACTION	ANNUAL TARGET	PERFORMANCE OF 6 MONTHS	ANNUAL ACHIEVEMENTS
1.2.1.D.4	Enforce the Companion Animal Act.	100% reported incidents investigated within service agreement period.	Council's Inspectors performed regular beachfront and park patrols in relation to off leash and prohibited place complaints from the community. Tasked patrols by Council's contracted Animal Management Officer saw an increase in the compliance by dog owners/persons in charge meeting their responsibilities in parks.	Council's Inspectors performed regular beachfront and park patrols in relation to off leash and prohibited place complaints from the community. There was an increase in the compliance by dog owners/persons in charge meeting their responsibilities in the parks.
1.4.2.B.2	Undertake lighting upgrades - Cahill Park and Cook Park (Lena to Sanoni).	Refer to CPP22.	Tenders invited for works at Cahill Park. Works delayed at Cook Park due to approvals and latent conditions.	Work commenced on Cahill Park playground stage 1. Cook Park (Lena to Sanoni) Design documentation completed ready for construction - approvals from state authorities underway.
2.F.01	Seek 'active transport funding to implement the Pedestrian Access and Mobility Plan for safe and continuous paths of travel.	-	Grant opportunities identified and applications to be prepared.	Grant applications submitted for 2018/19 Roads and Maritime Service Grants.
2.F.02	Maintain street lighting and lighting in public spaces.	-	Council continued to maintain street lighting and lighting in public spaces.	Council continued to maintain street lighting and lighting in public spaces.
2.F.O3	Maintain a strong commitment to WHS and risk management in carrying out works in the community.	-	A Work Health & Safety Management System is being developed. First phase comprises development of policies and procedures, and the harmonisation of safe work standard operating procedures.	A Work Health and Safety Management System is being developed. First phase comprises development of policies and procedures and harmonises safe work standard operating procedures.
2.F.04	Undertake swimming pool inspections.	-	Council continues to undertake inspections as part of the Pool Inspection Program.	Council conducted 162 pool inspections and will continue to enforce pool inspection program.

CODE	ACTION	ANNUAL TARGET	PERFORMANCE OF 6 MONTHS	ANNUAL ACHIEVEMENTS
2.F.05	Deliver Road Safety Program in conjunction with Roads & Maritime Services.	-	Roads & Maritime Service delivered State wide road safety initiatives. Locally, the child restraint checking days continue to be popular.	Roads & Maritime Service delivered State wide road safety initiatives. Locally, the child restraint checking days continue to be popular.
2.F.06	Provide Learn to Swim classes.	-	Swimming classes were offered from September - December 2016 with the opening season of the swimming pool. Enrolment has slightly increased in the October - December swimming classes offered at Botany Aquatic pools.	Botany Aquatic Centre continued to provide swimming classes offered to babies, toddlers, pre-schoolers, School Aged children and adult classes from January - March 2017. Enrolments to the swim program has been steady with all the swimming classes offered.
2.F.07	Develop and maintain key partnerships to reduce crime and improve community safety.	-	Council participated in the NSW Police Community Committee, and implemented Alcohol Free Zones in response to police requests.	Grant funding secured for CCTV cameras for Wolli Creek to improve community safety.
2.F.08	Enforce Companion Animals Act.	-	Patrols are performed by the Rangers to ensure dog owners are meeting their responsibilities.	Patrols are performed by the Rangers to ensure dog owners are meeting their responsibilities.
2.F.09	Manage off-leash dog areas.	-	5% of the Rangers resource time is spent monitoring the off leash areas to ensure owners are using these areas responsibly and safely for the benefit of all the community.	5% of the Rangers resource time is spent monitoring the off leash areas to ensure owners are using these areas responsibly and safely for the benefit of all the community.
2.F.10	Undertake initiatives promoting responsible pet ownership.	-	Carried out micro chipping day in conjunction with Sydney Cats and Dogs Home.	The Inspectors continued to promote responsible pet ownership when performing foot patrols throughout the local government area.
2.F.11	Work with Randwick Botany SES and other Local emergency management.	-	Ongoing support to agencies provided as required when requested	Ongoing support to agencies provided as required when requested

CODE	ACTION	ANNUAL TARGET	PERFORMANCE OF 6 MONTHS	ANNUAL ACHIEVEMENTS
2.F.12	Undertake independent audits of playground facilities in parks and reserves.	-	Independent audits of playground facilities in parks and reserves have been conducted in line with scheduled maintenance services.	Independent audits of playground facilities in parks and reserves have been conducted in line with scheduled maintenance services.
2.F.13	Undertake Safety Audit at Botany Aquatic Centre.	-	Safety audit was undertaken at Botany Aquatic Centre.	Recommendations implemented.
2.F.14	Conduct inspections of food outlets.	-	Performed 68 inspections and food outlets.	Performed 225 inspections of food outlets.
2.F.15	Administer the Scores on Doors Program.	-	No certificates issued in the 6 month period.	No certificates issued in the 6 month period.
2.F.16	Finalise and Qualitative Risk Assessment of Botany Industrial areas.	-	Assessment completed and risk control measures identified for implementation.	Assessment completed and risk control measures identified for implementation.
2.F.17	Carry out inspections of other public health premises.	-	Council continued to inspect other health premises including skin penetration premises, hairdressers and cooling towers and public swimming pools.	Council continued to inspect other health premises including skin penetration premises, hairdressers and cooling towers and public swimming pools.
2.F.19	Maintain a register of annual fire safety certificates.	-	Council received 310 fire safety certificates during this period.	Council received 1835 fire safety certificates this year.
2.F.20	Ensure compliance with health and safety requirements for places of shared accommodation.	-	No inspections of boarding houses were performed in the reporting 6 month period. The 8 boarding houses are planned to be inspected during January and July 2017	8 boarding houses in Bayside West were completed in this 6 month period
2.G.4	Provide children's immunisation clinics.	-	33 children were immunised during the 6 month period.	Clinics are only run in Bayside East.

Encouraging Active Recreation and Leisure

MEASURE	RESULT
Community Survey, satisfaction with condition and maintenance of sporting fields and gardens is increasing (baseline 2012) (Bayside/Rockdale)	Maintenance sporting fields Performance gap: 0.69 Minimal change since 2013, increased by 0.02.
NSW Benchmark Park User Satisfaction Survey, visitor satisfaction with park asset maintenance, park usage, and users requirements (Bayside/Rockdale)	2014 satisfaction mean score: 7.0 Minimal change since 2013, decreased by 0.10.
Community Survey, satisfaction with opportunities to participate in sporting and recreation activities is increasing (Bayside/Rockdale)	Sporting and Recreation 70% of residents are satisfied with opportunities to participate in sporting and recreation activities (set as baseline).
Cycling Participation and Riders Perception Survey, Rockdale residents, workers and visitors are increasingly cycling to work and leisure activities (Bayside)	Survey carried out by the Australian Bicycle Council every 2 years shows that there has been a small but statistically significant decrease in the level of cycle participation since 2011. In 2015, 17.4% of adults indicated they had ridden a bicycle the previous week. Of those 85.5% rode for recreation while 30.2% rode for transport purposes.
Community Survey, satisfaction with foreshore and beachfront cleaning is increasing (baseline 2012) (Bayside/Rockdale)	Foreshore and Beach Performance gap: 0.51 Minimal change since 2013, increased by 0.13
Community Survey, increasing satisfaction with provision and maintenance of playgrounds (baseline 2012) (Bayside/Rockdale)	Performance gap: 0.60 Moderate change since 2013, increased by 0.20.

CODE	ACTION	ANNUAL TARGET	PERFORMANCE OF 6 MONTHS	ANNUAL ACHIEVEMENTS
1.1.4.A.1	Develop policy and plans to identify, promote and support active recreation, leisure and sporting activities and initiatives delivered in our City.	100% of Active Living Plan Year 1 action plans.	Commenced a review of recreation policies to harmonise procedures and operating standards with the aim of improving the access and effectiveness of recreation services and facilities available to all members of the community.	Review of Policies and procedures have been undertaken with the aim to harmonise sports and recreations policies across Bayside Council through a consultation process aimed at taking place in 2017/2018.
1.1.4.A.2	Monitor existing active and passive park usage via a Park Users Survey, post amalgamation decision.	No milestone scheduled.	Recruitment commenced for an Open Space & Recreation Planner, to consolidate policies, procedures and the development of an overarching Open Space & Recreation Strategy.	Recruitment continuing for an Open Space & Recreation Planner, to consolidate policies, procedures and the development of an overarching Open Space & Recreation Strategy.
1.1.4.A.3	Explore the development of standardised policies and procedures with Georges River Council, state and regional peak bodies regarding recreational and sporting opportunities.	No milestone scheduled.	Recruitment commenced for an Open Space & Recreation Planner, to consolidate policies, procedures and the development of an overarching Open Space & Recreation Strategy.	Recruitment continuing for an Open Space & Recreation Planner, to consolidate policies, procedures and the development of an overarching Open Space & Recreation Strategy.
1.1.4.A.4	Improve participation of underrepresented groups in a range of active recreation, leisure and sporting opportunities.	Active Living Plan implemented.	Worked with clubs and associations through the Sport and Recreation Working Party to encourage development and support for teams of diverse abilities and ethnicities.	Worked with clubs and associations through the Sport and Recreation Working Party to encourage development and support for teams of diverse abilities and ethnicities.
1.1.4.A.6	Implement the Parks Improvement Program for active recreation.	Refer to CPP18, CPP19 & CPP21.	Sporting fields top dressing completed.	Sport fields top dressing completed.
1.1.4.A.7	Commence construction of the Rockdale Aquatic Centre.	Refer to CPP34 & CPP35.	Construction well underway with opening scheduled for 25 January and opening to the public 26 January 2017.	Construction completed and facility opened to the public on 26 January 2017.

CODE	ACTION	ANNUAL TARGET	PERFORMANCE OF 6 MONTHS	ANNUAL ACHIEVEMENTS
1.4.2.B.1	Carry out scheduled works of Council's parks and reserves to ensure they are fit for purpose to meet the community's needs.	100% annual schedule completed.	Parks mowing and landscaping maintenance schedules have been completed for the period to standard, and in timely manner for the community. Sports grounds under Council permit have had the following renovations performed: turf milling and replacement, aeration, top dressing and fertilising, broadleaf weed spraying, watering.	Parks mowing and landscaping maintenance schedules have been completed for the period to standard, and in a timely manner for the community. Numerous minor planting projects have been conducted throughout selected parks, reserves and streetscapes.
1.4.2.B.3	Review and consolidate Playground and Sports Field Infrastructure Strategies.	Revised Playground and Sport Field Infrastructure Strategies complete.	Playground and Sport Field strategy under review as part of Council's Open Space and Recreation Strategy.	Strategy review and consolidation scope to be expanded to include the whole local government area.
1.4.2.B.4	Install full sized synthetic fields at Bicentennial Park (South), including finalisation of funding strategy and management models.	Refer to CPP20.	Testing had to be finalised prior to the design and tender documents being completed. Testing has been completed and documentation is being finalised.	Design and tender documentation finalised and construction company appointed.
3.B.5	Maintain and manage the Botany Golf Course.		Golf shop continued to provide service to both the Botany Gold Club members and general community users.	Council continued to manage the pro-shop and the Golf Course supporting Botany Golf Club members and the general community user's recreational interest.
3.B.6	Review deeds of Agreement/ licenses for Community and sporting facilities.		Licence agreements compiled. Review of agreements to occur Quarter 2 to Quarter 4.	Review of agreements is due to commence.
3.C.1	Manage the seasonal and other use of sporting fields/facilities.		Seasonal use of fields continued to be managed by way of contract / permit.	Seasonal use of fields continued to be managed by way of contract/permit.
3.C.2	Undertake annual Sportsground renovations.		Eastern sportsgrounds annual renovations undertaken: aeration, fertilising, top dressing and over sowing. Broadleaf weed spraying conducted.	Bayside Council Sports grounds have had the following renovations performed: turf milling and replacement, aeration, top dressing and fertilising, broadleaf weed spraying and watering.

Valuing Lifelong Learning Opportunities

MEASURE	RESULT
Community Survey, increased participation in lifelong learning programs and activities (Bayside).	In 2016/17 the Apparent Retention Rate for students in Rockdale LGA from Year 7 - 12 was 92.0%, an increase of 3.3% from the previous year. The rates for the former Botany Bay LGA are suppressed as there were not enough senior secondary students. The Apparent Retention Rate for Bayside LGA for the same period is 90.3% - an increase of 2.2%. (DoE statistics - September 2017).
Community engagement through Library Communications Strategy, increasing community support for the development of the new building and facilities (Bayside).	 3 Central Library Advisory Committee meetings held. 4 articles in Leader Newsletter. 4 articles in Council Newsletter. 14 Social Media posts in relation to new Library.
Community Survey, increasing satisfaction with provision of libraries (baseline 2012) (Bayside/Rockdale).	Performance gap: 0.24. Moderate change since 2013, increased by 0.26.
Council evaluation of the effectiveness of new partnership initiatives in ensuring access to lifelong learning to increasing numbers of people from CALD communities (Bayside).	 8 new CALD programs in partnership with community & government organisations were held with 400 participants in total, an increase of 320. Lifelong learning programs, in which the CALD community participated including 8 Tech Savvy Seniors Classes with 40 participants, were also held.
Community Survey, residents' level of satisfaction with education services increasing (Bayside/Rockdale).	Not evaluated.
Community survey and ABS statistics. Internet access increasing proportion of adult population measured by: • People with internet access at home. • People with broadband internet access at home (Bayside).	In 2016, 82.3% of Rockdale residents and 82% of Botany residents had access to internet at home in comparison to the national average of 83.2%.

CODE	ACTION	ANNUAL TARGET	PERFORMANCE OF 6 MONTHS	ANNUAL ACHIEVEMENTS
2.5.3.A.1	Work with National Broadband Network Co. to identify opportunities based on the timetable confirmed in the revised statement for expectations.	Council briefed on roll out details.	Monitored NBN Co progress in Bayside local government area.	The NBN Authority has been installing the NBN Network across Bayside Council over the past 12 months and notifies Council of their works on a regular basis. To date they have installed their network mainly around the Wolli Creek and Mascot Areas and will eventually cover the whole Bayside Council Area over the next 12 - 24 months.
2.5.3.A.2	Implement initiatives to enhance access to information through wireless technologies.	All libraries have managed public WIFI. Business mobility implemented.	Implemented wireless access points across Council Sites including libraries.	Wireless access points are now rolled out to all Libraries with the exceptions of Mascot and East Gardens. These are currently being addressed - Eastgardens is still under construction.
3.1.1.A.1	Deliver ongoing programs and events across all libraries to enhance life-long learning opportunities for the range of demographic groups within the community.	 25 programs delivered including: Story time. Summer Reading Club. Author talks. School holiday activities. Chinese book groups. Library Week. Mandarin classes. 	Programs delivered as planned.	25 Programs delivered as planned.
3.1.1.A.2	Implement new technology programs including tablet training and emerging technologies.	At least 1 new program a quarter.	Programs delivered as planned.	Programs planned with partnership with local High Schools to deliver inter-generational training.
3.1.1.A.3	Develop a Digital Technology Strategy.	Completed.	Draft Strategy developed.	Superseded due to merger, in plan for 2017/18.
3.1.1.A.4	Hold Pop up Libraries in target areas such as Wolli Creek.	4 per year.	Two pop up libraries held.	4 Pop up Libraries held 2017/18.
3.1.1.A.5	Purchase books and media for libraries.	Refer to CPP02.	Purchased books and media.	Purchased books and media as Library Collection Policy and within budget.
3.1.1.A.6	Sans Souci Library – installation of operable wall.	Refer to CPP39.	Contract let, shop drawings finalised, door to be installed in February.	Works completed.

CODE	ACTION	ANNUAL TARGET	PERFORMANCE OF 6 MONTHS	ANNUAL ACHIEVEMENTS
3.1.1.B.2	Implement Library Service Model.	Branch libraries Consolidation Plan completed.	Library Service Model developed for former Rockdale City Council recommendations being reviewed to incorporate all new libraries in Bayside Council.	Library Service Model to be implemented in 2017/18.
3.1.1.B.3	Complete the construction of the Rockdale City Library.	Refer to CPP36.	Construction is complete and the Library was opened to the public on 30 July 2016.	Construction is complete and the Library was opened to the public on 30 July 2016.
3.1.1.C.2	Develop a Friends of the Library Group.	FOTL Group meets once a month.	Requirements for a Friends of the Library Group will be reviewed for the new Bayside Council.	Superseded due to merger.
3.1.1.D.2	Facilitate bridging programs for students between schools, BEC, TAFE and business.	Programs delivered and evaluated.	Stakeholders identified and programs scoped.	In partnership with Advance Diversity Services and NAVITAS, an employment forum was organised. Over 100 local students attended and participated in resume preparation and employability workshops.
2.h.1	Provide library services via two library locations; Eastgardens and Mascot.	-	Libraries open at two locations, statistics recorded.	Libraries open at two locations, statistics recorded. Eastgardens Library closed to the public from Monday 22 May for refurbishment. Mascot Library opened with extended hours from 10am-6pm Monday - Friday and Saturday 10am - 1pm from Monday 22 May.
2.h.2	Provide a Home Library Service for housebound residents and their carers.	-	Service delivered as planned, statistics recorded below.	Service delivered as planned, statistics recorded.
2.h.3	Develop and maintain partnerships and shared services with others - Swift Consortium; SSROC Library Manager's Group, State Library of NSW.	-	Library staff participate in regular meetings and training forums for the purpose of ongoing professional development, up skilling and networking inside and outside the organisation.	Library staff participate in regular meetings and training forums for the purpose of ongoing professional development, up skilling and networking inside and outside the organisation.

>

CODE	ACTION	ANNUAL TARGET	PERFORMANCE OF 6 MONTHS	ANNUAL ACHIEVEMENTS
2.h.4	Provide and develop a range of on- line library resources.	-	Achievements: IT upgrade improved access to both public computers and Wi-Fi in the libraries. Online Public Access Catalogue visits - 15,392. Combined online usage of e-resources including databases, e-books, e-magazines, e-audio and e-films - 57,086 hits.	Service delivered as planned. Primary focus has been to maintain existing on-line resources and harmonise products on offer across the Bayside LGA.
2.h.5	Provide and develop a range of collections to meet the educational, recreational and informational needs of the community.	-	Libraries provided a range of collections for the community in a full range of formats and also a number of permanent community language collections.	Libraries provided a range of collections for the community in a full range of formats and also a number of permanent community language collections.
2.h.6	Provide and develop a range of technology opportunities to support community needs.	-	The number of hours used on public computers increased to 6,073 hrs.	Service delivered as planned, statistics recorded.
2.h.7	Implement program and activities supporting lifelong learning.	-	Libraries provide a range of programs including book clubs, author talks, and sessions for children and young people.	Libraries provide a range of programs including book clubs, author talks, and sessions for children and young people.

"Liveable, Accessible and Vibrant Neighbourhoods"

Snapshot on Performance:

Bayside Council advocates and plans for a liveable and vibrant community where the past and future coexist, and residents are able to access quality housing, affordable transport and exciting opportunities for employment, recreation and education.

Some of Bayside Councils achievements during the period July 2016 to June 2017 were:

- ➤ The implementation of the Nature Strip Rebate which resulted in financial reimbursement to 998 residents for maintaining their nature strips to a high standard:
- ▶ Finalising upgrades to the streetscapes of Botany and Mascot commercial centres and continuing to maintain and upgrade Town Centres and public domains in partnership with the community, local businesses and the State Government:
- Installation of an additional eight solar powered CCTV surveillance cameras at illegal dumping hotspots across Bayside LGA and 750 additional garbage bins to reduce the incidence of waste in our public spaces;

- Ongoing community education on recycling and waste removal strategies through the distribution of Council's Waste & Cleansing Guide, Recycling Calendars, Clean-up Fridge Magnets, Fridge Buyback Flyers and Problematic Waste Drop Off Flyers to all Bayside residents;
- ▶ Implementation of a range of alternative transport strategies across Bayside that improve opportunities for safe, accessible and effective pedestrian and cyclist travel. These include cycleway diversions, improved pedestrian lighting, footpath upgrades and the installation of pram ramps at street thoroughfares;
- Working with the Sydney City Council to develop a cycleway linking the Green Square Area with the JJ Cahill High School in Coward Street Mascot. Funding has been allocated for this project;
- Construction of traffic calming mechanisms in cooperation with the NSW Safer Roads 2016/2017 Program and Active Transport for Walking as a means of keeping our roads safer
- Harmonising the Development Application (DA) process from both former Councils and identifying methods to improve processing times;

- ▶ Partnering with TAFE to develop a series of Small Business seminars aimed at providing information and skills to local community members interested in establishing small businesses:
- ▶ Advocating in collaboration with SSROC for a strong NSW Government policy position on affordable housing methods to ensure that low income earners have equitable access to quality housing;
- ▶ Implementing a broad range of strategies to preserve our history and heritage by identifying and mapping of heritage items and areas and managing George Hanna Museum. Council also successfully submitted an application for funding to preserve and restore Wilsons Cottage.

The Operational Plan for Bayside Council incorporates a number of the Operational Plan actions for the former City of Botany Bay and Rockdale City Councils.

For ease of identification a colour code text for results on measures has been utilised:

Rockdale: **ORANGE** Botany: **BLUE** Bayside: **GREEN**

A Place to be Proud of

MEASURE	RESULT
Council Statistics, increase in waste recover / recycling (Bayside)	The recycling rate for the combined Bayside Council in 2015/16 was 48%. In 2016/17 Bayside's recycling rate increased to 49%.
Community Survey, increasing community satisfaction with general waste and garbage collection, and with recycling (baseline 2012) (Bayside/Rockdale)	Performance gap: 0.47 Minimal change since 2013, increased by 0.13.
Community Survey, satisfaction with the cleanliness of City streets (baseline 2012 (Bayside/Rockdale)	Performance gap: 0.60 Minimal change since 2013, increased by 0.11.
Council Statistics, reduction in illegal dumping that is cleared up at Council's cost (baseline set in 2012/13) (Bayside)	Bayside Council collected and disposed 777.7 tonnes of illegally dumped material (\$167,368) in 2015/16 and 765.6 tonnes (\$171,243) in 2016/17. This is a 1.5% decrease in tonnages.
Community Survey, increasing community satisfaction with litter control and rubbish dumping (baseline 2012) (Bayside/Rockdale)	Performance gap: 0.83 Minimal change since 2013, increased by 0.02.
Community Survey, satisfaction with condition and maintenance of Council's trees is increasing (Bayside/Rockdale)	Performance gap: 0.93 (set as baseline).
Council Statistics, reduced the number of Customer Requests for Council tree maintenance services (Bayside/Botany)	Council received 1,827 request for tree maintenance services within the 2015/16 period. This reflected a substantial decrease of 11% on the 2014-15 financial year.
Assessment measures to be developed (Bayside)	Assessment Committee to be convened.

CODE	ACTION	ANNUAL TARGET	PERFORMANCE OF 6 MONTHS	ANNUAL ACHIEVEMENTS
1.1.2.D.1	Efficiently deliver Council's tree maintenance service.	100% CRMS investigated within 14 days.	Proactive street maintenance program including pruning, mulching, planting conducted in western area.	Proactive street maintenance program including pruning, mulching and planting conducted throughout Bayside Council's LGA.
1.3.3.A.1	Promote Rockdale as a premier cultural hub.	100% of programmed Arts Festival events delivered.	Worked with artistic community to promote activities and participated in St George Arts and Cultural Forum (now GRAB).	Over 20 activities and events were organised as part of the Arts Festival including Camerart, Sculptures by the Bay and our new Visual Arts Prize.
1.3.3.A.3	Facilitate the implementation of the Public Art Policy across Council.	100% of public art / festival opportunities considered as they arise.	Facilitated the implementation of the Public Art Policy - developed and launched the Patricia Carlon Mural at Patricia Carlon Reserve Bexley.	As part of the Bayside Arts Festival a pop up gallery shipping container was used to showcase local young people's artistic talent from the community of Hillsdale and from Shopfront Youth Theatre.
2.1.1.B.10	Continuation of street tree planting in accordance with Masterplan.	Refer to CPP17.	Street tree planting has been completed for this period; Willison Road Carlton re-planting project and Eddystone Road Bexley project have been completed. Tree species selected are compatible with Master Plan.	Street tree planting has been completed in numerous locations throughout Bayside Council LGA. Tree species selected are compatible with Master Plan.
3.3.1.A.5	Repair/replace bins, seats, flagpoles and planter boxes. Includes all Town Centres.	Refer to CPP02.	Town centres furniture including bins, seats, flags, banners, fencing and street signs are continually repaired and replaced as notified by both proactive inspections by City Infrastructure and reactive maintenance through customer requests or staff reports.	Town centres furniture including bins, seats, flags, banners, fencing and street signs are continually repaired and replaced as notified by both proactive inspections by City Infrastructure and reactive maintenance through customer requests or staff reports.
3.F.3	Implement Town Centre (Streetscape) Program.	-	The streetscapes at Botany and Mascot commercial centres were upgraded.	The streetscape at Botany and Mascot commercial centres has been upgraded.

CODE	ACTION	ANNUAL TARGET	PERFORMANCE OF 6 MONTHS	ANNUAL ACHIEVEMENTS
4.B.2	Administer a Tree Preservation Order Program.		Statistics: • Street tree inspections per month average (76). • Street tree inspections completed within 28 days average (54). • Private tree inspections applications per month average (14). • Private tree inspections completed within 14 days average (6.33).	Statistics: • Street tree inspections per month average (207). • Street tree inspections completed within 28 days average (112). • Private tree inspections applications per month average (46). • Private tree inspections completed within 14 days average (29).
4.B.4	Undertake maintenance and replacement of street trees and trees in parks and reserves.		Proactive street maintenance program including pruning, mulching, planting conducted in western area.	Proactive maintenance programs within streetscapes, parks and reserves were conducted in numerous locations throughout the Bayside Council LGA. Scope of works included pruning, mulching, planting, watering and fertilising.
5.B.1	Continue grass verge and open space mowing.		Scheduled grass verge and open space mowing program was on time and on budget.	Scheduled grass verge and open space mowing program was conducted within budget.
5.B.2	Implement weed control program		Weed Control conducted at and Golf Courses.	Weed Control was conducted throughout all Parks and Open Space areas within Bayside Council's LGA, including all bushland areas. Annual Broadleaf Weed Control Program has been actioned within all Parks, Reserves, Playgrounds, Golf Course and Sporting Fields. Council's existing hardscape weed control program was also actioned which incorporated town centres, streets, laneways and footpaths.

CODE	ACTION	ANNUAL TARGET	PERFORMANCE OF 6 MONTHS	ANNUAL ACHIEVEMENTS
5.B.3	Develop public art policy.	-	Public Art policy in preliminary scoping stage.	Public Art policy in preliminary scoping stage.
5.B.4	Promote and organise the Garden Competition and Nature Strip Rebate - The Administrator hosts the Awards Evening for the Garden Competition.	-	Garden Competition and Nature Strip Rebate were successfully promoted and delivered.	The Nature Strip Rebate was successfully promoted and delivered. Council reimbursed 998 residents for looking after and maintaining their nature strips to a high standard. Garden Awards Presentation Evening was held in November with more than 150 guests attending.



A Clean City

MEASURE	RESULT
Council Statistics - Increasing per capita tonnes in waste recovery/recycling (Bayside).	Increasing per capita tonnes in waste recovery/recycling is no longer considered a good indicator of performance. Initiation of waste avoidance strategies where Council manages less waste is a preferred indicator. In 2016/17 Bayside Council's: • Kerbside bin tonnages decreased by 2.5% to 55,839 tonnes. • Domestic clean up tonnages decreased by 1.6% to 7484 tonnes. This decrease in waste generation was achieved in spite of considerable growth in population.
Community Survey, community satisfaction with recycling is increasing (baseline 2012) (Bayside/Rockdale).	Performance gap: 0.44 Minimal change since 2013, increased by 0.05.

CODE	ACTION	ANNUAL TARGET	PERFORMANCE OF 6 MONTHS	ANNUAL ACHIEVEMENTS
1.1.2.B.1	Deliver street sweeping program across the Local Government Area.	100% of 12 month schedule completed (weather permitting).	Council met its obligation of scheduled for mechanical sweeping of streets twice per month. Manual sweeping of street gutters was also carried out based on program targeting streets that are permanently parked out and streets with heavy leaf fall.	Council met its obligation of scheduled mechanical sweeping of streets twice per month. Manual sweeping of street gutters was also carried out based on program targeting some streets that are permanently parked out and streets with heavy leaf fall.
1.1.2.C.1	Ascertain hotspots through mapping and analysing reported incidents of illegal dumping.	Data analysed and reported.	Council and RID (Regional Illegal Dumping) Squad map and analyse incidents of illegal dumping. Council utilises transferable solar powered CCTV surveillance cameras that are moved to hotspots to assist this process. An additional eight cameras planned to be implemented in February 2017.	Council and RID (Regional Illegal Dumping) Squad continuously analyse incidents of illegal dumping to identify areas that are commonly used for these non-compliant practices, known as 'hotspot' areas. Council utilises transferable solar powered CCTV surveillance cameras that are moved to hotspots to assist this process. An additional eight cameras were implemented in February 2017.
1.1.2.C.2	Deploy mobile CCTV cameras in response to identified illegal dumping hotspots within 5 working days.	100% requests received addressed within 5 working days.	1	Grant for additional mobile CCTV cameras secured to be installed in the Wolli Creek community.

CODE	ACTION	ANNUAL TARGET	PERFORMANCE OF 6 MONTHS	ANNUAL ACHIEVEMENTS
1.1.2.C.3	Remove and dispose of illegally dumped materials within 14 days after investigation proceedings.	100% illegally dumped materials removed and disposed.	Illegally dumped material was investigated and collected within 14 days.	Illegally dumped material was investigated and collected within 14 days.
1.1.2.C.5	Inform residents about Council's Domestic Waste and Clean Up Programs.	Regional illegal dumping campaign implemented.	Comprehensive Waste & Cleansing Guide, Recycling Calendars, Clean-up Fridge Magnets, Fridge Buyback Flyers and Problematic Waste Drop Off Flyers to all residents issued. Council's website also provides information and education on waste and cleansing related matters.	Comprehensive Waste & Cleansing Guide, Recycling Calendars, Clean-up Fridge Magnets, Fridge Buyback Flyers and Problematic Waste Drop Off Flyers to all residents issued. Council's website also provides information and education on waste and cleansing related matters. Events are promoted via social media and print media.
1.1.2.C.6	Investigate incidents of illegal dumping and prosecute offenders.	Waste Clean Up Guide delivered.	957 CRM (customer requests) reports of illegally dumped rubbish (including littering) were received and investigated. Council also referred a large number of cross jurisdictional matters to the RID Squad for investigation. Where Council had sufficient evidence to prove offences, environmental penalty notices have been issued.	957 CRM (customer requests) reports of illegally dumped rubbish (including littering) were received and investigated. Council also referred a large number of cross jurisdictional matters to the RID (Regional Illegal Dumping) Squad for investigation. Where Council had sufficient evidence to prove offences, environmental penalty notices have been issued.
2.3.1.A.1	Implement Council's Waste Avoidance Resource Recovery Strategy (WARRS) 2007.	100% reported incidents investigated.	A new Waste Avoidance Resource Recovery Strategy (WARRS) 2016 formulated. Implementation is on track.	The updated Southern Sydney Regional Organisation of Councils (SSROC) Waste Avoidance and Resource Recovery (WARR) strategy will be finalised by October 2017, whereby Council will make any required modifications to align the draft Council WARR strategy to the regional strategy.
4.F.2	Undertaken litter management campaigns and enforcement.	-	Scheduled litter maintenance program implemented.	Council has implemented over 750 public place bins throughout the local government area to mitigate litter. Council has designed, in partnership with the EPA, new litter advertisements in 2016/17. Fines for littering are enforced by waste regulation and the EPA.

CODE	ACTION	ANNUAL TARGET	PERFORMANCE OF 6 MONTHS	ANNUAL ACHIEVEMENTS
5.C.1	Undertake street and footpath sweeping.	-	Scheduled footpath and street sweeping maintenance program undertaken.	Council has a service agreement to mechanically sweep residential street gutters twice a month, resources and weather permitting. This service agreement is currently being met. Council's responsibility relating to footpath cleaning only extends to town centres and shopping villages where there is high pedestrian traffic.
5.C.2	Undertake public convenience cleaning.	-	Scheduled amenities cleaning program as well as emergency cleaning requests undertaken.	Council conducts daily cleansing of public domain areas such as shopping districts, providing services such as litter collection, footpath sweeping, footpath scrubbing, and toilet cleaning.
5.C.3	Undertake stormwater drainage and pit cleaning.	-	Stormwater drainage and pit cleaning as scheduled continued to be undertaken.	Stormwater drainage and pit cleaning as scheduled continued to be undertaken.
5.C.4	Investigate and respond to incidents of illegal dumping.	-	Matters responded to and action taken based on severity of incident, where Council has sufficient evidence to prove offences.	Matters responded to and action taken based on severity of incident, where Council had sufficient evidence to prove offences.
5.C.5	Undertake waste management services.	-	Collection and disposal of domestic garbage, recycling and green waste undertaken.	In 2016/17, Council delivered an efficient domestic and commercial waste service in line with statutory requirements. Council provided residents with scheduled and on call kerbside clean ups, recycling collection, green waste services, problematic waste solution services, recovery drop off facilities, waste education and waste regulation.
5.C.6	Maintain illegal dumping database.	-	480 illegal dumping CRM (customer requests) actioned.	634 illegal dumping CRM (customer requests) for Bayside West were actioned up until 30 April 2017 when Regulations Unit ceased this responsibility.
5.C.7	Investigate and respond to reports of abandoned items.	-	Abandoned items identified and processed in accordance with the Impounding Act.	All customer requests for abandoned articles were promptly actioned.

Development for Now and the Future

MEASURE	RESULT
Community Survey, increasing community satisfaction with the management of the former Rockdale City Council's built environment (baseline 2012) (Bayside/Rockdale).	Town Planning Controls Performance gap: 1.33 Minimal change since 2013, increased by 0.12.
Increasing community satisfaction with the quality of new development (baseline 2012) (Bayside/Rockdale).	New Development Performance gap: 1.30 Minimal change since 2013, increased by 0.07.
Increasing community satisfaction with the appropriateness of town planning controls (baseline 2012) (Bayside/Rockdale).	Town Planning Controls Performance gap: 1.33 Minimal change since 2013, increased by 0.12.
DA Customer Satisfaction Survey, increasing community satisfaction with Council's management of development applications (baseline 2012) (Bayside/Botany).	Not evaluated.
ABS Statistics, number of dwelling commencements in the former City of Rockdale compared with target for Rockdale in the Metropolitan Strategy (Bayside/Botany).	On 30 June 2016 there were 41,998 rateable properties (40,222.75 residential, 1,770. 25 business, 5 farmland), compared with 41,156 (39,369.18 residential, 1,781.62 business, 5 farmland) at 30 June 2015.
ABS Census Data, households with housing costs 30% or more of gross income decreasing (Baseline 2011) (Bayside).	During the March 2017 quarter the HAI Housing Affordability Index improved by 1.9 per cent (Nationally) however Sydney remained the most unaffordable City in Australia. It is estimated that 10% of Australian households are in housing stress which could result in homelessness (Shelter NSW).

CODE	ACTION	ANNUAL TARGET	PERFORMANCE OF 6 MONTHS	ANNUAL ACHIEVEMENTS
2.2.1.A.1	Advocate for the strengthening of State Government policy to facilitate affordable housing across NSW.	No milestone scheduled.	Council continued to work with SSROC to formulate a position paper and regional position on affordable housing. Council also played an active role with the Greater Sydney Commission to ensure affordable housing became a priority issue with the draft District Plans, which were released for public exhibition in late 2016.	SSROC has been lobbying the State government to provide a policy position on affordable housing. Council continues to be involved with discussions at SSROC level regarding the issue of affordable housing, and continues to use that forum as a conduit between councils in the district and the State government in advocating for a strong policy position. Council also made a submission to the Draft Central District which included recommendations in respect of affordable housing.
2.2.1.A.2	Conduct research on affordable housing strategies and initiatives of other councils.	Environmental scan of affordable housing initiatives complete.	Through ongoing participation in the SSROC Community, Culture and Recreation Network Council contributes to SSROC advocacy on affordable housing policy, strategy and mechanisms and to collaborative solutions to affordable housing.	Council continues to participate in the SSROC Community, Culture and Recreation Network and contributes to SSROC advocacy on affordable housing policy, strategy and mechanisms.
2.2.2.A.1	Participate in the review and implementation of options for the Cooks Cove Precinct.	Determination of appropriate planning pathway.	Development Application for a Golf Course in the southern portion of the precinct was lodged by the proponent and Council commenced its public notification / exhibition in December 2016. Department of Planning & Environment launched the public exhibition of the draft Land Use and Infrastructure Strategy for western precincts, including Cooks Cove, in late November 2016. Exhibition closes on 28 February 2017.	A planning proposal for the northern precinct was lodged in May 2017. From May to June 2017, Council formalised a Deed of Agreement to secure funding for the external assessment of the planning proposal. From June to September 2017, Council will undertake an RFQ exercise to secure contractors for the assessment of the planning proposal.

CODE	ACTION	ANNUAL TARGET	PERFORMANCE OF 6 MONTHS	ANNUAL ACHIEVEMENTS
2.2.2.A.2	Contribute to the delivery of the NSW Government's Arncliffe and Banksia Priority Precincts.	LEP and DCP amendments and Infrastructure Plan drafted.	Council worked in collaboration with the Department of Planning & Environment (DPE) to develop a draft Land Use and Infrastructure Strategy for western precincts, which includes the Arncliffe Precinct, Banksia Precinct and the Cooks Cove Precinct. The Bayside West Priority Precinct was placed on public exhibition in late 2016 with the exhibition closing on 28 February 2017.	Council continues to work with Department of Planning and Environment (DEP) to assist in finalising the Bayside West Priority Precincts, and liaise with DPE in relation to the funding and delivery of infrastructure and open space. Council understands that the notification of the Local Environmental Plan amendment for this Priority Precinct is imminent.
2.2.2.A.3	Manage proposals for major development to ensure growth is appropriately scaled and located and delivers community benefits.	Status report completed.	The ongoing assessment of Planning Proposals saw a number of Planning Proposals finalised, resulting in 5 amendments (Amendments 10-15) to the Rockdale Local Environmental Plan 2011 being notified in 2016.	Two Local Environmental Plan (LEP) amendments were notified (one each) to the Rockdale Local Environmental Plan 2011 and Botany Bay Local Environmental Plan 2013 between 31 December 2016 and 30 June 2017. Council staff continue to assess and finalise a high volume of Planning Proposals under these LEPs.
2.2.2.A.4	Finalise and implement the Brighton Le Sands Masterplan.	Finalise Stage 2.	Council finalised the economic study of the Brighton Le Sands investigation area. Commenced preparation of a discussion paper that will be used to encourage engagement of the community. Preparation of a Master Plan will be based on the outcomes of the discussion paper.	Council finalised the economic study of the Brighton Le Sands investigation area. The Discussion Paper and the Community Engagement Plan is underway. Preparation of a Master Plan will be based on the outcomes of the discussion paper.

CODE	ACTION	ANNUAL TARGET	PERFORMANCE OF 6 MONTHS	ANNUAL ACHIEVEMENTS
2.2.2.A.5	Finalise and adopt the Rockdale Contributions Plans.	Section 94 & Section 94A Plans adopted.	Rockdale Contributions Plan 2016 - Urban Renewal Area was adopted in March 2016. Council has submitted the plan to IPART as the Plan seeks contributions exceeding the cap set by the NSW Government. The assessment process is ongoing.	Rockdale Contributions Plan 2016 - Urban Renewal Area was adopted in March 2016. Council has submitted the plan to IPART as the Plan seeks contributions exceeding the cap set by the NSW Government. IPART have concluded their assessment and provided a report to the Minister for consideration. Council is currently working with the Department of Planning & Environment to finalise the assessment. The assessment process is anticipated to be concluded by the end of 2017.
2.2.2.A.6	Assess and determine Development Applications (DAs) whilst monitoring customer satisfaction.	70% applicants satisfied with overall application process and 70% satisfied with outcome (Source: Annual DA Customer Satisfaction Survey).	Continued to assess and determine Development Applications. Customer Service monitored – annual Customer Service Survey to be conducted in 2017.	Continued to assess and determine Development Applications. Due to difficulties in extracting data from the two systems and other improvement priorities the Customer Services Survey was not completed. It will be completed in 2018 and will enable the customer satisfaction for the whole of newly formed Bayside Council.
2.2.2.A.7	Develop a strategy for delivering the Wolli Creek Town Park.	Strategy developed.	Council remains in negotiations with the 2 land owners, one being the NSW Government, the other a private business. The NSW Government has transferred their property to Property NSW, who are tasked with its sale.	Council remains in negotiations with the 2 land owners, one being the NSW Government, the other a private business. The NSW Government has transferred their property to Property NSW, who are tasked with its sale. Council is planning on completing acquisition for both properties in the coming months.

CODE	ACTION	ANNUAL TARGET	PERFORMANCE OF 6 MONTHS	ANNUAL ACHIEVEMENTS
2.2.2.B.1	Investigate and implement opportunities to improve assessment processing times for development applications.	Opportunities implemented and measures determined.	Currently filling vacant positions and aligning structure to enable improved assessment processing times for Development Applications.	Development Services effected great change both internally and externally by implementing significant improvements. These included: • The endorsement and adoption of the Housing Applications Policy outlining Council's commitment to, and expectations of, applications lodged and considered by Council; • The establishment of a Clearing House team to ensure the expeditious lodgement; notification; referral and allocation of housing applications within 6 days of lodgement; • The creation and implementation of a Workload Management Tool which assists staff in managing workloads and achieve targeted timeframes; • Technology updates to increase efficiency in processing development applications and improve the quality of reporting for individuals and teams alike. Bayside Council has implemented a number of measures to improve assessment processing times for development applications.
	Simplify process for engineering permit applications.	Implementation Plan developed.	One form compiled for ten of the most common applications - entitled Work Activities on Council Sites.	Further improvements identified in conjunction with opportunities for on-line lodgement.

CODE	ACTION	ANNUAL TARGET	PERFORMANCE OF 6 MONTHS	ANNUAL ACHIEVEMENTS
3.A.01	Assess development application, Section 82A Reviews, Section 96 modifications.	-	Development Applications, Section 82A reviews and section 96 modifications continue to be assessed on a daily basis. Measures and staff resources are to be put in place to ensure compliance with the Department of Premier and Cabinet's requirement of 90% of all housing applications being determined within 40 days.	Development Applications, Section 82A reviews and section 96 modifications continue to be assessed on a daily basis. Measures and staff resources are to be put in place to ensure compliance with the Department of Premier & Cabinet's requirement of 90% of all housing applications being determined within 40 days.
3.A.02	Assess Pre-lodgement Applications.	-	Pre-Development Application lodgements continue to be carried out as required.	Pre-DA lodgements continue to be carried out as required.
3.A.O3	Negotiate, prepare and monitor Voluntary Planning Agreements.	-	One Voluntary Planning Agreement was negotiated and signed during the reporting period.	Council is currently preparing a consolidated register of all VPA's within the Bayside area. The Register will separate VPA's into 4 categories, being: Notification; Finalising; Executed; Concluded.
3.A.04	Develop a Voluntary Planning Agreement Policy.	-	In November 2016 the NSW Government released a draft Ministerial direction, Practice Note & Circular for Voluntary Planning Agreements. A Policy will be developed following finalisation of the proposed legislative changes.	In November 2016 the NSW Government released a draft Ministerial direction, Practice Note & Circular for Voluntary Planning Agreements. A Policy will be developed following finalisation of the proposed legislative changes.

CODE	ACTION	ANNUAL TARGET	PERFORMANCE OF 6 MONTHS	ANNUAL ACHIEVEMENTS
3.A.05	Identify areas suitable for urban renewal.	-	The Rosebery Character Precinct has been identified as an area for potential urban renewal. Master planning design exercise to revitalise the precinct with an improved streetscape and amenities has been undertaken.	The Rosebery Character Precinct has been identified as an area for potential urban renewal. Master planning design exercise to revitalise the precinct with an improved streetscape and amenities has been undertaken.
3.A.06	As certifying authority and principal Certifying Authority (PCA) issue Part 4A certificates.	-	Council determined 70 CDC during this period (80% of these were determined within 10 days) while Private Certification determined 35 CDC's.	Council total of 93 CDC determined this year, where 80% of these were determined within 10 days.
3.A.07	Conduct proactive Investigations relating to all illegal building works and land use.	-	Primarily responsive and proactive in accordance with available resources.	Primarily responsive and proactive in accordance with available resources.
3.A.09	Review Section 94 Contribution Plans.	-	Section 94 Plan adopted in June 2016.	Section 94 Plan adopted in June 2017.
3.A.10	Manage Section 94 funds and planning agreements.	-	Quarterly funds reporting against status of work is ongoing.	Quarterly funds reporting against status of work is ongoing.
3.A.11	Identify inaccurate data sources for improved GIS data system.	-	Regular updates of the cadastre in the Geographic Information System undertaken. New procedures established to improve the accuracy and reliability of the data.	Data migration from legacy mapping system to new system complete. Property accuracy addressed as part of the project.

Integrated Transport Options


MEASURE	RESULT
Community Survey, transport limitations are decreasing (Bayside/Rockdale).	72% of residents agree or strongly agree to finding it easy to travel around LGA and to other (set as baseline).
Community satisfaction with access to public transport, cycle paths and walking tracks is increasing (baseline 2012) (Bayside/Rockdale).	Public transport Performance gap: 0.91 Minimal change since 2013, increased by 0.07.
	Cycle paths and walking tracks Performance gap: -0.13 Minimal change since 2013, decreased by 0.08
ABS Statistics, increase in the use of active and alternative transport, bicycle usage, sustainable and public transport (Bayside).	ABS data unavailable until October 2016. The main methods of alternative transport in 2015 (Household Travel Survey) for the former Council areas of Rockdale and Botany were: • Rockdale: Train 13%; Bus 5%; Walk 14%; Other 3%. • Botany: Train: 1%; Bus: 9%; Walk: 22%; Other 3%.
Cycling Participation and Riders Perception Survey, for the former Rockdale City Council residents, workers and visitors are increasingly cycling to work and leisure activities (Bayside).	Survey carried out by Australian Bicycle Council every 2 years. There has been a small but significant decrease in cycling participation in the period 2011-2015. Of the 17.4% of Australians who ride each week, 85.5% cycle for leisure while 30.2% cycle for transport purposes.
Bureau of Transport Statistics, increased use of public transport (Bayside).	Rail usage continues to rise in the Bayside Council area across both the Illawarra line and the Airport line. Bus patronage has declined on all Sydney Metro lines within Bayside LGA.
Community Survey, the proportion of the adult population satisfied with the condition of local roads, and the quality and maintenance of footpaths is increasing (baseline 2012) (Bayside/Rockdale).	Local roads Performance gap: 1.55 Moderate change since 2013, increased by 0.27.
	Footpaths Performance gap: 1.26 Minimal change since 2013, increased by 0.01.

CODE	ACTION	ANNUAL TARGET	PERFORMANCE OF 6 MONTHS	ANNUAL ACHIEVEMENTS
2.5.1.A.1	Develop the transport infrastructure rehabilitation and renewal program.	10 year program for road pavements adopted.	Condition information collected and data modelling being undertaken to develop the 10 year program.	Program developed at a macro level.
2.5.1.A.2	Develop Traffic & Road Safety Program for Transport Infrastructure.	Develop and implement a range of works programs to improve the road network, by improving traffic flow, accessibility, amenity (DCO).	Grant applications submitted for 2017/18 Roads & Maritime Service Grants.	Grant applications submitted for 2018/19 Roads & Maritime Service Grants.
2.5.1.A.3	Implement the Road Pavement and Transport Infrastructure Program.	Refer to CPP49 to CPP52 and CPP58 to CPP69.	Program identified, and works tendered. Projects to commence early 2017.	 Implemented lighting over pedestrian crossing Market Street, Rockdale. Implementation of cycleway diversion Cook Park opposite Robinson Street, Monterey. Designs completed of cycleway diversion Cook Park opposite Scarborough Street and also at Florence Street. Design completed of foreshore cycleway Cook Park between Sanoni and Ida Streets. Implementation of commuter cycleway diversion Fraters Avenue, Sans Souci. Numerous locations received new footpaths, pram ramps, kerb and gutter and minor pedestrian safety improvements.
2.5.1.A.4	Rehabilitation of regulatory and advisory traffic signage, line marking and traffic facilities, includes on road cycleways.	Refer to CPP39.	Ongoing program.	Design completed on road cycleway improvement at intersection of President Avenue, O'Connell Street and Crawford Street, Monterey.

CODE	ACTION	ANNUAL TARGET	PERFORMANCE OF 6 MONTHS	ANNUAL ACHIEVEMENTS
2.5.2.A.1		No milestone scheduled.	Council continued its liaison with the WestConnex New M5 Joint Venture through monthly meetings to ensure that operational plans and works were being conducted appropriately and that Council concerns were being considered. Geotechnical investigations by the Roads & Maritime Services commenced as part of future feasibility planning for a WestConnex - Southlink extension. Council commenced a review of documentation / studies contributing to the draft Cycling Strategies for the former Rockdale City Council and City of Botany Bay with the aim of developing a onsolidated Cycling Strategy. Council continued to engage with and advocate on behalf of bicycle stakeholder user groups to ensure that community and Council views were considered as part of road infrastructure planning and works and the inclusion of pedestrian and cycleway paths were considered for priority and regional areas of	Council continued its liaison with the WestConnex New M5 Joint Venture through monthly meetings to ensure that operational plans and works were being conducted appropriately and that Council concerns were being considered. Geotechnical investigations by the RMS continued as part of future feasibility planning for a WestConnex - Southlink extension. Bayside Council is in the process of preparing a new Cycling Strategy, as well as reviewing Plans of Management for its parklands that have high cycling demands (eg Cook Park). Council also continued to engage with and advocate on behalf of bicycle stakeholder user groups to ensure that community and Council views were considered as part of road infrastructure planning and works and the inclusion of pedestrian and cycleway paths were considered for priority and regional areas of Council's area.
			Council area.	
3.D.1	Undertake road works in accordance with Asset Management Plan and within budget allocations.	-	Road re-sheeting program commenced.	Road re-sheeting works continue as part of an annual program.

CODE	ACTION	ANNUAL TARGET	PERFORMANCE OF 6 MONTHS	ANNUAL ACHIEVEMENTS
3.E.1	Advocate for an integrated, accessible and affordable transport system.	-	In September 2016, Council made a submission to the Roads & Maritime Services 2017-18 Walking and Cycling Program seeking funding for the community consultation and detailed design of 10 priority active transport routes.	In 2016 Council applied unsuccessfully to the RMS under its 2017 /18 Walking and Cycling Program. The RMS advised that their focus for Cycleway grants was for implementing Commuter Routes or those routes within 5km of Town Centres. Council will submit new applications to the RMS under the 2018 / 19 Program based on this focus. This next round of applications close mid October 2017. Council also made a submission re: the Central District Plan in respect of an integrated, accessible and affordable transport system. The main points identified the need to develop a plan to improve transport infrastructure to support increasing housing densities and establishing benchmarks and quantifiable objectives re: creating liveable cities.
				Comments also acknowledged that the heavy rail network is beyond capacity during peak periods, especially for the Illawarra and East Hills lines that are intended to support the population growth in the DPE Bayside West Precinct, covering Wolli Creek, Arncliffe, Banksia and Cooks Cove.
3.E.2	Implement and maintain City cycleway plan.	-	One submission made to the Roads & Maritime Services. The final phase of the Bourke Street cycleway was completed in 2016 and provisions have been made for cycleway design at the eastern end of Baxter Road.	Bayside Council is working with Sydney City Council to develop a cycleway linking the Green Square Area with the JJ Cahill High School in Coward Street, Mascot. Funding has been allocated for this project.

CODE	ACTION	ANNUAL TARGET	PERFORMANCE OF 6 MONTHS	ANNUAL ACHIEVEMENTS
3.E.3	Maintain street and informational signage and line marking.	-	Ongoing program.	Ongoing program – Traffic and sign database updated with new works.
3.E.4	Maintain footpath network to City Infrastructure standards.	-	Maintenance and replacement works undertaken as requested by City Infrastructure staff.	Maintenance and replacement works undertaken as requested by City Infrastructure staff.
3.E.5	Construct bus shelter sheds.	-	Ongoing program.	New bus shelters constructed at Swinborne Street, Botany; Lismore Street, Eastlakes and Page Street, Pagewood.



Vibrant and Economically Viable Shopping Precincts

MEASURE	RESULT
Customer Survey, increasing satisfaction with quality and maintenance of parking facilities (baseline 2012) (Bayside/Rockdale).	Performance gap: 1.52 Minimal change since 2013, increased by 0.14.
Four yearly Business and Community Survey shows increasing satisfaction with the former City of Rockdale's retail and commercial centres (Bayside).	Data unavailable, Business Survey under consideration.
Community Survey, increasing community satisfaction with town centres and surrounding areas (baseline 2012) (Bayside/Botany).	Performance gap: 0.68 Moderate change since 2013, increased by 0.23.
	The former Rockdale City Council LGA scored relatively high on the SEIFA index of Disadvantage, ranking 49th out of 133 LGAs in NSW (ABS 2011).
Four yearly Business and Community Survey shows increasing satisfaction with Council's economic development actions (Bayside).	Data unavailable, Business Survey under consideration.

CODE	ACTION	ANNUAL TARGET	PERFORMANCE OF 6 MONTHS	ANNUAL ACHIEVEMENTS
3.1.1.B.1	Develop Business Enterprise Hub.	Business Enterprise Hub launched.	Library staff formed a partnership with the Botany Business Enterprise Centre to hold workshops for small businesses at Rockdale Library.	Small Business seminars held and will continue in 2017/18.
3.1.1.D.1	Partner with the Southern Sydney Business Enterprise Centre to deliver Building Better Business Workshop Program.	Minimum of 6 Building Better Business Workshops delivered.	Two Better Business workshops were delivered in partnership with Southern Sydney Business Enterprise Centre.	6 Building Better Business workshops delivered including Bizbus, workshop at the Working Together Forum and Employability Forum.
3.2.1.A.1	Enforce timed parking in shopping centres and business districts throughout the LGA.	100% enforced.	Council's KPI requires 1020 annual patrols of the shopping centres to be performed throughout the LGA. For the first 6 months 795 patrols of the Council shopping centres were performed.	Council's KPI requires 1020 annual patrols of the shopping centres to be performed throughout the LGA. For the second 6 months 1,105 patrols of the Council shopping centres were performed. These statistics were for the entire LGA.
3.2.1.B.1	Administer Local Area Funds.	Status report completed.	\$7 million upgrade of the Ramsgate Beach Thriving Town Centre project underway utilising Local Area Funds.	The key components of the Ramsgate Beach Thriving Town Centre project is complete.

CODE	ACTION	ANNUAL TARGET	PERFORMANCE OF 6 MONTHS	ANNUAL ACHIEVEMENTS
3.3.1.A.1	Implement the Rockdale Town Centre Masterplan.	Opportunities for Town Centre key sites completed.	Rockdale Town Centre Master Plan vision has been reflected in a number of Development Applications that have been submitted to Council. Council has responded to development inquiries regarding the design excellence competition requirements.	Rockdale Town Centre Master Plan vision has been reflected in a number of Development Applications that have been submitted to Council. The Chapel Street Precinct is one of the catalyst projects in the Masterplan has recently received approval. Council has also responded to development inquiries regarding the design excellence competition requirements.
3.3.1.A.2	Finalise concept design, scope and funding strategy for Arncliffe Thriving Town Centre.	Refer to CPP53.	A Request for Quotation (RFQ) was prepared for the Concept Plan relating to this project. In late 2016, the NSW Department of Planning & Environment (DPE) commenced exhibition of (1) the Draft Land Use & Infrastructure Strategy for the Bayside West Precincts; and (2) the Precinct Proposal relating to the Arncliffe and Banksia Priority Precincts. There is the potential funding of infrastructure projects through the Priority Precinct Program Fund administered by the NSW Government.	A Request for Quotation (RFQ) was prepared for the Concept Plan relating to this project. In late 2016, the NSW Department of Planning & Environment (DPE) commenced exhibition of:
3.3.1.A.3	Commence construction of the Ramsgate Beach Thriving Town Centre.	Refer to CPP54 & CPP55.	Construction commenced in February 2016 and continuing.	Construction commenced in February 2016 and continuing.

CODE	ACTION	ANNUAL TARGET	PERFORMANCE OF 6 MONTHS	ANNUAL ACHIEVEMENTS
3.3.1.A.4	Reassess the feasibility and use of the York Street site for a multi deck car park post a decision on the Target site and proposed amalgamation.	No milestone scheduled.	The York Street (Rockdale) Car Park Update Report recommended that this project be placed on hold for future determination of use and demand for the facility.	The York Street (Rockdale) Car Park Update Report recommended that this project be placed on hold for future determination of use and demand for the facility. At a meeting on 25 May 2017 Council resolved to undertake further parking occupancy surveys in the Rockdale Town Centre area to inform progress on this project. The two parking occupancy surveys have now been completed and will be reported to Council in late 2017.
3.3.2.A.1	Reconvene the Tourism & City Business Advisory Committee.	2 meetings held.	Tourism & City Advisory Committee will be reviewed to support the Bayside Council area.	The Tourism and City Advisory Committee will be reviewed by the Council in September 2017.
3.D.2	Investigate, design and construct traffic management facilities.		Major intersection upgrades being designed along Wentworth Avenue, investigation for other intersection upgrades also under review.	Constructed and provided traffic calming schemes under NSW Safer Roads 2016/2017 Program and Active Transport for Walking; • Subway Road between Godfrey Street and Princes Highway, Banksia - raised median; • West Botany Street between Tabrett Street and Avenal Street, Banksia - raised medians; • Innesdale Road west of Marsh Street - bicycle and pedestrian refuge island; • Park Road between Chuter Avenue and Rocky Point Road, Ramsgate - painted through and kerb parking lanes, and raised islands; • Queen Victoria Street and Wolseley Street, Bexley - roundabout; • Percival Street at Byrnes Street, Carlton - upgrade pedestrian refuge island; • Abercorn Street at Kingsland Road South, Bexley - upgrade the intersection and pedestrian refuge island; • Wilson Road at Argyle Street, Kogarah - upgrade the pedestrian refuge island.

CODE	ACTION	ANNUAL TARGET	PERFORMANCE OF 6 MONTHS	ANNUAL ACHIEVEMENTS
3.D.3	Conduct light traffic patrols and enforcement.	-	Legislative changes prohibited action.	Legislative changes prohibited action.
3.D.4	Conduct regular parking patrols.	-	Scheduled parking enforcement continued targeting areas requiring greatest attention.	Scheduled parking enforcement continued targeting areas requiring greatest attention.
3.D.6	Manage residential parking schemes.	-	Applications managed in accordance with the permit parking conditions.	Ongoing management of current schemes including adjustment of fees, notifications, assessments and permit administration.
3.D.7	Construct new car park.	-	Council at its meeting of 14 December 2016 resolved not to proceed with the tenders and to undertake further car parking studies to determine car parking demands.	Council at its meeting of 14 December 2016 resolved not to proceed with the tenders and to undertake further car parking studies to determine car parking demands.
3.D.8	Deliver maintenance of existing car parks.	-	Ongoing maintenance undertaken.	Ongoing maintenance undertaken.
3.F.1	Support Botany Bay Business Enterprise Centre (BBEC).	-	Continued to support Botany Business Enterprise Centre and develop networking opportunities with local businesses.	The General Manager chairs meetings and works closely with the BEC supporting a range of events and activities for local businesses and attending events.

Heritage that is Valued and Respected

MEASURE	RESULT	
Community Survey, increasing satisfaction with heritage conservation (baseline 2012) (Bayside/Rockdale).	Performance gap: 0.66 Moderate change since 2013, increased by 0.20.	
Community Survey, proportion of residents who are satisfied with 'feeling part	54% of residents agree or strongly agree to feeling a sense of community, a	
of the community' in the former City of Rockdale is steadily increasing (Bayside/Rockdale).	decrease by 2% since 2013.	

CODE	ACTION	ANNUAL TARGET	PERFORMANCE OF 6 MONTHS	ANNUAL ACHIEVEMENTS
2.4.1.A.1	Develop a strategy to consolidate and transition Council electronic documents to TRIM.	Strategy adopted & implementation commenced.	Draft strategy developed for implementation of a new Electronic Document Management System.	Project Plan developed. Business case for resources and implementation underway.
2.4.1.A.2	Identify opportunities to improve the management of heritage.	Draft heritage conservation areas identified.	Funding was received from the Office of Environment & Heritage to prepare an Interpretation Plan for Council owned heritage items. Detailed quotations were received from highly experienced heritage interpretation firms and the selection of consultants and project planning is underway.	The Bayside Interpretation Plan is substantially complete. Interpretation design proposals for 13 locally listed Council owned properties have been presented to the working group.
2.4.1.B.1	Recommence implementation of 4 year Reconciliation Action Plan for new local government entity, post amalgamation decision.	-	Council continues to partner with local Aboriginal communities, and facilitated a pop-up gallery of artwork from local aboriginal artists at the opening of the new Rockdale Library	Council continues to partner with local Aboriginal communities and organised a very successful NAIDOC event to celebrate Aboriginal culture.
2.C.1	Undertake Local History Services.	-	Activities / events took place as planned.	Activities and events undertaken as per operational plan. A highlight for 2016/2017 was the publication of Postings from the front as part of the WWII centenary celebrations.
2.C.2	Manage and promote the George Hanna Memorial Museum.	-	Activities / events undertaken as planning.	Activities and events undertaken as per operational plan.

CODE	ACTION	ANNUAL TARGET	PERFORMANCE OF 6 MONTHS	ANNUAL ACHIEVEMENTS
2.C.3	Identify and map heritage items for LEP.		An on-going process. Any changes / amendments are being addressed by the LEP Housekeeping amendment process. Botany Bay heritage listed items are reviewed by the external Heritage Consultant and all updated SHI (State Heritage Inventory) will be available by July 2017.	Heritage Consultant is currently preparing a final draft of a Thematic History of the heritage items of Bayside East. In addition the first draft of the Botany Bay heritage listed items has been peer reviewed. The final draft of Thematic History and updated State Heritage Inventory forms will be submitted by September/early October 2017.
3.A.08	Investigate funding options to support the preservation and restoration of heritage items.		Two funding applications were submitted in December 2016: (1) Local Government Heritage Advisor's Grant and (2) Local Heritage Places Grant for 2017/18 and 2018/19, both to the Office of Heritage. The outcomes are not yet known.	Council was successful in obtaining Local Heritage Advisors Grant and the Local Places Grant, however, due to the low amount of funding offered for Local Places Grant this grant was refused by Council. A grant to preserve and restore Wilsons Cottage was successful and will be implemented in the 2017/2018 financial year.



"Sustainable and Value Natural Environment"

Snapshot on Performance:

We value the importance of our natural environment and strive to ensure the health and sustainability of our natural assets, waterways, wetlands and beaches for now and future generations

Some of the achievements for Bayside Council during the July 2016 to June 2017 period included:

- ▶ Identifying initiatives to reduce Council's carbon footprint and ensure environmentally sustainable practices are incorporated into the delivery and design elements of all capital works undertaken by Council. These include:
- ▶ Reducing greenhouse gas emissions through the installation of a solar panel system at Bexley Depot which will reduce Councils greenhouse gas emissions by approximately 40,000 kilograms each year. Council also replaced 11 mercury vapour lights in the mechanics shed with LEDs which will reduce power consumption by 50%.
- ► Achieving our second lowest annual energy consumption reading for the past decade for gas and electricity, and significantly reducing water consumption for the same period. The commencement of Council's Water Management Strategy will see staff trained in water management issues in the

- workplace which will hopefully see further reductions in the future.
- ▶ Protecting our native fauna and flora by completing works on 26.85 hectares of wetland, dunal and bushland reserves through the Natural Areas Restoration Plan to improve the condition of numerous fragile endangered ecological communities.
- Mapping the location of sightings of threatened species into Council's GIS mapping system. This information will be considered as part of future Development Applications and Council activities as a means of protecting threatened species and their environment.
- Reducing recyclable waste through the implementation of a range of initiatives to improving community recycling practices. These included holding 16 `drop off day events' for the safe disposal of Electronics, metals, mattresses and green waste.
- Receiving a successful State of the Beaches Report with all six swimming baths sites monitored within Lady Robinsons Beach rated as good quality in terms of beach suitability.
- Implementing a proactive community engagement strategy to raise awareness on environmental sustainability. Council organised 30 events on a variety of

environmental issues and participated in a number of regional community education programs including Cooks River Culture and Country Forum and the Annual Bat Fly Out picnic which saw approximately 800 community members attending;

► Successfully submitting for funding from the Environmental Protection Authority to implement a 3 year environmental restoration project at Sir Joseph Banks Park. The Operational Plan for Bayside Council incorporates a number of the Operational Plan actions for the former City of Botany Bay and Rockdale City Councils.

For ease of identification a colour code text for results on measures has been utilised:

Rockdale: ORANGE Botany: **BLUE** Bayside: **GREEN**



Clean Waterways and Natural Environments

MEASURE	RESULT
Community Survey, increasing satisfaction with the management of the former Rockdale City Council's natural environment (baseline 2012) (Bayside/Rockdale).	Foreshore / beachfront cleaning Performance gap: 0.51 Minimal change since 2013, increased by 0.13.
	Natural bushland Performance gap: 0.77 Moderate change since 2013, increased by 0.33.
	Natural Waterways Performance gap: 1.20 Minimal change since 2013, increased by 0.10.
	Seal level rise and impact of climate change Performance gap: 0.75 Moderate change since 2013, increased by 0.35.
Council Statistics, no deterioration in river health (baseline 2010).	Council participates in an annual regional River Health Program at targeted sites in the Cooks and Georges River catchments. Compared to the 2013/14 results within both catchments, water quality remained stable at
Office of Environment and Heritage Beach Watch results. No deterioration in beach water quality (Bayside/Botany).	Bayside Council sites. The State of the Beaches Report for 2014/15 (Office of Environment and Heritage) identified that all six swimming baths sites monitored within Lady Robinsons Beach were rated as good quality in terms of beach suitability. This remains consistent with the previous year.
Community Survey, increasing satisfaction with the management of healthy natural waterways (Bayside/Rockdale).	Performance gap: 1.20 Minimal change since 2013, increased by 0.10.


CODE	ACTION	ANNUAL TARGET	PERFORMANCE OF 6 MONTHS	ANNUAL ACHIEVEMENTS
1.1.4.A.5	Program.	Refer CPP3 & CPP4.	Rehabilitation of a section of the Brighton Le Sands boardwalk completed.	Rehabilitation of a section of the Brighton Le Sands boardwalk completed.
2.1.1.A.1	Implement key priorities of the Natural Areas Restoration Plan.	Refer to CPP05 to CPP15.	Council developed scope of works based on the priorities of Natural Area restoration plan and engaged contractors who are currently undertaking dunal, bush and wetlands restoration works. Area of works include Lady Robinsons Beach (Kyeemagh and Brighton Le Sands); Landing Lights wetland, Scott Park, Bado Berong Creek, Stotts Reserve, Bicentennial and Scarborough Ponds, Bardwell Valley, Coolibah Reserve, Hawthorne Street Natural Area and Fry's Reserve.	Council implemented Bush Regeneration and critical Weed Control activities at 16 natural area sites as per the priorities of the Natural Area Restoration Plan 2015-20. As part of this, contractors completed works on 26.85 hectares of wetland, dunal and bushland reserves to improve the condition of numerous fragile Endangered Ecological communities and protect Threatened Fauna and Flora Habitats. A total of 13,500 native tubestock were planted to increase species diversity and supplement natural plant regeneration. Council also coordinated 4 Bushcare groups, Lambert Road, Binnamittalong Gardens, Hawthorne Sreet Reserve and Stotts Reserve to protect these natural areas and is coordinating the development of a Bushcare Group for Sir Joseph Banks Park.

CODE	ACTION	ANNUAL TARGET	PERFORMANCE OF 6 MONTHS	ANNUAL ACHIEVEMENTS
2.1.1.A.2	Implement key priorities in Council's adopted biodiversity Strategy to protect and enhance natural areas.	Refer CPP16.	Council undertook on-ground works to protect natural areas, implementing community education programs including Bush care, workshops, and citizen science monitoring programs, monitoring water quality within Scarborough Ponds, working with Sydney Water to implement programs to improve water quality, finalising priority species and riparian management plans, undertaking specific programs to protect grey-headed flying fox habitat, and updating planning mapping to protect sensitive areas.	Council completed annual wetland, bushland and threatened species habitat on ground works, completed community education programs including Bushcare, workshops, and citizen science monitoring programs, furthered relationships with regional alliance and relevant agencies such as Sydney Water to coordinate and implement priority environmental initiatives, finalised priority species and riparian management plan, and updated GIS mapping to protect sensitive areas.
2.1.1.B.3	Coordinate the implementation of the Georges River Coastal Zone Management Plan.	Key actions underway.	Actions implemented from Plan included: • Dunal works in sections along Lady Robinsons Beach; • Environmental restoration works at Scarborough / Bicentennial Ponds and Hawthorne Street Natural Area; • Support and continue Bushcare / Landcare groups - Council volunteers contributed 146 volunteer hours to bush regeneration projects.	Actions implemented from Plan by Bayside Council include: Support to Riverkeeper teams for cleanup and illegal dumping (in 16/17, 12,000 kilograms of litter removed from Bayside LGA); Rehabilitation of estuarine wetlands and riparian vegetation in priority natural areas; continuation of Bushcare programs; Support to Riverkeeper teams for bush regeneration and weed control (in 16/17, 2,500 plants installed in Bayside LGA); integration of environmental controls into development assessment and Council works, dunal restoration works including formalising access routes, and support to GRCCC River Health Monitoring Program.

CODE	ACTION	ANNUAL TARGET	PERFORMANCE OF 6 MONTHS	ANNUAL ACHIEVEMENTS
2.1.1.B.4	Implement the Georges River and Cooks River catchments River Health Monitoring Program.	Spring Monitoring complete; Annual report cards complete; Report findings published and promoted.	Georges River Riverhealth report for 2015/16 completed and distributed. Input provided in the development of future programs of Riverhealth. Water quality monitoring underway in both catchments.	Georges and Cooks Riverhealth report for 2015/16 completed. Input provided in the development of future programs of Riverhealth. Water quality monitoring has been completed for Georges River Report card 2016-2017.
2.1.1.B.5	Implement Riparian Buffer Revegetation Plan.	Key restoration works commenced.	The final riparian plan was completed and is currently being peer reviewed – expected completion date is end April 2017. Council commenced implementing priority actions from the draft management plan to protect and enhance riparian habitat and undertaking monitoring to identify key actions to improve water quality.	Riparian Buffer Revegetation Plan was finalised and Council implemented a number of actions, including protection of saltmarsh through mangrove removal, weed control and rubbish removal in priority natural areas and commencement of long terms plans for naturalisation of Muddy Creek (in partnership with Sydney Water) and Bonnie Doon channel.
2.1.1.B.6	Water quality improvements to enhance riparian zones and waterway assets.	Refer to CPP27-30.	On-ground works include removal of sediment build up, ongoing maintenance of gross pollutant traps, removal of aquatic weeds, on-ground regeneration works within riparian zones, street sweeping, as well as community education programs, and water quality monitoring.	Council completed its annual program of on ground works of sediment removal from waterways, maintenance of gross pollutant traps, removal of aquatic weeds, and on ground regeneration works within riparian zones. In 16/17, Council also undertook water quality monitoring at Scarborough Ponds, Bado Berong Creek and Sir Joseph Banks Pond to identify and manage priority environmental issues. In addition, Council completed assessment for the Bardwell Creek catchment (largest tributary into Wolli Creek) to identify potential type and location of water sensitive urban design devices as well as work with Sydney Water to investigate opportunities to improve the Muddy Creek riparian zone through a naturalisation program.

CODE	ACTION	ANNUAL TARGET	PERFORMANCE OF 6 MONTHS	ANNUAL ACHIEVEMENTS
2.1.1.B.7	Advocate for State agencies to develop plans to repair/stabilise river banks and beach nourishment.	No milestone scheduled.	Ongoing discussions and communication with the NSW Government regarding beach erosion and nourishment.	Continued work on review of effectiveness of groynes in Botany Bay.
4.D.2	Implement policy for on-site water quality devices.	-	To be reconsidered as part of Operational Plan 2017/18.	To be reconsidered as part of Operational Plan 2017/18.
4.D.3	Manage and enforce stormwater pollution incidents.	-	Nature of enforcement action dependent on severity of offence.	Nature of enforcement action dependent on severity of offence.
4.D.4	Review and update the internal sustainable action plan.	-	To be reconsidered as part of Operational Plan 2017/18.	To be reconsidered as part of Operational Plan 2017/18.





Thriving Natural Habitats

MEASURE	RESULT
Community Survey, increasing satisfaction with the management of the risk of sea	Performance gap: 0.75
level rise and the impact of climate change (baseline 2012) (Bayside/Rockdale).	Moderate change since 2013, increased by 0.35.
Council Statistics, Council's use of water and energy from its major facilities	2015/16 was Council's second lowest energy consuming year in the past
continues to decrease (baseline 2010) (Bayside/Botany).	decade at 9,102 Giga Joules (electricity and gas). In 2014/15, Council consumed
	8,441 GJ of energy, with the average for the previous nine years at around
	14,000 GJ/year. The closure of the Town Hall, pool and decommissioning of
	the finance building are the main reasons for lower energy consumption during
	the past two years. The re-opening of the Town Hall and construction of the
	Rockdale Library are largely the reasons for increased energy consumption in
	2015/16 from 2014/15.
	Council's water consumption for 2015/16 was 98,508 kL compared to 108,000
	kL in 2014/15 with an average of 99,000 kL a year for the previous nine years

CODE	ACTION	ANNUAL TARGET	PERFORMANCE OF 6 MONTHS	ANNUAL ACHIEVEMENTS
2.1.1.A.3	Implement Priority Species Management Plan.	Key priority species management commenced.	Council implemented Grey- headed Flying-fox management plan on-ground works to protect priority species habitat, as well as Council and community education programs to raise awareness of their importance.	Council finalised the priority species management plan, extended area of works to protect Grey-headed Flying-fox habitat, hosted community education events to highlight importance of priority fauna species, placed conditions on Council's dunal and coastal restoration works and provided comments on development applications to protect green and golden bell frogs.
4.B.1	Identify and protect local populations of threatened species.	-	To be reconsidered as part of Operational Plan 2017/18.	Council has identified sightings of threatened species across Bayside LGA and placed them onto Council's GIS mapping system. This will allow the information to be taken into consideration for development applications and Council activities.
4.B.3	Manage a Bushland regeneration program.	-	Bush regeneration works at Sir Joseph Banks Park were completed in July 2016.	Council was successful in obtaining funding from the Environmental Protection Authority to implement a 3 year environmental restoration project at Sir Joseph Banks Park. Stage 1 of this project has involved the completion of bush regeneration and weed control activities in Eastern Suburbs Banksia Scrub and Freshwater Wetlands (Endangered Ecological Communities). Expressions of Interest have been sought from the local community to form a Bushcare group at the site.

Environmental Management

CODE	ACTION	ANNUAL TARGET	PERFORMANCE OF 6 MONTHS	ANNUAL ACHIEVEMENTS
2.1.1.A.4	Complete constraints opportunities analysis for integrated water management strategy.	Completed.	Priority water focused issues were identified as well as benefits, key staff and the timeline for developing strategy.	Council has commenced the development of a Bayside Council Water Management Strategy including hosting staff workshops on water management issues. Through this process staff have identified potentials goals, objectives, process, constraints and opportunities in developing a water management strategy.
2.1.1.B.8	Implement the Stormwater Drainage Program.	Refer to CPP46 & CPP47.	Ongoing program.	 Cahill Park - reconstruction of headwall and flexible outlet foreshore to Cahill Park. Installation of tide flaps at Marsh Street. Small repair to Kookaburra Lane, Kingsgrove.
2.1.1.B.9	Maintain Stormwater Quality Improvement Devices (SQIDS).	Refer to CPP48.	The stormwater quality improvement devices include Trash Racks, Litter Nets, Gross Pollutant Traps and Silt Traps. These were inspected and cleaned on a quarterly schedule. Creek maintenance was carried out monthly, and drainage pits were cleaned based on daily run sheets.	The stormwater quality improvement devices include Trash Racks, Litter Nets, Gross Pollutant Traps and Silt Traps. These were inspected and cleaned on a quarterly schedule. Creek maintenance inspections were carried out monthly, and cleaned according to need.

CODE	ACTION	ANNUAL TARGET	PERFORMANCE OF 6 MONTHS	ANNUAL ACHIEVEMENTS
2.1.2.A.1	Plan for the effects of climate change on the floodplain with the Floodplain Management Committee.	Community engagement undertaken.	Floodplain Management Committee did not meet in July - December 2016 and will not meet again until after the Council elections in September 2017.	Floodplain Management Committee did not meet in July - December 2016 and will not meet again until after the Council elections in September 2017. The Birds Gully and Bunnerong Road Floodplain Management Committee was recently formed by Randwick City Council, with Bayside Council also being represented due to approximately 20% of the catchment being within Bayside LGA. The Flood Study, which has been substantially commenced, will include potential impacts of climate change. It is anticipated that climate change will also be modelled with all flood studies within Bayside Council once the Committee is formed post September 2017.
4.B.5	Assess the impact of proposed development on the natural environment.	No milestone scheduled.	Development Applications were referred to Council's Landscape Architect and Engineer as required.	Development Applications are referred to Council's Landscape Architect and Engineer as required.
4.B.6	Undertake enforcement proceedings for breaches under the relevant legislation.	No milestone scheduled.	Enforcement action was undertaken as required and based on the gravity of the offence.	Enforcement action was undertaken as required and based on the gravity of the offence.
4.C.1	Maintain the contaminated land management and recording system through the development process.	No milestone scheduled.	Contaminated land database updated regularly as new Site Audit Statements (SAS) received by Council. Assessment of contaminated land reports and SASs completed for relevant Development Applications and council projects.	Contaminated land database updated regularly as new Site Audit Statements (SAS) received by Council. Assessment of contaminated land reports and SAS's completed for relevant DA's and Council projects.

COD	E ACTION	ANNUAL TARGET	PERFORMANCE OF 6 MONTHS	ANNUAL ACHIEVEMENTS
4.D	Undertake upgrade of stormwater infrastructure.	No milestone scheduled.	Ongoing program.	 Botany Bay Foreshore Flood Study was completed. Flood study for Birds Gully and Bunnerong Creek was commenced; Flood Risk management Study and Plans were substantially advanced for Springvale Drain and Floodvale Drain Flood Risk Management Study and Mascot, Eastlakes, Rosebery Risk Management Plan and Mitigation Strategy. Completed infrastructure projects include: Isaac Smith Street, Daceyville; Park Parade and Firmstone Reserve Pagewood; Aylesbury Street, Botany; Sutherland Street, Botany. Designs completed for Edgehill Street, Botany in conjunction with adjacent development. Design completed for Bronti and Beresford Strets, Mascot. Oversight of implementation by Sydney Water of drainage in Astrolabe Park, Daceyville.
4.E	1 Manage and improve the environmental performance of	No milestone scheduled.	All fleet procured during the first 6 months met all environmental	All fleet procured met relevant environmental standards.
	Council's fleet.		standards.	

••

CODE	ACTION	ANNUAL TARGET	PERFORMANCE OF 6 MONTHS	ANNUAL ACHIEVEMENTS
4.E.2	Promote initiatives by State Government agencies aimed at renewable and energy efficiency technologies and practices.	No milestone scheduled.	The following initiatives were undertaken and/or promoted: Recycling calendar and guide with magnet - 18,000; Regional Illegal Dumping (RID) Squad participation; Participation in SSROC's Multi-Unit Dwelling recycling improvements program; Participation in The Bower Reuse program; Electronics/metals/mattress/ greenwaste etc. drop-off days x 8 events.	In addition to Council's participation in SSROC Renewable Energy Master Plan the following initiatives were undertaken and/or promoted: • Recycling calendar and guide with magnet – 18,000; • Regional Illegal Dumping (RID) Squad participation; • Participation in SSROC's Multi Unit Dwelling recycling improvements program; • Participation in The Bower Reuse program; • Electronics/metals/mattress/greenwaste/etc drop-off days x 16 events.
5.C.3	Undertake stormwater drainage and pit cleaning.	No milestone scheduled.	Council undertook stormwater drainage and pit cleaning as scheduled.	Stormwater drainage and pit cleaning as scheduled continued to be undertaken.

Sustainable and Energy Efficient Practices

CODE	ACTION	ANNUAL TARGET	PERFORMANCE OF 6 MONTHS	ANNUAL ACHIEVEMENTS
1.1.2.A.1	Program and undertake interactive recycling education programs at 23 schools and 6 community events p.a.	6 events and 23 schools completed.	Bayside Council is on track to achieve this action plan for 2016/17.	Bayside Council has delivered a variety of waste education presentations and program to schools, businesses and the community in 2016/17. This included avoidance, re-use, recycling and recovery workshops. This was conducted by Council Education Officers in partnership with Keep Australia Beautiful, utilising Council's interactive solar powered sustainability trailer.
1.1.2.C.4	Seek funding through the NSW Environment Protection Authority's 'Waste Less, Recycle More' Waste and Resource Recovery Initiative to develop a regional illegal dumping campaign.	Regional illegal dumping campaign implemented.	On target to spend the remaining funds assigned for special waste and cleansing projects under this scheme, including an illegal dumping campaign.	Council is concluding the project rollout of EPA projects between 2014 - 2017. These projects include a regional illegal dumping campaign utilising resources from the Regional Illegal Dumping (RID) squad to assist Council in identifying, investigating, prosecuting and minimising incidents of illegal dumping within the local government area.
2.1.1.B.1	Implement community sustainability program with participating Councils.	20 community events completed.	13 sustainability community events were held from August - January. A total of 342 community members attended these events.	30 Bayside Council sustainability community events were held in 2016/17. A total of 570

CODE	ACTION	ANNUAL TARGET	PERFORMANCE OF 6 MONTHS	ANNUAL ACHIEVEMENTS
2.1.1.B.2	Develop user-friendly community resources to inform and educate the community on key local environmental issues.	Environment section of the website upgrade completed.	Website wording and photographs finalised for an environmental page. Promotional and educational materials developed including multi lingual DL flyers; A4 posters; banner and tear drop flags for promotional displays. Additionally Council joined Macquarie University's Habitat Stepping Stones program and rebadged and printed flyers for Bayside residents and other resources were produced to inform the community about local environmental issues.	Throughout 2016/17, in addition to community events Council utilised youtube videos (e.g. bat fly out picnic), web pages (e.g. Landing Lights restoration), newsletters (e.g. Environews), Facebook posts (e.g. Bushcare work days and National Tree Day), media releases (e.g. received environmental grants and Aquatic weed control program) and print material (e.g. Wild Things and Bushcare volunteer program) to engage and educate the community on key environmental issues.
2.1.2.A.2	Installation of energy efficiency and renewable energy initiatives identified in Council's Energy savings.	Refer to CPP37.	A 22.88 kW solar panel array was installed on the mechanics shed at the Bexley depot outputting about 38,205kWh per year resulting in savings of approximately \$2,000 annually and reducing greenhouse gases by about 45 tonnes annually. Replacement of inefficient high bay mercury vapour lighting with efficient LED lights in the mechanics shed and other workshops commenced and is anticipated to be completed by end April 2017.	In 2016/17, Council installed a solar system at Bexley Depot which will generate approximately 38,000 kwh electricity each year, about 30% of the electricity used by the mechanic shed and will prevent approximately 40,000 kilograms of greenhouse gas emissions each year. In addition, Council has replaced 11 mercury vapour lights in the mechanics shed with LEDs. This will reduce the power consumption from the lights by 50%. Council has also replaced fluorescent lighting within Council's Administration Office at Rockdale with LEDs. LEDs generate less heat and use less energy than conventional fluorescents and have longer life spans.

CODE	ACTION	ANNUAL TARGET	PERFORMANCE OF 6 MONTHS	ANNUAL ACHIEVEMENTS
2.3.2.B.1	Coordinate integration of energy conservation and water saving opportunities into City Plan projects.	No milestone scheduled.	Funding was allocated through Council's City Project program to improve energy efficiency of Council's facilities. This funding was allocated to install solar panels and upgrade lighting at the Rockdale depot. The solar installation was completed in December 2016.	Funding was allocated through Council's City Project program to improve energy efficiency of Council's facilities. This funding was allocated to install solar panels and upgrade lighting at the Rockdale depot and administration building. Council also identified priority energy and water efficiency projects for implementation in 2017-2018.
2.3.2.B.2	Monitor Council's energy and water usage for all of its sites.	Outcomes reported to Executive.	Within the 6 month period Council consumed 1,100 MW of electricity which is a minor increase compared to the previous 6 months. Council's gas consumption over this same period was 1,149 MJ similar to the last 6 month period. Council's significant reduction in gas usage over the last few years has been due to the closure of Bexley Pool. With its reopening in January 2017, gas consumption at this site will increase. Water consumption for the last 6 months (47,091 kL) was lower than the previous 6 months (59,902 kL).	Within the 12 month period Bayside Council consumed 5 GWh of electricity which is a minor increase on the previous 12 months. Council's gas consumption over this same period 165GJ was over 69% down on the last 12 months due to the closure of the Bexley Pool. This was reopened on 26 January 2017. Water consumption for the last 12 months was 169,000 kL which is marginally up 9% from 2015/16.

CODE	ACTION	ANNUAL TARGET	PERFORMANCE OF 6 MONTHS	ANNUAL ACHIEVEMENTS
2.3.2.B.3	Implement key priorities of the Regional Renewable Energy Master Plan for Southern Sydney Councils.	Local launch of 'Our Solar Future' website.	SSROC completed the procurement process for the second project within the Renewable Energy Master Plan 'establish a community energy services organisation'. Positive Charge won the tender to provide the service. The core component of the ESO contract includes provision of the Our Solar Future website and social channels, a regional marketing campaign, establishment of an Our Solar Future Helpline, Licensing of the Ecological app., procurement of suppliers for the Our Solar Future website and regional reporting. The ESO is expected to begin operation in 2017.	SSROC completed the procurement process for the second project within the Renewable Energy Master Plan 'establish a community energy services organisation'. Positive Charge won the tender to provide the service. The core component of the ESO contract includes provision of the Our Solar Future website and social channels, a regional marketing campaign, establishment of an Our Solar Future Helpline, Licensing of the Ecological app., procurement of suppliers for the Our Solar Future website and regional reporting. Our Energy Future was launched and the ESO began operation in June 2017.

>>

CODE	ACTION	ANNUAL TARGET	PERFORMANCE OF 6 MONTHS	ANNUAL ACHIEVEMENTS
4.A.1	Incorporate environmentally sustainable design elements into capital works undertaken by Council.		Achievements: 1. Firmstone Reserve, Pagewood - Infiltration Basin, Improving flooding issues local area, temporary storage surplus rain water and a new irrigation system. 2. Aylesbury Street, Botany Drainage Upgrade Work. Improving local flooding issue, 3. Maloney Street, Tramway, Hollingsheld Street, Mascot Shopping Centre and Botany Shopping Centre Streetscape upgrade work. 4. Booralee Park Amenities, Rainwater Tank and Solar Power, energy efficient lighting and natural ventilation. 5. Mascot Childcare Centre: new skylights and insulation installed. New synthetic turf to minimise water use.	 Achievements: Firmstone Reserve, Pagewood - Infiltration Basin, Improving flooding issues local area, temporary storage surplus rain water and a new irrigation system. Aylesbury Street, Botany Drainage Upgrade Work. Improving local flooding issue, Maloney Street, Tramway, Hollingsheld Street, Mascot Shopping Centre and Botany Shopping Centre Streetscape upgrade work. Booralee Park Amenities, Rainwater Tank and Solar Power, energy efficient lighting and natural ventilation. Mascot Childcare Centre: new skylights and insulation installed. New synthetic turf to minimise water use.
4.F.1	Provide information and support to local schools, businesses, community groups and the wider community to adopt sustainable practices.		Provision of the Compost Revolution education campaign under a grant funded by SSROC. Provision of multilingual online worm farming and composting education modules, and 50% discounted worm farms and compost bins for council residents. Maintenance of the Sustainable Botany Bay webpage hosted by Natural Strategies. Maintenance of council website information and notification of upcoming environmental and sustainability events.	Provision of the Compost Revolution education campaign under a grant funded by SSROC. Provision of multilingual online worm farming and composting education modules, and 50% discounted worm farms and compost bins for council residents. Maintenance of the Sustainable Botany Bay webpage hosted by Natural Strategies. Maintenance of Council website information and notification of upcoming environmental and sustainability events. Adoption of the Community Gardens Policy and 2 applications received.

"Trusted,
Effective and
Informed
Leadership"

Snapshot on Performance:

We value and model strong and ethical governance that is professional, transparent and accountable and are committed to meaningful community engagement which is reflected in our planning and decision making processes.

Some of the achievements for Bayside Council during the 2016/2017 financial year included:

- ▶ Establishing a Transition Implementation Plan to oversee the development and implementation of all policies and processes to facilitate the merger of City of Botany Bay and Rockdale City Councils. This included a Recruitement Policy to manage the staffing of the new organisation. As a result Bayside Council experienced industrial harmony during this period of substantial change and upheaval.
- Progressing the smooth transition of Bayside Council following amalgamation through fortnightly meetings between the Administrator, General Manager, Department of Premier and Cabinet and Office of Local Government NSW.
- Harmonising of Council policies post amalgamation across the organisation to ensure continuity and accountability.

- ▶ Continuing Council's on line presence through the creation of a Bayside website on day one after Proclamation and monitoring of associated social media platforms. Council has commenced the process of building the new Bayside Council website which will improve accessibility, useability and content. The new website will be launched at the end of September 2017.
- ▶ Branding of the new Bayside Council through a community logo Competition. Over 1,700 people visited the page to comment or vote on the logo designs.
- Ongoing communication with the community through paid weekly columns / advertising space in the regionally based Southern Courier and the St George Leader newspapers and distribution of three Council community newsletters (Summer, Autumn, Winter) across Bayside local government area.
- ▶ Informing and engaging the community through a range of strategies including online and face to face methods. This year, 23 projects were posted on Council's `Have Your Say' page for comment and feedback resulting in 1,923 direct responses from the community. In addition, consultations were held with people with disability in focus group sessions, face to face interviews and telephone interviews as part of the Disability Inclusion Action Plan.

- ▶ Holding a `State of the City' community forum with the Administrator, and senior staff. Over 100 community members attended the forum to hear about Council's progress post amalgamation and to ask the panel of senior staff direct questions in a moderated Q and A session:
- ▶ Proudly implementing Human Resource strategies such as the `Student Engineer and Planner Program' and our partnership with "Friendly Nation" which assists recently arrived Syrian refugees. These NSW wide initiatives provided additional employment opportunities to our community.

Developing a Customer Service Strategy that harmonises the criteria for excellence in customer service across Bayside Council.

The Operational Plan for Bayside Council incorporates a number of the Operational Plan actions for the former City of Botany Bay and Rockdale City Councils.

For ease of identification a colour code text for results on measures has been utilised:

Rockdale: **ORANGE**

Botany: **BLUE**Bayside: **GREEN**



An Engaged and Informed Community

MEASURE	RESULT
Community Survey, increasing community satisfaction with Council's community engagement and opportunities for participation (baseline 2012) (Bayside/Rockdale).	Performance gap: 0.58 Moderate change since 2013, increased by 0.38.
Increasing proportion of the former Rockdale City Council community who feel they have a say on important issues, including hard to reach groups (baseline 2013) (Bayside/Rockdale).	53% of residents agree or strongly agree that Council provides opportunities for residents to have a say on important issues (set as baseline).
Council Statistics, increased participation in stakeholder engagement from the former Rockdale City community including hard to reach groups (Bayside).	23 projects were posted on Council's `Have Your Say' page resulting in 1,923 direct responses from the community. Council also conducted 2 public forums with a total 140 participants in attendance and a series of interviews and focus group sessions with people with disability and their carers.
Increase in transactions undertaken through interactive technologies (Bayside/Rockdale).	Transaction data unavailable.
Community Survey, increasing proportion of the former City of Rockdale community who feel they have a say on important issues, including hard to reach groups (baseline 2013) (Bayside/Rockdale).	53% of residents agree or strongly agree that Council provides opportunities for residents to have a say on important issues (set as baseline).



CODE	ACTION	ANNUAL TARGET	PERFORMANCE OF 6 MONTHS	ANNUAL ACHIEVEMENTS
4.1.1.A.2	Implement a range of methods to engage the community.	100% of all engagement projects delivered in accordance with Council's Community Engagement Policy.	Council continued to offer a range of opportunities for the community to engage, including on-line and face-to-face engagement. The 'Have Your Say' online engagement portal was upgraded, offering increased engagement capabilities for residents.	Council engages the community through on and off-line engagement activities and delivers best practice engagement opportunities in accordance with Council's Community Engagement Policy.
4.1.1.A.3	Continue to develop and maintain the 'Talking Rockdale' Community Panel.	Achieve and maintain Panel membership of 250 Panel member(s) participate in 70% of Council engagement activities.	The Talking Rockdale panel has been developed and will be relaunched as the Talking Bayside panel early in 2017.	1,318 community members are registered on the Bayside Council Have Your Say site. These community members engage with Council in a range of ways – providing comments on posted items, completing surveys and attending face to face consultation.
4.1.2.A.1	Implement a range of methods to engage the community.	100% of all engagement projects delivered in accordance with Council's Community Engagement Policy.	Council continued to provide a range of opportunities for the community to engage, and implemented a significant upgrade of our on-line 'Have Your Say' engagement platform.	Council continues to deliver a high standard of community engagement, with staff briefed on the requirements of Council's Community Engagement Policy.
4.1.2.A.2	Undertake responsive and accountable Integrated Planning and Reporting to deliver the community vision and needs.	All IP&R post amalgamation requirements met.	Council began the process of harmonising its reporting processes in line with changes to Integrated Planning and Reporting requirements to ensure delivery of Council's End of Term report and Operational Plans.	This report represents the first year of harmonised Operational Plan reporting, as required by the Local Government Act.
4.1.2.A.3	Hold 6 monthly Rockdale Mayoral Community Forums.	September 2016 Forum held and March 2017 Forum held.	No Mayoral forum held due to amalgamation. These will be replaced by Administrator Forums in 2017.	A successful State of the City community forum was held, with the Administrator and senior staff. Over 100 residents attended the forum to hear about Council's progress post amalgamation and to ask the panel of senior staff direct questions in a moderated Q and A session.

CODE	ACTION	ANNUAL TARGET	PERFORMANCE OF 6 MONTHS	ANNUAL ACHIEVEMENTS
4.1.2.A.4	Inform the community and stakeholders about Council business, news and activities via multimedia channels.	No milestone scheduled.	The diverse range of events coupled with the community and government agency partnerships are well represented in the Events Calendar and in line with this strategy.	The diverse range of events coupled with the community and government agency partnerships are well represented in the Events Calendar and in line with this strategy. Council events are an opportunity to engage and inform the community about policies, issues and services. Staff are available at each event, together with appropriate promotional or information material, surveys and feedback forms.
4.3.1.B.1	Implement adopted Information Communication Technology Strategy and Action Plans.	Refer to CPP01.	New Information Communication Technology Strategy and action plans under development.	New Information Communication Technology Strategy and action plans under development.
1.A.4	Produce key Council publications and communication such as community calendar, information pages in local press, quarterly bulletin and other promotional materials, ensuring the Community is provided with prompt and effective media liaison.	-	Publications and communications included a weekly column in the regionally based Southern Courier newspaper. Other publications include a quarterly newsletter and a variety of promotional material.	Publications and Communications included a weekly column or advertising space in the regionally based Southern Courier and the St George Leader newspapers. Council also distributes regular Media Releases, averaging two to three each week, to the local media. Other publications include a quarterly newsletter and a variety of promotional material. Since Proclamation, Bayside Council has distributed three newsletters across the LGA - Summer, Autumn and Winter. Council as advertises or letterboxes residents to keep them informed of events occurring in the community such as A Taste of Mascot or Carols by the Sea.
1.A.5	Undertake community surveys on a range of issues and services across Council's departments.	-	Community surveys undertaken where appropriate. Post amalgamation community satisfaction survey undertaken on behalf of Department of Premier and Cabinet.	Community surveys undertaken where appropriate. Post amalgamation community satisfaction survey undertaken on behalf of Department of Premier and Cabinet.

CODE	ACTION	ANNUAL TARGET	PERFORMANCE OF 6 MONTHS	ANNUAL ACHIEVEMENTS
5.A.1	Prepare and produce key documents in alternative formats and community languages.	-	Printed Council material, including booklets, brochures, flyers address the various community languages and indicate where to find further interpreter assistance.	Printed Council material including booklets, brochures, flyers address the various community languages and indicate where to find further interpreter assistance.
5.A.2	Maintain and improve Council's corporate image through branding and marketing.	-	Branding achieved through our Flags program, Events Calendar, Newsletters, social media platforms including Facebook and Twitter, flyers and both broadsheet and some main stream news items continued to ensure that we maintained a positive image in the community.	Branding achieved through our Flags programme, Events Calendar, Newsletters, social media platforms, including Facebook and twitter, flyers and both broadsheet and some main stream news items continued to ensure that we maintained a positive image in the community.
5.A.3	Provide active, current and accessible on line presence through Councils Website.	-	A dedicated webmaster coupled with monitoring of our website and associated social media platforms, ensured that we continued to have a presence in this medium.	A dedicated Webmaster coupled with monitoring of our website and associated social media platforms, ensured that we continued to have a presence in this medium. Council has begun the process of building a Bayside Council website improving accessibility, useability and content.

Supporting Local Democracy

MEASURE	RESULT	
Community Survey, increasing community satisfaction with Council's advocacy role to benefit the community (baseline 2012) (Bayside/Rockdale).	Performance gap: 0.70 Minimal change since 2013, increased by 0.13.	
,	66% of residents were very satisfied or satisfied with the way their contact with customer service was handled, decreased by 7% in satisfaction since 2013.	

CODE	ACTION	ANNUAL TARGET	PERFORMANCE OF 6 MONTHS	ANNUAL ACHIEVEMENTS
4.2.1.A.1	Council takes a leadership role in advocating and lobbying on issues relevant to the area and the community.	No milestone scheduled.	Identification of issues relevant to the area currently progressing for the region.	The Administrator and General Manager continued to contribute and participate in fortnightly meetings with the Department of Premier and Cabinet and Office of Local Government NSW to progress transition for the new Council. Other State Government agencies meet regularly with Council stakeholders include Roads and Maritime Services for traffic management across the local government area. Further, ongoing meetings to administer and manage the contract with Sydney Airport Limited.
4.2.1.A.2	Investigate and implement avenues to promote active participation of residents in local democracy.	Participation Program implemented.	Council continues to advocate for the local government area through participation in regional and state wide organisations such as SSROC.	Council continues to advocate for the local government area through participation in regional and state wide organisations such as SSROC.
4.2.1.A.3	Conduct Civics training with local primary and high schools.	3 primary and 3 secondary schools participating per year.	Civics training conducted at 6 primary schools.	Civics training delivered to 6 schools resulting in over 500 students engaged in Civics Education.

CODE	ACTION	ANNUAL TARGET	PERFORMANCE OF 6 MONTHS	ANNUAL ACHIEVEMENTS
4.2.1.B.1	Participate in regional initiatives through SSROC and lobby on behalf of Council at State and Federal forums.	New contracts established for the new Council (post amalgamation) - Active participation at GM SSROC Forums.	Continued attendance and active participation at General Manager SSROC forums.	During the period, attendance recorded at SSROC Ordinary Meetings included GM former Rockdale 2/2 GM former Botany 2/2 and then GM Bayside 5/5; Councillors former Rockdale 1 Meeting with 2 Attendees; Councillors former Botany 1 Meeting with 3 Attendees; Administrator Bayside attended 3 meetings including the SSROC Facilitated Workshop on 16 March 2017 at City of Sydney. This was not an Ordinary Meeting but Delegates were invited to attend with matters discussed including SSROC Future Models and District Planning.
4.3.1.A.3	Provide Executive Services to support Councillors in their decision-making.	21 meetings held.	Support provided for 7 meetings of the former Rockdale City Council, 4 meetings of the former City of Botany Bay Council, and 4 meetings of Bayside Council, in addition to other advisory committee meetings.	Support provided for 7 meetings of the former Rockdale City Council, 4 meetings of the former City of Botany Bay Council, and 11 meetings of Bayside Council, in addition to other advisory committee meetings, Audit and Risk Committee and the Bayside Planning Panel.
4.3.1.A.4	Support March 2017 Local Government elections.	 Councillor Induction program delivered. Co-ordinate with NSW Electoral Commission on electoral requirements. 	The Local Government elections have been deferred to 9 September 2017 and the plan has been recast to the new election date.	The NSW Electoral Commission is undertaking the local government elections of 9 September 2017 and Council has met all its current statutory responsibilities for the election process.
1.B.02	Implement a Councillor training and development program.	Councillor Induction program delivered.	The Local Government Elections have been deferred to 9 September 2017. A training and development program will be implemented in 2017/18.	A Councillor Induction Program has been agreed and being developed in conjunction with OLG and other industry specialists.
1.B.31	Promote open and transparent government (GIPA).	-	Formal and informal access to information requests are processed within agreed timeframes.	Formal and informal access to information requests are processed within agreed timeframes.

Ethical Governance

MEASURE	RESULT
Community Survey, increasing proportion of the former City of Rockdale community who feel they have a say on important issues, including hard to reach groups (baseline 2013) (Bayside/Rockdale).	53% of residents agree or strongly agree that Council provides opportunities for residents to have a say on important issues (set as baseline).
Increasing community satisfaction with the transparency and accountability of Council activities (baseline 2012) (Bayside/Rockdale).	Transparent and Accountable Performance gap: 1.36 Minimal change since 2013, increased by 0.16.
Increasing community satisfaction with Council reporting to the community on Council activities, services and facilities (baseline 2012) (Bayside/Rockdale).	Reporting to the Community Performance gap: 1.02 Minimal change since 2013, increased by 0.13.
Community Survey, increasing community satisfaction with the transparency and accountability of Council's activities (baseline 2012) (Bayside/Rockdale).	Performance gap: 1.36 Minimal change since 2013, increased by 0.16.



CODE	ACTION	ANNUAL TARGET	PERFORMANCE OF 6 MONTHS	ANNUAL ACHIEVEMENTS
4.1.1.A.1	Report to Community Development & Safety Advisory Committee to ensure high standards are maintained.	4 reports.	Council continued to support and report to the Community Development & Safety Advisory Committee until all Advisory Committees were dissolved post amalgamation.	Council continued to support and report to the Community Development & Safety Advisory Committee until all Advisory Committees were dissolved post amalgamation.
4.3.1.A.1	Key governance policies reviewed and updated as necessary.	Risk Management Policy and Strategy reviewed.	Five governance policies harmonised and adopted.	A total of 12 governance policies have been harmonised and adopted for the year. Policy harmonized and project developed.
4.4.3.A.1	Review Enterprise Risk Management Policy, strategies and action plans.	Review completed.	Harmonisation of the Risk Management Policy and Strategy underway.	Risk Management Policy and Strategy endorsed by the Risk and Audit Committee and adopted by the Council.
4.4.3.A.2	Undertake risk analysis for all key business services and implement relevant action plans.	4 quarterly reviews.	Risk analysis and action plans were completed for all key business services in former Rockdale City Council and will be assessed for implementation across Bayside Council.	Draft Strategic Risk Register developed and to be further reviewed by the Executive Committee.
1.A.1	Provide access to legislative and industry information to the Community and Council via Intranet and Internet facilities.	-	Statutory and other information proactively posted on the websites of the former councils and the interim Bayside Council website.	Statutory and other information proactively posted on the websites of the former councils and the interim Bayside Council website.
1.A.2	Represent the community at civic and ceremonial events.	-	Council delivered an extensive events program including cultural activities, workshops and Citizenship Ceremonies.	Council delivered an extensive events program including cultural activities, workshops and Citizenship Ceremonies.
1.A.3	Participate and support SSROC, Local Government Association, Metropool and other industry bodies to advocate on behalf of the industry and the region.	-	Continued to support the local government industry by attending SSROC, Local Government Associations, and Metropool meetings.	Continued to support the local government industry by attending SSROC, Local Government Associations, and Civic Risk Mutual (formerly Metropool) meetings.

CODE	ACTION	ANNUAL TARGET	PERFORMANCE OF 6 MONTHS	ANNUAL ACHIEVEMENTS
1.A.6	Maintain social media platforms to ensure maximum community engagement and feedback.	-	Council continued to monitor and update information on our social media platforms.	Council continued to monitor and update information on our social media platforms, as a means of engaging with community, distributing information and getting community feedback.
1.B.01	Develop and implement Councils Fit for the Future Proposal Improvement Plan.	-	Council's Fit for the Future Proposal Improvement Plan was developed and informs the Transition Implementation Plan.	Project responsibility distributed.
1.B.05	Implement Council's Integrated Planning and Reporting Framework.	-	Council continues to report progress against current Operational Plans.	Council continues to report progress against current Operational Plans.
1.B.06	Review Council's public land property portfolio.	-	To be reconsidered as part of 2017/18 Operational Plan for Bayside Council.	Currently working with internal stakeholders on the Property strategy, which will be a subset of the Councils Asset Management Strategy Project.
1.B.16	Review and implement delegations of Council to enable improved processes for decision making within a governance framework.	-	Delegations have been reviewed and are being aligned across Bayside Council.	Delegations have been reviewed and aligned across Bayside Council.
1.B.19	Regular review of existing Council policies and prepare and develop new policies as required.	-	Five key governance policies reviewed and adopted by Council.	A total of 12 governance policies have been harmonised and adopted for the year.
1.B.26	Carry out audit of Development Application customer reference codes to ensure consistency across all record platforms.	-	Development Application numbering has been reviewed and aligned between Bayside East and West so that no confusion between numbering systems occurs from 1 January 2017.	Development Application numbering has been reviewed and aligned between Bayside East and West so that no confusion between numbering systems occurs from 1 January 2017.
3.F.1	Support Botany Bay Business Enterprise Centre (BBEC).	-	Continued to support Business Enterprise Centre and develop networking opportunities with local businesses.	Continued to support Business Enterprise Centre and develop networking opportunities with local businesses.
3.F.2	Implement Economic Strategy.	-	To be reconsidered as part of Operational Plan 2017/18.	To be reconsidered as part of Operational Plan 2017/18.

Strong Financial Management

MEASURE	RESULT
Audited Accounts, Council meets or exceeds Local Government Industry targets in terms of the level of debt, liquidity, and working capital (Bayside).	The former Rockdale City Council exceeded industry targets in terms of debt, liquidity and working capital. An audited financial statement 2015/16 for Bayside Council as a whole will not be available till December 2017. No financial statement was available for the former Botany Council.
External Auditor rates the Council as satisfactory (Bayside).	External Auditor rates the Council as satisfactory. An audited financial statement 2015/16 for Bayside Council as a whole will not be available till December 2017.
Community Survey, increasing Satisfaction with Council's financial management (baseline 2012) (Bayside/Rockdale).	Performance gap: 1.45 Minimal change since 2013, increased by 0.17.

CODE	ACTION	ANNUAL TARGET	PERFORMANCE OF 6 MONTHS	ANNUAL ACHIEVEMENTS
4.3.1.A.2	Conduct and report on four internal audits.	4 audits completed.	Two internal audit undertaken.	Internal Audit Program restructured during transition period and four health checks identified to be undertaken. Each health check at various stages of completion.
4.4.1.A.1	Review and update the Long Term Financial Plan.	LTFP adopted.	To be reconsidered as part of Operational Plan 2017/18.	The Long Term Financial Plan has not been updated. A revised long term financial plan will be developed in conjunction with the new Community Strategic Plan for Bayside Council.
4.4.1.A.2	Coordinate the implementation of Council's Productivity and Savings Program.	Program completed and implemented.	Ongoing program.	Ongoing program with quarterly reporting to the Office of Local Government.
4.4.1.A.3	Council's Investment Strategy Working Group (ISWG) investigate property portfolio opportunities to improve financial sustainability and service delivery.	community services) directly	Investment Strategy Working Group to recommence post September 2017.	Investment Strategy Working Group to recommence post September 2017.

CODE	ACTION	ANNUAL TARGET	PERFORMANCE OF 6 MONTHS	ANNUAL ACHIEVEMENTS
	Develop and coordinate the implementation of the Service Review Framework for the new council including the development of detailed service plans.	Service Review Methodology adopted.	Service Review Framework scheduled mid-2017.	Service Review Framework scheduled mid- 2017.
4.4.1.A.5	Prepare 2017/18 and monitor the 2016/17 Operational Budgets.	4 quarterly reports presented to Council 2017/18 Budget adopted.	Combined 2016/17 second quarter Operational Budgets to be reported to February 2017 Council meeting.	2017/18 Budget for Bayside Council adopted by Council on 29 June 2017. 3rd Quarter budget review reported to Council on 10 May 2017. Managers and Executive provided details of operational budgets to 30 June 2017.
1.B.07	Review Council's Investment Policy Strategy having regard for applicable legislative requirements and current investment market conditions.	-	Investment Strategy has been combined as strategy being reviewed for Bayside Council.	Draft combined investment policy has been developed for Bayside Council. To be reviewed independently prior to sending to new Council for adoption.
1.B.08	Review and implement Debt Recovery Policy.	-	Review underway. To be finalised and adopted early 2017.	Draft Bayside Debt Recovery Policy has been developed.
1.B.09	Maintain and review Council's Rating Strategy.	-	For 2016/17, Bayside Council is operating under the rating structures of the former Rockdale City Council and City of Botany Bay as allowed by the amalgamation Proclamation of 9 September 2016. Consolidated documentation for Bayside Council will be developed preserving the former Council's rating structures.	Under the requirements of the proclamation Council's Rating Structures are to remain in place for 4 years and the two structures have been included in the Operational Plan adopted by Council on 29 June 2017.
1.B.11	Ensure accurate processing of creditor payments.	-	Processes were reviewed and creditor payments are being processed accurately.	Interim controls have been put in place until new procedures adopted for Bayside. All creditor payments now being processed in one system (Tech One).

CODE	ACTION	ANNUAL TARGET	PERFORMANCE OF 6 MONTHS	ANNUAL ACHIEVEMENTS
1.B.12	Ensure accurate processing of payroll payment and creditor payments.	-	Payroll is accurate as are creditor payments.	Payroll is accurate as are creditor payments.
1.B.13	Investigate opportunities to increase Council's revenue base.	-	To be reconsidered as part of Operational Plan 2017/18.	Included as part of the 2017/18 Operational Plan for Bayside Council.
1.B.14	Manage quarterly reporting to budget.	-	Combined 2016/17 second quarter Operational Budgets to be reported to February 2017 Council meeting.	All statutory quarterly budget reviews have been completed and reported to Council.
1.B.17	Maintain external and internal audit functions.	-	External audit function maintained with Auditor General appointed to undertake external audit. Internal audit function continuing and new internal audit program developed for transition stage of the new Council.	External audit function maintained with Auditor General appointed to undertake external audit. Internal audit function continuing and internal audit program developed for transition stage of the new Council. Risk & Audit Committee established and meeting.
1.B.18	Prepare Annual Financial Statements: • Annual General Purpose Statements; • Special Purpose Financial Statements; • Special Schedules.	-	All statements for the former Rockdale City Council completed. Draft statements for the former City of Botany Bay Council have been prepared for the Auditor General. Extended deadlines for these statements has been granted.	All statements for the former Rockdale City Council completed. Draft statements for the former Botany City Council have been prepared for the Auditor General. Extended deadlines for these statements has been granted.
3.F.2	Implement Economic Strategy.	-	To be reconsidered as part of Operational Plan 2017/18.	To be reconsidered as part of Operational Plan 2017/18.

Strong Asset Management

MEASURE	RESULT
Community satisfaction increasing with the condition of sporting fields, community buildings, parks and garden, parking facilities, footpaths, local roads and public toilets (baseline 2012) (Bayside/Rockdale).	Sporting Fields, Parks and Gardens Performance gap: 0.69 Minimal change since 2013, increased by 0.02.
	Community Facilities Performance gap: 0.39 Moderate change since 2013, increased by 0.22.
	Parking Facilities Performance gap: 1.52 Minimal change since 2013, increased by 0.14.
	Local Roads Performance gap: 1.55 Moderate change since 2013, increased by 0.27.
	Footpaths Performance gap: 1.26 Minimal change since 2013, increased by 0.01.
	Public Toilets Performance gap: 1.47 Minimal change since 2013, increased by 0.08.
Council Statistics, external insurance claims reported annually to measure the effectiveness of the Risk Action Plans (Bayside).	 A total of 1 insurance claim on ISR policy and 2 claims on public liability for Bayside consolidated. Received a total of 62 validated public liability claims against Bayside Council consolidated.

CODE	ACTION	ANNUAL TARGET	PERFORMANCE OF 6 MONTHS	ANNUAL ACHIEVEMENTS
1.4.1.B.3	Complete the Property and Buildings 2016/17 Special Rate Variation Program.	Refer to CPP40-CPP45.	Buildings on track.	Special Rate variation program progressed.
4.4.2.A.2	Finalise asset specific management plans for critical assets (library, plant and equipment).	Annual review of vehicles completed.	Library Collection Development Plan developed and adopted. The inventory has been completed and the Asset Management Plans are being finalised.	Asset Management Plans for Plant and Equipment have been completed.
4.4.2.A.3	Purchase of medium and heavy Plant.	Refer to CPP31.	Medium and Heavy Plant replacement program is on track to be completed.	Progressing purchase of Medium and Heavy Plant in conjunction with Procurement Division.
4.4.2.A.4	Purchase of light vehicles fleet.	Refer to CPP32.	Light Vehicle replacement on track to be completed.	Progressing purchase of light vehicle fleet in conjunction with Procurement Division.
4.4.2.A.5	Small projects outside the normal sub-programs but related to asset management (e.g. tree pruning for re-sheet program).	Refer to CPP70.	Ongoing program.	Ongoing program.
4.4.2.A.6	Funded through efficiency gains.	Refer to CPP71.	Review of condition of assets being undertaken to develop a program of works.	Review of condition of assets being undertaken to develop a program of works.
4.4.2.A.7	Prepare designs for future Asset Development Projects.	Refer to CPP72.	Ongoing program.	Designs completed for multiple signage projects for interim branding. Completion of mapping for Cook Park foreshore. Several surveys completed for future projects in design program.

CODE	ACTION	ANNUAL TARGET	PERFORMANCE OF 6 MONTHS	ANNUAL ACHIEVEMENTS
1.B.10	Provide procurement services in accordance with industry best practise, legislation and Council policy and procedures.		One Tender was awarded during this period for the refurbishment of Mascot Child Care Centre. Former City of Botany Bay Council participated in the following SSROC procurement contracts: Removal of Illegally dumped asbestos, Ready Mix Concrete, Industrial Footwear, Sodium hypochlorite (Pool Chlorine), Tree Pruning Services and Agricultural products. Contract register and buyers guide maintained. Council's contract information in the register is used in the statutory financial reports.	 Botany. Eastgardens Library and Customer Service Refurbishment. Cahill Park Playground Construction - Stage 1 Works. Scarborough Park Amenities Refurbishment Footpath, Kerb and Gutter and Pram Ramp Works.

Professional Work Environment

MEASURE	RESULT
Council Research, the former Rockdale City Council recognised as an Employer of choice within the industry and community as well as by Council staff through an Internal staff survey (Baseline for staff survey 2011) (Bayside).	Due to amalgamation, Bayside Council was required to report to the Department of Premier and Cabinet. The reporting criterion related to Council as an employer of choice and was as follows: I am committed to the success of Bayside Council; I believe Bayside Council has a positive future.
	A staff survey was conducted in December 2016 based on this criterion. Bayside Council's results were overwhelmingly positive: • 93.2% were committed to the success of Bayside Council, 5.8% were undecided and 1% were not committed. • 83.5% believed Bayside Council has a positive future, 13.9% are undecided and 2.6% did not believe Bayside Council has a positive future.
Council Statistic, reduce the number, lost time hours and severity of lost time injuries. Increase 'Near Miss' reporting all lost time injuries within 2 working days (Bayside).	 Since 2015/2016: 14 Lost Time Injury reports received in 2016/2017, a decrease of 1 since 2015/2016. 83 incidents of `For Report Only' and `Near Miss' reported in 2016/2017, an increase of 58. The increase demonstrates an increase in Work Health & Safety compliance as well as an increase in workforce numbers since amalgamation.



CODE	ACTION	ANNUAL TARGET	PERFORMANCE OF 6 MONTHS	ANNUAL ACHIEVEMENTS
4.4.3.A.3	Action and review Business Continuity plans to ensure Council can recover quickly from an incident or disaster.	1 test undertaken.	Staged approach agreed to development and implementation of a new Business Continuity Plan for Bayside Council.	Crisis Management Plan being formulated and workshops with key staff completed.
4.4.4.A.1	A.1 Develop and implement new Human Resources Strategy. Adopted Human Resource Strategy.		Components of the Human Resources Strategy has been developed including Employee Engagement Strategy and Action Plan and Employee Communication Plan. A transition Human Resources Strategy will developed and implemented to manage to merger that occurred after the proclamat The strategy ensured that Bayside Council not experience industrial unrest.	
4.4.4.B.1	Improve Work Health and Safety (WH&S) systems to provide a safe workplace and strive to create a safety culture. WH&S Environmental Management System implemented. All HR related policies reviewed.		A robust return to work system has been developed and implemented which has achieved savings for Council and the community. A new work health and safety system currently being developed for Baysic Council.	
4.4.4.B.2	Hold quarterly WH&S Committee Meetings to improve Workplace Safety.	4 WH&S Committee Meetings held.	Quarterly Work Health and Safety (WH&S) Committee Meetings are being held. The WH&S Committees of the former Councils have been combined and the first meeting was held very shortly after the amalgamation Proclamation.	Quarterly meetings have been held as a combined Work Health and Safety Committee from the former councils.
4.4.4.B.3	WH&S inspections carried out in accordance with annual schedule.	100% WH&S workplace inspections including contract sites and capital works completed.	The WH&S inspections have been carried out according to schedule.	Inspections have been carried out in accordance with schedule. The schedule is currently being updated to include Bayside Council's different work place locations.
4.4.4.B.4	Annual review of WH&S and Injury Management Manual and WH&S Policy.	Review completed.	The WH&S System, which includes Injury Management Manual and WH&S Policy, is currently under review to take into account the growth of the workforce since the amalgamation Proclamation.	Due to the amalgamation a new WH&S system is being developed and will be implemented. The Injury Management Manual has been reviewed and updated to reflect Bayside Council's current needs.
4.4.4.B.5	Develop emergency plans for all Council sites (excluding the Administration and Depot) sites.	All emergency plans developed adopted by Council.	Priorities shifted towards projects, activities and tasks to ensure a smooth transition towards one new organisation.	Priorities shifted towards projects, activities and tasks to ensure a smooth transition towards one new organisation.

CODE	ACTION	ANNUAL TARGET	PERFORMANCE OF 6 MONTHS	ANNUAL ACHIEVEMENTS	
4.4.4.B.6	Identify and implement strategies to improve workers compensation management. 80 % of injuries reported within 2 business days. All incident reports and claims investigated and notification undertaken within 48 hours.		Workers compensation management, which has substantially improved, is evident in the financial saving that has been achieved to date.	New workers compensation strategies has been developed and implemented which has resulted in financial savings achieved to date.	
1.B.03	Implement staff training and development program.	-	Since the amalgamation Proclamation a Transition Training Plan has been developed and is currently being delivered. This plan ensures on time training for employees to effectively manage the amalgamation process. A Learning and Development plan is currently being developed, including leadership programs, career development programs, on-boarding program and training identified via training needs analysis.	Since the amalgamation Proclamation a Transition Training Plan has been developed and is currently being delivered. This plan ensures on time training for employees to effectively manage the amalgamation process. A Learning and Development plan is currently being developed, including leadership programs, career development programs, on-boarding program and training identified via training needs analysis.	
1.B.20	Maintain and review Code of Conduct in accordance with OLG Guidelines.	-	New Code of Conduct adopted on 14 September 2016.	All staff trained on policy.	
1.B.21			An Enterprise Risk Management system in place and is being harmonised to reflect the new organizational structure. System is in place for the new organization.		
1.B.22	Investigate and manage claims against the Council.	-	Council has a well-defined claims management system to manage claims within Council's policy and insurances framework and regularly reported to management.	Council has a well-defined claims management system to manage claims within Council Policy and Insurances framework and regularly reported to management.	
1.B.23	Implement IT Help Desk for efficient internal customer service.	-	Business case for new system drafted for approval and implementation.	New IT service desk has been implemented across all Council sites and rolled out to all Council users.	

CODE	ACTION	ANNUAL TARGET	PERFORMANCE OF 6 MONTHS	ANNUAL ACHIEVEMENTS
1.B.24	Implement Disaster Recovery (DR) IT System.	-	To be reconsidered as part of 2017/18 Operational Plan for Bayside Council.	DR site has been established as part of the Council "cloud" solution.
1.B.25	Provide an efficient and effective records management service to the organisation.	-	Council's records management service is under review to harmonise policy, procedures and operating standards.	Decision has been made to engage a Project Manager, Information Access to manage the change process in moving to a single EDRMS and associate work.
1.B.30	Council IT hardware and software assets are renewed and maintained to provide ongoing service and operational capability.	-	Continued to maintain and renew hardware and software licence compliance to provide ongoing service and operational capabilities. Completed new handsets rollout for Eastgardens office and administration buildings within budget.	Cloud monitors are to be rolled out to all users aligning hardware across all sites. This process should be completed by end of October.
1.B.32	Maintain and develop appropriate Human Resources Management Policies to attract, develop and retain a skilled and motivated workforce.	-	An interim Recruitment Policy has been developed to ensure council is compliant with legislation during the amalgamation transition period.	A transition Recruitment Policy has been developed to ensure council is compliant with legislation during the amalgamation transition period. Further, a student engineer and planner program was developed and implemented as there are skill shortages across NSW in these areas. A partnership has been created with "Friendly Nation" to assist recently arrived Syrian refugees in areas where Council has experienced skill shortages.
1.B.33	Establish and maintain system to measure and monitor staff performance.	-	A performance management system is being developed and it is anticipated to be launched July 2017.	The performance management system for managers was launched in June 2017. The performance management system for employees is on track and will be launched in December 2017.
2.D	Develop and implement a Volunteer Program.	-	Volunteer program is on hold due to amalgamation and the development of a Volunteer Strategy.	Volunteer Strategy to be developed in 2017/18.

Sydney Airport and Port Botany

CODE	ACTION	ANNUAL TARGET	PERFORMANCE OF 6 MONTHS	ANNUAL ACHIEVEMENTS
1.B.15	Manage the Airport Business Unit.	-	Council has incorporated the Airport Business Unit within its Quarterly Financial Reporting to Council.	Council has incorporate the Airport Business Unit within its Annual Financial Report to Council.
2.F.18	Participate in Mayoral Aviation Council and other forums with the aim of minimising the impact of airport related activities on the surrounding community.	-	A Council representative attended SACL Community Forum in November 2016.	Council Representatives continue to attend the SACL Community Forums and SACL Liaison Meetings.
3.D.5	Provide advocacy and representations on traffic issues and freight movements associated with the development and operations of Port Botany and Sydney Airport.	_	Council is a member of the Port Botany Community Consultative Committee, the Botany Industrial Plant Consultative Committee, the Australian Mayoral Aviation Council, the Sydney Airport Planning Coordination Forum and the Sydney Airport Liaison Group. Council actively participates in these various forums and advocates on traffic issues and freight movements associated with both the Port Botany and Sydney Airport to minimise the effects on our communities.	Council is a member of the Port Botany Community Consultative Committee, the Botany Industrial Plant Consultative Committee, the Australian Mayoral Aviation Council, the Sydney Airport Planning Coordination Forum and the Sydney Airport Liaison Group. Council actively participates in these various forums and advocates on the traffic issues and freight movements associated with both the Port and Airport to minimise the effects on our communities. The Forum involved the airport CEO and senior staff as well as senior reps from relevant Commonwealth (DIRD / Airservices) and State government (Premier and Cabinet / Planning and Environment / Transport NSW / RMS / EPA) - reps from Sydney City Council / Bayside Council and Inner West Council as well as the Sydney Business Chamber and Sydney Airport Community Forum. Discussions were around development on-airport and associated off-airport transport systems and improvement works (Westconnex / Port Botany Rail link etc.

Planning for a New Council

CODE	ACTION	ANNUAL TARGET	PERFORMANCE OF 6 MONTHS	ANNUAL ACHIEVEMENTS
4.2.1.B.2	Lead the transition planning for the new Council. June 2017 Transition milestones met.		A number of policies, processes and strategies has been developed and implemented to support the transition to the new Bayside Council.	Critical plans developed and funded by the New Council Implementation Fund.
4.4.2.A.1	Finalise the implementation of a new corporate asset management, finance and procurement application system expandable for any new Council entity. Project plan targets met.		The One Council system was launched on 4 December 2016 at Bayside West and is expandable to Bayside East. A new project plan is being developed for the expansion.	The One Council system was launched on 4 December 2016 at Bayside West and is expandable to Bayside East. Expansion for cover all Council is underway.
4.4.4.A.2	Develop Workforce Strategy to support the new local government entity.	Annual review of vehicles completed.	The Workforce Strategy will be developed and finalised by December 2017.	A methodology to create a workforce strategy has been developed to ensure Bayside Council has the right human resources to deliver great service to the community. The work force plan will be finalised in April 2018.
4.4.4.A.3	revelop and implement policies, trategies and processes to upport the transition to the new ocal government entity.		A number of policies, processes and strategies have been developed and implemented to support the transition to the new Bayside Council, for example: training programs, employee workshops and information meetings and recruitment Policy A transition implementation plan developed and implemented, sev policies and processes were developed and implemented to ensure a smooth the two former councils.	
1.A.8	Implement Council's Vision 2040 Policy.	-	The Proclamation of Bayside Council on 9 September 2016 requires reconsideration of the Vision 2040 Policy to encompass the new Council.	The proclamation of Bayside Council on 9 September 2016 requires reconsideration of the Vision 2040 Policy to encompass the new Council.
1.B.04	Determine future of Mascot Administration Building.	-	To be reconsidered as part of Operational Plan 2017/18.	To be reconsidered as part of Operational Plan 2017/18.

High Customer Service Standards

MEASURE	RESULT
Council Statistics, IT system operating in excess of 95% of available time to public and staff (internal customer) (Bayside).	Council now has approximately 150 within the IT monitoring system, operated with an availability of 99.9% in 2016/17.
	Community Survey - Increasing Satisfaction with Council's financial management. (Baseline 2012).

CODE	ACTION	ANNUAL TARGET	PERFORMANCE OF 6 MONTHS	ANNUAL ACHIEVEMENTS
4.1.2.A.5	Develop Customer Service Customer Service Framework adopted Implement cultural program		Customer Service Strategy for former Rockdale City Council completed. Strategy needs to be harmonised for the new Council.	Scope for Customer Service Strategy for Bayside Council developed. Strategy to be completed in 2017/2018.
4.1.2.A.6	6.6 Expansion of online customer self service. Online transaction system implemented.		Bill Payment Solution in developed ready for development for semi-automated self-service. Online solution developed ready for as part of new Bayside website in Se 2017.	
4.1.2.A.7	2.A.7 Analyse customer requests and complaints recorded in the Customer Request Management System (completed within or outside of workflow timeframes).		Data on customer requests and complaints is recorded in the Customer Request Management System. Annual reporting will be undertaken.	Data on customer requests and complaints are recorded in Customer Request Management Systems across Bayside.
4.1.2.A.8	Participate in the National Local Government Customer Service Network Benchmarking Program and report performance.	Develop and implement strategies to address community need.	Participation in Benchmarking Program is being undertaken.	Participation in Benchmarking Program undertaken and complete.
1.A.07	Ensure effective community relations through the Eastgardens Customer Service Office.	-	This project is delayed to allow for integration of bookings system for Bayside Council and to be included as part of the planned establishment of Eastgardens Library and Customer Service Centre.	Eastgardens Library and Customer Service Centre to be opened in October 2017.

CODE	ACTION	ANNUAL TARGET	PERFORMANCE OF 6 MONTHS	ANNUAL ACHIEVEMENTS
1.B.27	Implement strategies to ensure provision of efficient and effective customer service to meet Council and community expectations.	-	Customer Service Strategy for former Rockdale City Council completed. Strategy needs to be harmonised for the new Council.	Scope for Customer Service Strategy for Bayside Council developed. Strategy to be completed in 2017/2018.
1.B.28	Deliver excellent customer service with enhanced use of technology.	-	Customer Service standards continued with ongoing access to technology by consumers.	New Bayside Website will include online options for customers to register and pay.
1.B.29	Enhance the use of technology to provide increased service delivery and information services.	-	Completed the implementation of external WAN setup through data links and lines. Completed the configuration of the internal network connections to the WAN sites.	Links have been completed at Rockdale Administration Building, Mascot Administration Building, and Bexley Depot. The remaining links will be completed before the end of September.



STATUTORY REPORTING

LG Act Section 428 (3) & (4)

In addition to the progress reporting, Council reports on the following matters in accordance with the Local Government Act 1993, the associated (General) Regulation and other legislation.


Additional Information

Local Government Act 1993

Sec 508 & 508(a)

Condition of Public Assets Sec 428 (3) & (4)(b) **Flected Members** Sec 428 (4)(b) cl 217(1)(a1) Sec 428 (4)(b) cl 217(1)(b) & (c) Senior Staff Sec 428 (4)(b) cl 217(1)(a) Overseas Visits Sec 428 (4)(b) cl 217(1)(a2) Contracts Awarded Sec 428 (4)(b) cl 217(1)(a4) **Private Works** Sec 428 (4)(b) cl 217(1)(a3) Legal Proceedings Sec 428 (4)(b) cl 217(1)(a5) Financial Assistance Sec 428 (4)(b) cl 217(1)(a6), (a7) & (a8) External organisations **Equal Employment Opportunity** Sec 428 (4)(b) cl 217(1)(a9) Sec 428 (4)(b) cl 217(1)(e) Stormwater Management Coastal Protection Sec 428 (4)(b) cl 217(1)(e1) Sec 428 (4)(b) cl 217(1)(f) Companion Animals Act

Special Rate Variations



Access to Information

Government Information (Public Access) Act 2009

Financial Statements

Local Government Act 1993

Due to the delay in having the audited financial statements for the former Council of the City of Botany Bay finalised, expected to be completed by 31 December 2017, Council has requested an extension to 31 March 2018 for Bayside Council's audited financial statements to be finalised, which has been approved by the Office of Local Government. The audited financial statements are therefore not included in this report. They will be separately published at a later date.

CONDITION OF PUBLIC ASSETS

Sections 428 (3) & 4(b) IP&R Planning & Reporting Manual

Assets deliver important services to communities. A key issue facing Bayside Council is the management of ageing assets in need of renewal and replacement.

Infrastructure assets such as roads, drains, bridges, recreation and public buildings present particular challenges. Their condition and longevity can be difficult to determine. Financing needs can be large, requiring planning for large peaks and troughs in expenditure for renewing and replacing such assets. The demand for new and improved services adds to the planning and financing complexity.

The creation of new assets also presents challenges in funding the ongoing operating and replacement costs necessary to provide the needed service over the assets' full life cycle.

The former councils of the City of Botany Bay and Rockdale City both prepared Asset Management Strategies to assist the councils in improving the way it delivers services from infrastructure.

These reference strategies are:

- Asset Management Policy, Strategy and Plan, City of Botany Bay, 2012.
- Asset Management Strategy, Rockdale City Council, 2013-2025.

Both reference strategies remain current until they are reviewed by Bayside Council under the Integrated Planning and Reporting cycle.

Both strategies identify key assets under the control of the former councils, now Bayside, which include:

- Public Infrastructure assets:
 - Transport, including road pavements, road edges, road islands, footpaths and paving, bridges;
 - ▶ Buildings, including community buildings, administration buildings, operations buildings, library buildings, recreation buildings;
 - Open Space, including active parks, passive parks, and furniture and land improvements;
 - Stormwater, including pits, pipes, culverts, open drains, water quality management devices;
 - Land.
- Service Delivery Infrastructure:
 - ► Fleet, including vehicles, plant and equipment;
 - Office, including information technology and communications.
- Library Resources.

Detailed information on the network evaluation of public assets, including scale of public asset inventory and condition rating, is included in detail in the reference strategies.

Additional details of the financial analysis of public assets may be found in the reference strategies, and in Special Schedule 7 to the audited financial accounts (to be published separately).

ELECTED MEMBERS



Administrator Fees

Following the amalgamation of the former councils of the City of Botany Bay and Rockdale City, the Minister for Local Government appointed an Administrator and determined the fee to be paid.

CLASSIF	CICATION
Administrator Fees	\$226,154

Council's Expenses and Facilities

Section 428 (4)(b) cl 217(1)(a1)

Council's Expenses and Facilities Policy can be found on the website. During the financial year, the amounts expended on the provision of facilities and payment of expenses is outlined in the table below. The Local Government (General) Regulations 2005, and Council's policy requires Council to itemise such expenditure incurred by the Administrator.

CLASSIFICATION				
Telephone Calls	\$45.45			
Conference & Seminars	\$471.82			
Training & Skill Development	0			
Interstate Visits	0			
Overseas Visits	0			
Office Equipment	0			
Spouse / Partner	0			
Child / Family Care	0			
Other Expenses *	\$4904.42			
Total	\$5421.69			

^{*}Vehicle and Parking

SENIOR STAFF

Section 428 (4)(b) cl 217(1)(b) & (c)

A statement of the total remuneration comprised in the remuneration package of the general manager during the year that is to include the total of the following:

- (i) the total value of the salary component of the package;
- (ii) the total amount of any bonus payments, performance payments or other payments made to the general manager that do not form part of the salary component of the general manager;
- (iii) the total amount payable by the council by way of the employer's contribution or salary sacrifice to any superannuation scheme to which the general manager may be a contributor;
- (iv) the total value of any non-cash benefits for which the general manager may elect under the package;
- (v) the total amount payable by the council by way of fringe benefits tax for any such non-cash benefits.

GENERAL MANAGER

TOTAL TRP SALARY		BONUS SUPERANNUATION		NON-CASH BENEFITS	FBT FOR NON-CASH BENEFITS
390,767.30	283,965.79	0.00	68,029.75	26,021.32	12,750.44




All other Directors including those acting in the positions (amalgamated total for each category below):

A statement of the total remuneration comprised in the remuneration packages of all senior staff members (other than the general manager) employed during the year, expressed as the total remuneration of all the senior staff members concerned (not of the individual senior staff members) and including totals of each of the following:

- (i) the total of the values of the salary components of their packages;
- (ii) the total amount of any bonus payments, performance payments or other payments made to them that do not form part of the salary components of their packages;
- (iii) the total amount payable by the council by way of the employer's contribution or salary sacrifice to any superannuation scheme to which any of them may be a contributor;
- (iv) the total value of any non-cash benefits for which any of them may elect under the package;
- (v) the total amount payable by the council by way of fringe benefits tax for any such non-cash benefits.

POSITION	PERIOD	TOTAL TRP	SALARY	BONUS	SUPERANNUATION	NON-CASH BENEFITS	FBT FOR NON- CASH BENEFITS
General Manager and Directors	9 September 2016 to 30 June 2017	1,061,357	888,077	0	83,821	60,007	29,452



OVERSEAS VISITS

Section 428 (4)(b) cl 217(1)(a)

There were no overseas visits by the Administrator, Council staff and other council representatives during the financial year.

CONTRACTS AWARDED

Section 428 (4)(b) cl 217(1)(a2)

Council awarded the following major contracts during the financial year.

CONTRACTOR	GOODS OR SERVICES	CONTRACT VALUE
2020 Projects	Mascot Childcare Centre	\$661,549.90
Camporeale Holdings Pty Ltd	Scarborough Park Amenities	\$763,788
TPG	Provision of Data Link to Bayside Sites	\$1,078,000.00
IQ3	Cloud Computing System	\$1,779,691.20
Glascott Landscape & Civil Pty Ltd	SF16/1217 Cahill Park playground Construction - Stage 1 Works	\$999,386.76
Patterson Building Group	Eastgardens Library and Customer Service Refurbishment	\$2,950,269.09
Lanluas Consulting	Business Systems Consolidation (Former Rockdale / Botany to Bayside)	\$149,600.00
Studio Thick	Website content analysis and new website prototype	\$49,784.00
Mack Civil Pty Ltd	S16/96 Footpath, Kerb, Gutter and Pram Ramp Works	\$555,440.43
Mack Civil Pty Ltd	S16/96 Footpath, Kerb, Gutter and Pram Ramp Works	\$56,157.50
Contruction Partners	S16/96 Footpath, Kerb, Gutter and Pram Ramp Works	\$448,206.83
Jezro Pty Ltd (Workin' Gear)	Manufacture and supply of Uniforms	\$176,238.40

LEGAL PROCEEDINGS

Section 428 (4)(b) cl 217(1)(a3)

The following is a summary of legal proceedings and associated costs incurred during the financial year. The cost do date amounts shown are unaudited as the audit of the financial statements has not been completed at the time of this report.

Legal Proceedings Taken by Council

PLANNING AND DEVELOPMENT MATTERS

Class 4 matters are generally actions instigated in the Court by Council to stop illegal building works, illegal uses or non-compliance with Conditions of Consent.

NAME	ISSUES	STATE OF PROGRESS	RESULT (IF FINALISED)	COST TO DATE
Juan He	Class 4 action – Unauthorised use of premises	Finalised	Land and Environment Court - Consent Orders made and \$4,000 professional costs awarded	\$23,596
Thu Thuy Nguyen	Class 4 action – Unauthorised use of premises	Finalised	Land and Environment Court Consent Orders made and \$3,000 professional costs awarded	\$34,807
Yin Fengzhu	Class 4 action – Unauthorised use of premises	Finalised	Land and Environment Court Consent Orders made and \$6,548 professional costs awarded	\$18,216
John Tripolitis	Class 4 action - Fail to comply with EP&A Act Order	Finalised	Land and Environment Court Orders made	\$17,983

OTHER MATTERS

NAME	ISSUES	STATE OF PROGRESS	RESULT (IF FINALISED)	COST TO DATE
Hussam Chachnie	Local Court defended Penalty Notice - Development not in accordance with consent - Individual	Finalised	Matter withdrawn by Council	\$1,737
Plamen Chotchov	District Court appeal against Local Court penalty imposed (parking Penalty Notice)	Finalised	Fined \$175 - Professional costs of \$500 awarded	\$500
Frank Russo and Vitina Russo	Local Court action- Fail to comply with EP&A Act Order	Finalised	Order complied	\$27,477

Legal Proceedings Against Council

PLANNING AND DEVELOPMENT MATTERS

Class 1 matters are generally those appeals by an applicant against a Council decision to refuse an application or to vary a Condition of Approval.

NAME	ISSUES	STATE OF PROGRESS	RESULT (IF FINALISED)	COST TO DATE
Roman Bicioc	Land and Environment Court Class 1 Appeal against Council Order (EP&A Act)	Finalised	Land and Environment Court matter withdrawn by Council and Order revoked.	\$5,494
Bernabe Ramos	Land and Environment Court Class 2 Appeal against Council Order (Local Government Act	Finalised	Land and Environment Court Section 34 agreement – Orders made	\$8,360

OTHER MATTERS

NAME	ISSUES	STATE OF PROGRESS	RESULT (IF FINALISED)	COST TO DATE
Various Karimbla Properties	Land and Environment Court Proceedings regarding categorisation for rating purposes	Continuing	Land and Environment Court judgement but awaiting orders	\$52,740
Goodman and Others	Supreme Court of NSW Proceedings regarding recovery of monies from misappropriation resulting from ICAC "Operation Ricco".	Continuing	-	\$385,880

PRIVATE WORKS

Section 428 (4) (b) cl 217 (1) (a4)

Council did not resolve to undertake Private Works in accordance with Section 67 of the Local Government Act 1993 during the financial year.

FINANCIAL ASSISTANCE

Section 428 (4)(b) cl 217(1)(a5)

Council provided financial assistance and made contributions and grants as follows:

RECIPIENT	AMOUNT (\$)
Al Zahra College	200
Alsadeq Arabic Association Inc.	5,000
Arncliffe Public School	200
Arncliffe Scots Baseball Club Inc.	50,000
Arncliffe West Infants School	200
Astoria Paper Egyptian Day	317
Athelstane Public School	200
Australia Day Bowls Event 2016	500
Australia Day Botany Bay Regatta	950
Australian Humanitarian Appeal	2,000
Banksmeadow Public School	200
Bardwell Park Infants School	200
Bay City Care	5,000
Bayside fun run 2017 St George District	3,000
Bethany College Hurstville	200
Bexley Golf Club	500
Bexley North Public School	200
Bexley Public School	200
Botany Public School	200
Brighton Le Sands Public School	200
Brighton Rockdale Anglican Church of Australia	1,484
Cairnsfoot Special School	200
Carlton Public School	200

RECIPIENT	AMOUNT (\$)
Egyptian National Day activities	2,950
CO.AS.IT Italian Association of Assistance	500
Daceyville Public School	200
Eastlakes Public School	200
Embassy of the Republic of Macedonia	5,000
Events Festivals & Weddings P/L	865
Exodus Youth Worx	50,000
Greek Seniors of Rockdale	500
Holistic Wellbeing Club	500
Indoor staff Christmas 2016	1,512
JJ Cahill Memorial High School	200
James Cook Boys Technology H.S	200
Kingsgrove High School	200
Kingsgrove Public School	200
Kyeemagh Infants Public School	27,632
Kyeemagh Infants School	200
Kytherian Association of Australia	5,000
Macedonian Australian Pensioners Group	500
Marist College Kogarah	200
Mascot Junior Rugby League Football Club	3,000
Mascot Public School	200
Matraville Public School	200
Moorefield Girls High School	200

RECIPIENT	AMOUNT (\$)
Moving Forward DFV Case Management Services Inc.	7,458
New South Wales Athletic League	5,000
Nurses on Wheels	380
OEEGA NSW	1,000
Our Lady of Fatima School	200
Outdoor Staff Christmas	1,110
Pagewood Botany Football Club Inc.	51,499
Pagewood Public School	200
Pakistani Australian Women's Association Inc.	1,500
Paypal - Egyptian Day	13
Project Youth Inc.	5,000
Ramsgate Public School	200
Rockdale Staff Outdoor Social Club	1,300
Recreation Sports & Aquatics Club	4,750
Rockdale Community Services Inc.	1,500
Rockdale Public School	200
Rod's Sound & Lighting Service	453
Sans Souci Public School	200
Shopfront Theatre for Young People	50,000
South Eastern Community Connect	49,002
St Bernards Catholic Primary School	200
St Dominic Saviour School	200
St Francis Xavier Primary School	200
St Gabriel's Primary School	200
St George Children with Disabilities Inc.	25,000

RECIPIENT	AMOUNT (\$)
St George College of TAFE	200
St George District Athletic Club Inc.	1,500
St George Historical Society	1,500
St George North Anglican Church	1,493
St George School	200
St George-Sutherland Speech Dr.	500
St Joseph Italian Pensioners Group	500
St Joseph's Primary School	200
St Mary's & St Mina's Coptic	200
St Mary's Star of the Sea Primary School	200
St Michael's Catholic School	200
St Therese's Primary School	200
St Thomas Moore School	200
St Ursula's College	200
Sunnyfield	33,822
Sydney Technical High School	200
The Bay Community Garden Group	10,000
The Deli Women & Children's Centre	1,500
The Knights of St George Heart	65
The Shepherd Centre - For Deaf Children	5,000
TS Sirius - Parents & Citizens Community Inc	4,436
Windgap Foundation	1,500
Women's Community Shelters Ltd	50,000
Woolworths - Egyptian Day	38
Total	492,128

EXTERNAL ORGANISATIONS

Council participated in various ways in the following external bodies, including corporations, partnerships, trusts, joint ventures, syndicates or other bodies.

External Bodies with Council Delegation

Section 428 (4)(b) cl 217(1)(a6)

There are no external bodies which carry out functions delegated by Council. However, on 14 December 2016, Council resolved to establish an Independent Hearing and Assessment Panel, referred to as the 'Bayside Planning Panel'. It comprises appropriately qualified people independent of Council as well as community representatives.

The Bayside Planning Panel is charged with determining a range of development applications on behalf of Council and reviewing and making recommendations to the Council about planning proposals. Panel determinations are made as independent assessments consistent with the Local Environment Plan and Development Control Plans, adopted by Council.

Controlling Interest by Council

Section 428 (4)(b) cl 217(1)(a7)

Council has no controlling interest in companies or other bodies.

Participation by Council

Section 428 (4)(b) cl 217(1)(a8)

Council participates in the following external forums in order to further its objectives. Such forums are often community bodies or groups of councils with a particular interest and these are listed below:

AUSTRALIA DAY BOTANY BAY REGATTA COMMITTEE

Organises, conducts and promotes water-based activities for Australia Day.

AUSTRALIAN MAYORAL AVIATION COUNCIL

Represents aviation interests of councils that have airports in their area.

BAYSIDE BUSINESS ENTERPRISE CENTRE

A non-profit organisation that promotes and supports small business.

BAYSIDE FLOODPLAIN RISK MANAGEMENT COMMITTEE

This Committee has a number of community representatives including technical Council staff along with up to three (3) Councillor Representatives. Council chairs meetings of the Committee. Its main objective is to assist Council with the development and implementation of one or more floodplain risk management plans for its service area.

BOTANY HISTORICAL TRUST

The Botany Historical Trust was established in 1994 with the then Council of the Municipality of Botany Bay nominated as Trustee. The primary role of the Trustee under the Trust Deed is to acquire, preserve and display historic artefacts and records from and of the Botany Bay area for the people of the then local government area. While the Trust Deed allows for successors of the Council of the City of Botany Bay namely now Bayside Council, it limits its activities to the Botany Bay area.

CALD PARTNERSHIPS

Culturally and Linguistically Diverse (CALD) initiatives are delivered through a memorandum of understanding with Skills Council of Australia, and other partnering arrangements with Advanced Diversity Services, local and state government agencies, health organisations, educational institutions and other community organisations.

CIVICRISK INSURANCE GROUP

Council is a member of three related organisations delivering insurances to Council (as described below).

- (i) CivicRisk Mutual (previously named United Independent Pools)

 CivicRisk Mutual is a Local Government discretionary mutual set up in 2005 to provide a variety of general insurances to its 16 member Councils. These include but are not limited to Property, Motor Vehicle, Councillor/Directors and Officers cover.
- (ii) CivicRisk Metro

CivicRisk Metro (previously named Metro Pool) was established approximately 30 years ago when public liability and professional indemnity insurance was almost impossible to obtain for Local Councils. The member Councils joined together pooling their resources to create a self-insured fund with a higher level of insurance purchased collectively from the market. The insurance Pool has successfully delivered public liability protection for its member Councils and is regarded as the most successful example of Councils working together in partnership. The pool has protected the members from the cyclical nature of the insurance market with an objective to maintain excellent coverage for its members and stability in contributions. CivicRisk Metro also ensures that its members apply an enterprise risk management philosophy by providing training, support and professional development to meet the member's needs.

(iii) Mutual Management Services

Mutual Management Services Ltd (MMS) is a company limited by guarantee and was created to provide administration services to the 3 CivicRisk self-insurance pools CivicRisk West (previously Westpool), CivicRisk Metro (previously Metro Pool) and CivicRisk Mutual (previously United Independent Pools). MMS operates as a mutual for the benefit of the members who are the 16 Councils which make up our combined CivicRisk membership being Bayside, Blacktown, Blue Mountains, Burwood, Camden, Cumberland, Fairfield, Hawkesbury, Hunters Hill, Kiama, Lane Cove, Liverpool, Parramatta, Penrith, Shellharbour and Wollongong.

MMS was created to move the administration staff and responsibilities from Westpool (now CivicRisk West) to a separate entity that provides the services to all 3 pools. The creation of the administration company was an internal structure change to assist with meeting commercial obligations rather than a change in the underlying operations. MMS holds an Australian Financial Services License (AFSL) number 493789 which ensures it meets the ASIC obligations for the management of the 3 CivicRisk insurance Pools.

COOKS RIVER ALLIANCE BOARD

An association of councils, implementing a strategic plan for the Cooks River Catchment.

GEORGES RIVER COMBINED COUNCILS COMMITTEE (GRCCC)

The GRCCC is a formal group of nine Councils, as well as community and agency representatives in the Georges River catchment, whose mission is to advocate for the protection, conservation and enhancement of the health of the Georges River, by developing programs and partnerships, and by lobbying government organisations and other stakeholders.



LYDHAM HALL MANAGEMENT COMMITTEE

Lydham Hall is one of the oldest homes in the St George area and dates back to the 1860s. The Committee comprises a group of volunteers and Councillors who meet on a regular basis to run and administer the historical Lydham Hall for functions including weddings and morning teas.

METROPOLITAN MAYORS ASSOCIATION

An association of the Sydney councils focused on coordination, advocacy and action on matters of shared concern of all councils in the Sydney metropolitan area.

NSW METROPOLITAN PUBLIC LIBRARIES ASSOCIATION

Represents the concerns of local government libraries in the Greater Sydney Region to the State and Federal Governments.

ROCKDALE COMMUNITY NURSERY, MANAGEMENT COMMITTEE

The purpose of this committee is to direct the operations of the nursery by providing guidance, professional advice, funding and community support to the Nursery Manager. The committee is made up of representatives from Council and the Intellectual Disability Foundation of St George.

SOUTHERN SYDNEY REGIONAL ORGANISATION OF COUNCILS (SSROC)

SSROC is an association of 11 municipal and city councils in the southern area of Sydney. SSROC provides a forum for the councils to deal with common issues, particularly those that cross boundaries. Key issues include planning, environment, transport, sustainability, procurement and waste management.

SYDNEY COASTAL COUNCILS COMMITTEE

The Sydney Coastal Councils Committee is a group of 15 councils established to promote coordination between member councils on environmental issues relating to the sustainable management of the urban coastal environment.

EQUAL EMPLOYMENT OPPORTUNITY



Section 428 (4)(b) cl 217(1)(a9)

Implementation of EEO Plan

Council's Equal Employment Opportunity (EEO) Management Plan sets out six primary objectives, that aim to:

- 1 Create a diverse and skilled workforce, one that reflects the diversity of the organisations communities.
- 2 Create a workplace culture that displays fair practices and behaviours.
- 3 Create a workplace free of discrimination, bullying and harassment.
- 4 Target EEO groups through employment.
- 5 Ensure that all prospective employees are given equal opportunity when applying for a position at Council.
- 6 Provide equal opportunity to all staff to advance their careers and/or to maximise their potential.

During the financial year a number of initiatives were implemented against Council's EEO objectives.

IN REGARD TO OBJECTIVE 1:

- Council had entered into a Partnership with Settlement Services International participating in the Friendly Nation initiative, four employees have been employed through this partnership.
- A graduate program was developed and implemented and six students are participating in this program.
- ► The gender balance has substantially improved in the Leadership Team, 47% of the leadership team are female.
- A number of staff across Council were recognised and rewarded for additional skills being utilised through Council's Skills Assessment processes.
- ▶ The collection of data on our culturally diverse workforce will progress with the upgrade of the Human Resources Information Management System, from CHRIS 21 to iCHRIS.

IN REGARD TO OBJECTIVE 2 AND 3:

- Council developed and implemented its Performance, Planning & Review System which has been designed to provide feedback on performance and on the key workplace behaviours and focus competencies displayed by staff.
- Council undertook a Council-wide project to discover the values we demonstrate when we do our work well. The values identified will form the foundation that underpins how we do things at Bayside Council.
- Council developed and implemented a Bullying and Harassment Policy.
- All staff were trained in Bayside Council's Code of Conduct and EEO requirements.
- ► Council developed and implemented its new structure to create maximum service delivery to the community and to ensure fairness and the optimal behaviours to serve the community.

IN REGARD TO OBJECTIVE 4:

Council's low staff turnover rate (12.9%) limited employment opportunities for EEO target groups. However the year again saw Council facilitate a number of work placement for students from both secondary and tertiary institutions.

IN REGARD TO OBJECTIVE 5 AND 6:

- Council developed and implemented the NSW State Government Capability Framework to ensure council recruit, develop and manage its people fairly and equitably whilst assessing their performance.
- Council developed and completed its Recruitment and Selection policies against the ICAC Guidelines, and the legislation and the requirements in an amalgamation situation to ensure Council's 'merit based' system continues to enhance equality and fairness and training in Selection Practices was provided.
- A comprehensive Learning and Development Program was implemented and 1208 employees attended internal and external training courses.

STORMWATER MANAGEMENT

Section 428 (4)(b) cl 217(1)(e)

As a result of increased urbanisation, councils are faced with an increasing financial burden of managing the quantity and quality of stormwater runoff. Council levied an annual charge during the financial year for stormwater management services. The stormwater management service charge, which is levied against privately owned urban land, assists with funding the cost of providing new or additional stormwater management services for the community. The services will result in a stormwater system that provides a cleaner and safer environment for the local community.

The following projects were funded during the financial year:

- ▶ Reconstruction of headwall and flexible outlet at the foreshore to Cahill Park.
- Installation of tide flaps at Marsh Street.
- Repair to Kookaburra Lane, Kingsgrove.
- Botany Bay Foreshore Flood Study was completed.
- ▶ Flood study for Birds Gully and Bunnerong Creek commenced.
- Flood Risk Management Study and Plans were substantially advanced for Springvale Drain and Floodvale Drain, Flood Risk Management Study and Mascot, Eastlakes, Rosebery Risk Management Plan and Mitigation Strategy.
- ▶ Isaac Smith Street, Daceyville works.
- ▶ Park Parade and Firmstone Reserve, Pagewood.
- Aylesbury Street, Botany.
- Sutherland Street, Botany.
- Designs completed for Edgehill Street, Botany in conjunction with adjacent development.
- ▶ Design completed for Bronti and Beresford Streets, Mascot.

COASTAL PROTECTION

Section 428 (4)(b) cl 217(1)(e1)

Council did not levy an annual charge for coastal protection services during the financial year.

COMPANION ANIMALS

Section 428 (4)(3), Reg 217(1)(f)

In accordance with the 'Guideline on the Exercise of the Functions under the Companion Animals Act', a summary of the activities of Council during the financial year are provided.

Pound Data Collection Returns

Pound data collection returns were submitted to the Office of Local Government.

Data Relating to Dog Attacks

Council investigated 33 dog attack reports, ensuring all attacks were entered into the Companion Animals Register within 72 hours.

Companion Animal Management Expenditure

\$185,911 was the cost to Council on animal management, education, control and pound facilities.

Companion Animal Community Education Programs

An education program providing information to the community on the lawful reasons for the seizure of cats was continued by Council resulting in an ongoing reduction in the number of cats being transported to the Pound.

Strategies for Alternatives to Euthanasia for Unclaimed Animals

In relation to section 64 of the Companion Animals Act, all dogs and cats associated with Council are kept at the Sydney Dogs and Cats Home Inc (the Pound). A total of 440 cats and 310 dogs were received by the Pound for this reporting period and they continue their successful rehoming program for pets with 55 or 18% of dogs and 234 or 53% of cats re-homed during the year. Further, 243 or 78% of dogs and 18 or 2% of cats seized were reunited with their owners.

Strategies to Promote and Assist the Desexing of Dogs and Cats

Desexing of dogs and cats is promoted in the following ways:

- ▶ Information on desexing of Companion Animals on Council's website
- Promotion by Regulations Inspectors as they deal with pet owners while investigating complaints
- Distribution of Cat Protection Society pamphlets by Regulations Inspectors
- Publicising discounted cat de-sexing programs run by the Cat Protection Society at Council's Customer Service Centre.

Off-Leash Areas

Eleven strategically located 'dogs off-leash' exercise areas continued to be maintained throughout Bayside Council. The locations are promoted on Council's website and Council's Regulations Inspectors also provide information to dog owners encouraging the use of the designated exercise areas.

Companion Animals Fund Details

\$90,224 was generated in animal registration and fines income which was put towards the \$276,145 for companion animal management and control, being \$94,229 for pound services, \$77,800 for contracted animal seizure / impounding, and \$104,116 for staff and other resources associated with Regulatory enforcement.

SPECIAL RATE VARIATIONS

Section 508 & 508(a)

Council has two levies arising from three approved Special Rate Variations. The additional income raised through these levies (and the movement in the associated reserves) is shown in Note 6(c) of the Financial Statements which will be published separately.

Safer City Program

The Safer City Program contributes to the Delivery Program's Outcome 1 'Rockdale is a welcoming and creative city with active, healthy and safe communities', and in particular Objective 1.2 'Our community feels safe in their homes, workplace and in public spaces'.

It is funded by the Community Safety Levy (Special Rate Variation), which came into effect on 1 July 2007 and continues in perpetuity, yielding \$287,205 in the financial year.

The Safer City Program has three key components:

- Graffiti assessment and removal;
- CCTV maintenance and coordination of facility;
- Community safety vandalism and education.

Graffiti was removed from 2,555 different sites during the 2016/17 financial year. A total of 5,799m² was removed as shown in the table.

This represents a reduction of 789m² over the 2016/17 financial year.

	GRAFFITI REMOVED								
Month	2014/15 Area (m²)	2015/16 Area (m²)	2016/17 Area (m²)						
July	476	407	554						
August	466	550	335						
September	350	507	418						
October	580	652	401						
November	444	531	392						
December	527	613	505						
January	473	711	360						
February	673	807	534						
March	542	431	452						
April	562	430	595						
May	724	373	633						
June	508	575	620						
Total	6,325	6,588	5,799						

A summary of the expenditure for the various financial years is shown in the table:

SAFER CITY PROGRAM	2010/11	2011/12	2012/13	2013/14	2014/15	2015/16	2016/17
Graffiti	\$108,000	\$104,000	\$104,966	\$84,430	\$99,006	\$91,050	\$94,308
CCTV	\$14,000	\$59,000	\$4,949	\$44,076	\$33,546	\$145,400	59,135
Community safety and vandalism education	\$152,000	\$161,000	\$136,480	\$128,826	\$152,400	\$150,550	\$133,763
Total	\$274,000	\$324,000	\$246,395	\$257,332	\$284,952	\$387,000	\$287,205

Infrastructure Program

CIVIL INFRASTRUCTURE

A special rate variation program was approved to assist the former Rockdale City Council in partly meeting the funding gap for the renewal of assets. The program includes renewal and replacement works on community buildings; public amenities, kerb and guttering; sporting facilities; parks and playgrounds as well as town centre improvements.

2016/17 ACHIEVEMENT

The following table lists projects, the status as at 30 June 2017 and identifies projects for 2017/2018.

If projects have not yet commenced, the financial year in which they are programmed are indicated with 🗶 in the table below.

SUBURB

CIVIE III RASTROCTORE	SOBORD	2010/17 ACMEVENER	2010/1/	2017/10
Kerb and guttering rehabilitation.	-	Program complete. Ongoing annual program.	×	×
Resheet and rehabilitation of road pavements.	Various	Contract awarded. Works programmed July - September. Ongoing annual program.		×
Alfred Street north car park.	Ramsgate Beach	-		×
Cook Park - Banks/Solander Street Car Park rehabilitation.	Monterey	-		×
THRIVING TOWN CENTRES PROGRAM	SUBURB	2015/16 ACHIEVEMENT	2016/17	2017/18
Ramsgate Beach Thriving Town Centre.	Ramsgate Beach	Works substantially complete.	×	×
Wollongong Road.	Arncliffe	-		×
PLAYGROUND AND PARK IMPROVEMENTS	SUBURB	2015/16 ACHIEVEMENT	2016/17	2017/18
Safety renewals program to meet compliance requirements.	Various Locations	Complete. Ongoing program.	×	×
Silver Jubilee Park - Playground upgrade.	Bardwell Valley	Project complete.	×	
Cahill Park (Sect 94 to supplement) - Playground upgrade.	Wolli Creek	Construction well underway. Scheduled completion in September 2017.		×
Slade Road Reserve - Playground upgrade.	Bardwell Park	Project complete.		
Cook Park.	Ramsgate Beach	Design complete. Project coordinated with Stronger Communities Fund proposal for Pine Park Playground will proceed as first stage.		×
Highgate Street Reserve.	Bexley	-		×

2016/17 2017/18

Yamba Woora Reserve.	Rockdale	-	×
Kingsgrove Avenue Reserve.	Kingsgrove	-	×
Charles Daly Reserve.	Bardwell Park	-	×
Shaw Street Reserve.	Bexley North	-	×
Scott Park - Minor equipment replacement.	Sans Souci	-	×
Seaforth Park - Embellishment.	Bexley	-	×

SPORT & RECREATION	SUBURB	2015/16 ACHIEVEMENT	2016/17	2017/18
Scarborough Park.	Kogarah	Masterplan prepared.	×	×
Scarborough Park - Cricket net replacement.	Kogarah	-		×
Frys Reserve - Cricket net replacement.	Kogarah	-		×
Cycleway rehabilitation.	Various	Rehabilitation of lines and signs.		×
Gardiner Park - Stabilisation of embankment.	Banksia	-		×

COMMUNITY BUILDINGS AND PUBLIC AMENITIES	SUBURB	COMMENT	2016/17	2017/18
Cook Park opposite Emmaline Street public amenities.	Ramsgate Beach	Under construction.	×	
Depena Reserve - South amenities.	Dolls Point	Scope revised - Consolidation of three amenity buildings into one facility. South amenities to be demolished.		×
Jack & Jill Preschool.	Bexley	Completed - Provision of accessible ramp from Queen Victoria Street.	×	
Arncliffe Preschool.	Arncliffe	Completed stage 1 of structural repairs.	×	×
Bicentennial Park Central Amenities.	Rockdale Location of building endorsed by the Sport & Recreation Advisory Committee. Revised progrunder development. Location to be coordinated with proposed basketball court.		×	×
Wilson's Cottage heritage item.	Rockdale	Statement of Heritage Significance complete. Lodgement of plans with NSW Office of Environment and Heritage.	×	×

Bexley Oval Toilets and Kiosk.	Bexley	Design complete, project tendered. Construction scheduled to commence September 2017.		
Scott Park Toilet Block.	Sans Souci	Design only in 2016/17. Construction in 2017/18.	×	×
Depena Reserve Toilets West.	Dolls Point	Demolition only – not to be replaced. Project rescheduled with other building works in Depena Reserve.		×
Old St David's Church.	Turrella	Building works complete. Minor landscaping programmed for Spring 2017.	×	
Scarborough Park – Barton Street amenities (near bridge) – Demolition only.		Scarborough Park central amenities extended to include new public toilets. Old block now redundant.		×
Tonbridge Street Reserve Amenities and Kiosk.	Ramsgate Beach	Design complete. Construction is due to commence in September 2017 and scheduled for completion in March 2018.	×	×
Administration Building refurbishment.	Rockdale	-		×
Kyeemagh Boat Ramp Reserve.	Kyeemagh	Project to be brought forward due to successful grant application. Concept design complete.		×
FORESHORE INFRASTRUCTURE	SUBURB	COMMENT	2016/17	2017/18
Cahill Park Seawall - Preliminary assessment.	Wolli Creek	-		×
Sandringham Seawall - Repairs.	Sandringham	-		×
Brighton Le Sands Boardwalk - Stage 2 decking replacement.	Brighton Le Sands	-		×
Dune restoration.		-		×
Bestic Street to Rowley Street.	Kyeemagh	-		×
Beach access improvement.	Sans Souci	-		×
Swimming net renewals.	Sans Souci	-		×

CODE OF CONDUCT COMPLAINTS

Sections 440 and 440 AA (Local Government Act 1993)

In accordance with Part 12 of the Code of Conduct Procedures, details of complaints made during the period of 1 September to 31 August in each year are now provided.

Introduction

Bayside Council has adopted Code of Conduct Procedures based on the 'Model Code Procedures', which are prescribed for the purposes of the administration of the Model Code of Conduct for Local Councils in NSW (the Model Code).

The Model Code and Model Code Procedures are made under sections 440 and 440AA respectively of the Local Government Act 1993 and the Local Government (General) Regulation 2005.

The Procedures support Council's Code of Conduct. They outline the administrative framework, including how complaints are made and managed, and reporting requirements. This report fulfils the requirements of the legislation and the Procedures.

Bayside Council's Commitment

Council is committed to setting, promoting and expecting ethical and behavioural standards that are higher than the abovementioned Model Code. In particular, Council's Code and the Gifts and Benefits Policy require that:

In normal circumstances, all gifts and / or benefits offered to a Council official of Bayside Council are to be declined. No gift or benefit will be personally retained by a Council official.

Council has appointed a Complaints Coordinator and is committed to managing the complaints process with rigor, impartiality and in accordance with the Procedures.

The statistical information on Code complaints (about the Mayor, Councillors [or Administrator] and General Manager) is to be reported to Council within 3 months of the end of September of each year.

For the relevant period (1 September 2016 to 31 August 2017) Council was under administration from 9 September 2016 ceasing on 9 September 2017. The Administrator was subject to the reporting requirements.

Statistical Information on Code Complaints (1/9/2016 - 31/8/2017)

DETAILS	NUMBER
The total number of Code of Conduct complaints made about the Administrator and the General Manager under the Code of Conduct in the year to September.	0
The number of Code of Conduct complaints referred to a conduct reviewer.	0
The number of Code of Conduct complaints finalised by a conduct reviewer at the preliminary assessment stage and the outcome of those complaints.	0
The number of Code of Conduct complaints investigated by a conduct reviewer.	0
The number of Code of Conduct complaints investigated by a conduct review committee.	0
Without identifying particular matters, the outcome of Code of Conduct complaints investigated by a conduct reviewer or conduct review committee under these procedures.	Nil
The number of matter reviewed by the Office and, without identifying particular matters, the outcome of the reviews.	0
The total cost of dealing with Code of Conduct complaints made about the Administrator and the General Manager in the year to September, including staff costs.	\$0

PUBLIC INTEREST DISCLOSURES

Council has adopted a Public Interest Disclosures Policy in accordance with the requirements of the Public Interest Disclosures Act 1994. The Policy provides a mechanism for Council officials to make protected disclosures about serious wrongdoing.

There was one (1) public interest disclosure received by Bayside Council during the 2016/17 reporting year and it was referred to the Independent Commission Against Corruption (ICAC). No response has been received.



ACCESS TO INFORMATION

Government Information (Public Access) Act 2009 - Section 125

Activity Report

The Government Information (Public Access) Act 2009 gives members of the public a means to access Government Information. Information is restricted only when there is an overriding public interest against disclosure. Allowing access to Council information and documents engenders a more open, accountable, fair and effective government.

Council received 1058 requests for information in this reporting period. Forty four formal access applications were received. All other requests were dealt with as open or informal requests.

Council is proud of these statistics as it indicates information is being provided informally, without requiring a formal access application and accompanying fee, and facilitating improved public access to Government Information in accordance with the intentions of the GIPA Act.

Obligations under the GIPA Act

Review of Proactive Release Program - Clause 7(A)

Under Section 7 of the GIPA Act, agencies must review their programs for the release of government information to identify the kinds of information that can be made publicly available. This review must be undertaken at least once every 12 months.

Our agency's program for the proactive release of information involves identifying documents and information consistently applied for, and making these documents available online where possible.

Throughout this reporting period Council received an increased number of requests to view Complying Development documents submitted to Council by Private Certifiers.

As a result of this review Council is currently investigating options to make these documents more accessible to the public, which may include making the documents available online, subject to copyright restrictions.

Number of Access Applications Received - Clause 7(B)

During the reporting period, our agency received a total of 44 formal access applications (including withdrawn applications but not invalid applications). Two applications were brought forward from the previous reporting period and decided during this reporting period. Forty two formal access applications in total were decided in this reporting period.

Number of Refused Applications for Schedule 1 Information - Clause 7(C)

During the reporting period, our agency refused no requests because the information requested was information referred to in Schedule 1 of the GIPA Act.

Statistical information about access applications - Clause 7(d) and Schedule 2

	TABLE A: I	NUMBER OF APP	LICATIONS BY T	PE OF APPLICAN	NT AND OUTCOM	E*		
	Access granted in full	Access granted in part	Access refused in full	Information not held	Information already available	Refuse to deal with application	Refuse to confirm or deny whether information is held	Application withdrawn
Media	0	0	0	0	0	0	0	0
Members of Parliament	0	0	0	0	0	0	0	0
Private sector business	19	0	0	1	0	0	0	1
Not-for-profit organisations or community groups	2	1	0	0	0	0	0	0
Members of the public (application by legal representative)	10	0	0	3	0	0	0	0
Members of the public (other)	6	1	0	0	0	0	0	0

	TABLE B: NUMBER OF APPLICATIONS BY TYPE OF APPLICATION AND OUTCOME							
	Access granted in full	Access granted in part	Access refused in full	Information not held	Information already available	Refuse to deal with application	Refuse to confirm or deny whether information is held	Application withdrawn
Personal information applications	0	0	0	0	0	0	0	0
Access applications (other than personal information applications)	37	1	0	4	0	0	0	1
Access applications that are partly personal information applications and partly other	0	1	0	0	0	0	0	0

TABLE C: INVALID APPLICATIONS					
Reason for invalidity	Number of applications				
Application does not comply with formal requirements (section 41 of the Act)	0				
Application is for excluded information of the agency (section 43 of the Act)	0				
Application contravenes restraint order (section 110 of the Act)	0				
Total number of invalid applications received	0				
Invalid applications that subsequently became valid applications	0				

TABLE D: CONCLUSIVE PRESUMPTION OF OVERRIDING PUBLIC INTEREST AGAINST DISCLOSURE: MATTERS LISTED IN SCHEDULE 1 OF THE ACT					
	Number of times consideration used*				
Overriding secrecy laws	0				
Cabinet information	0				
Executive Council information	0				
Contempt	0				
Legal professional privilege	0				
Excluded information	0				
Documents affecting law enforcement and public safety	0				
Transport safety	0				
Adoption	0				
Care and protection of children	0				
Ministerial code of conduct	0				
Aboriginal and environmental heritage	0				

TABLE E: OTHER PUBLIC INTEREST CONSIDERATIONS AGAINST DISCLOSURE: MATTERS LISTED IN TABLE TO SECTION 14 OF THE ACT		
	Number of occasions when application not successful	
Responsible and effective government	0	
Law enforcement and security	0	
Individual rights, judicial processes and natural justice	0	
Business interests of agencies and other persons	1	
Environment, culture, economy and general matters	0	
Secrecy provisions	0	
Exempt documents under interstate Freedom of Information legislation	0	

TABLE F: TIMELINESS			
	Number of applications		
Decided within the statutory timeframe (20 days plus any extensions)	44		
Decided after 35 days (by agreement with applicant)	0		
Not decided within time (deemed refusal)	0		
Total	44		

TABLE G: NUMBER OF APPLICATIONS REVIEWED UNDER PART 5 OF THE ACT (BY TYPE OF REVIEW AND OUTCOME)				
	Decision varied	Decision upheld	Total	
Internal review	0	0	0	
Review by Information Commissioner*	0	0	0	
Internal review following recommendation under Section 93 of Act	0	0	0	
Review by NSW Civil and Administrative Tribunal	0	0	0	
Total	0	0	0	

TABLE H: APPLICATIONS FOR REVIEW UNDER PART 5 OF THE ACT (BY TYPE OF APPLICANT)			
	Number of applications for review		
Applications by access applicants	0		
Applications by persons to whom information the subject of access application relates (see Section 54 of the Act)	0		

APPENDIX

Download the "Administrator's End of Term Report on Council's website at:

www.bayside.nsw.gov.au/EndOfTermReport

