

Acknowledgement of Country

Bayside Council acknowledges the Traditional Custodians, the Gadigal/Bidjigal people of the Eora Nation.

The people of the Eora Nation, their spirit and ancestors will always remain with our waterways and the land - our Mother Earth



Table of Contents

Mayor's Message	4
Message from the General Manager	5
PART ONE	
Your Councillors	8
About Bayside	10
Our priorities for the future of Bayside	12
10 Bold Moves	13
Events & Festivals	21
Your Council	24
Integrated Planning & Reporting	28
Supporting strategies	31
How to read this plan	37
2023/24 Operational Plan	38

Theme One	38
Theme Two	45
Theme Three	51
Theme Four	59
PART TWO	
Revenue policy	72
2023/24 Budget	93
	112
City Projects Program	112
City Projects Program	112
City Projects Program ANNEXURE A	112



Mayor's Message

Dr Christina Curry Mayor, Bayside Council

I am pleased to present Bayside Council's *Delivery Program 2022-2026* and the *Operational Plan & Budget for 2023/24.* These documents contain the strategies that reflect Council's priorities over the next four years and the specific actions we plan to undertake to implement them.

We are so proud of our beautiful Bayside area and it is Council's mission to keep improving all that you can see and all that you experience across every interaction you have with Bayside Council.

The strategies were developed in response to community feedback, emerging priorities, and opportunities for improvement.

Our priorities include delivering vibrant, well maintained public places, environmental sustainability, place activation, improved customer experience, engaging community events, support for our local businesses and residents and better communication with all our stakeholders.

Our plans are underpinned by a strong commitment to providing excellent customer experience and always acting with integrity. We do this whilst focusing on financial stability, good governance, and economic, cultural, and environmental leadership.

We will continue to work on several major projects which will improve the quality of life for residents like the upgrade of Botany Aquatic Centre and Barton Park. Both will bring much needed recreational facilities to Bayside. Council plans to invest over \$250 million over the life of the Delivery Program in upgrading and improving our assets, with \$15 million on our playgrounds, across Bayside.

On behalf of myself and my fellow Councillors, I thank you for taking the time to review our plan and provide submissions and feedback.

I look forward to working with all of our Bayside community to build a better, brighter future for everyone to share.





Message from the General Manager

Meredith Wallace General Manager, Bayside Council

I am pleased to present Bayside's *Delivery Program 2022-2026* and *Operational Plan* & Budget 2023/24.

The Delivery Program outlines the strategic priorities of our new Council to deliver the vision and aspirations of the community contained in the *Community Strategic Plan: Bayside 2032.* The Operational Plan contains the activities and actions Council will undertake for the financial year in accordance with the adopted budget.

These actions directly align to the themes in *Bayside 2032* that residents told us were important to them:

- ► Theme One: In 2032 Bayside will be a vibrant place
- ► Theme Two: In 2032 our people will be connected in a creative City
- ▶ **Theme Three:** In 2032 Bayside will be green, resilient, and sustainable
- ► Theme Four: In 2032 we will be a prosperous community

This year's Operational Plan is year two of our current Delivery Program and builds on the work we commenced in 2022/23. We continue to plan for and deliver significant outcomes for the community, while enhancing community awareness around the environment and social issues, as well as taking us forward in the post pandemic era.

Our staff have managed to find innovative ways to keep in contact and support vulnerable community members and continue to deliver programs that maintain and strengthen connections.

Getting the priorities right and staying within budget can be challenging but we are fortunate to have a highly qualified and adaptable management team who have a strong vision and clear understanding of the work that needs to be done to make Bayside a great place to live, work and play for everyone. I am grateful to them for their visionary leadership and commitment to their work.

Council prides itself on its commitment to serving the community and providing the best services we can, and I look forward to working with my Executive Team, the elected representatives and the community over the next 12 months to continue building a strong and resilient Bayside.





Your Councillors

WARD 1



Dr Christina Curry Mayor

Scott Morrissey

Deputy Mayor

Jennifer Muscat

Councilor



Jo Jansyn



WARD 2

Councilor



Ann Fardell Councilor



Michael Nagi Councilor

WARD 3



Bill Saravinovski Councilor



Andrew Tsounis Councilor



Greta Werner Councilor

WARD 4



Joe Awada Councilor



Liz Barlow Councilor



Mark Hanna Councilor

WARD 5



Ed McDougall Councilor



Heidi Lee Douglas Councilor



Paul Sedrak Councilor



About Bayside

Bayside Council was formed in September 2016, following the amalgamation of the City of Botany Bay Council and Rockdale City Council. Bayside is a cultural mix of communities from Australia and all over the world living in a diverse landscape of urban sprawl, medium density and high-rise development, alongside beautiful beaches, parklands, and natural wetlands. The area has an emerging identity and a future filled with promise and opportunity.

Central to the area are the state significant transport hubs of Kingsford Smith International Airport in Mascot and Port Botany container terminal which provide an entry point for NSW's ever-expanding tourism industry and a central location for the distribution of goods into and around Australia.

The local government area stretches over 29 suburbs from Bexley and Kingsgrove in the west, to Pagewood and Daceyville in theeast, Arncliffe in the north through to Mascot and down to the coastal communities of Brighton Le Sands and Sandringham.

Located in Bayside are the two trade gateways of Sydney Airport and Port Botany. These trade gateways are important to the economy of Sydney and the nation. The trade gateways are supported by large areas of industrial employment and urban services land, including the Botany Industrial Park, and transport infrastructure providing connections to destinations across the city and NSW. The supporting precincts enable these trade gateways to operate as effectively as possible and are critical for their ongoing operations.

Changing and emerging patterns of employment coupled with improvements to existing public transport links and State Government plans for new Train Links and light rail services will strengthen Bayside's position as a location of choice for residential living.



Who lives here?

Bayside has a population forecast of 186,985 people (ABS ERP 2023). This is projected to increase by 12.25% to around 209,896 people in 2036. 46.7% of the community were born in Australia. 73.2% are Australian citizens.


The Bayside community is diverse with 48.1% of the population born overseas practicing more than 60 religions.

In 2021, the Aboriginal and Torres Strait Islander people represented 1.1% of the population of Bayside Council

The main overseas countries of birth are China, Nepal, Indonesia, Greece, and the United Kingdom. 51.5% speak a language other than English at home. 7.8% of residents do not speak English fluently.

The largest changes in the age structure in this area between 2016 and 2021 were in the age groups:

- Young workforce (25 to 34) (+5,861 people)
- ▶ Parents and homebuilders (35 to 49) (+4,595 people)
- ▶ Seniors (70 to 84) (+2,368 people)
- ➤ Older workers and pre-retirees (50 to 59) (+1,969 people)



Where do we live

Increasing urbanisation of the area into increasing numbers of medium and high-density housing has impacted on where and how we live. Bayside is spread over 50 square km with 35.6 persons for every hectare.

In 2021 the dominant household type in Bayside was couple families with dependents and will remain the dominant household type by 2036.

In the Bayside area, 52% of households were purchasing or fully owned their home, 36.9% were renting privately, and 3.3% were in social housing. While 28.8% of these households are lived in by couple families with children, 24% house people living alone.

35.9% of Households are in rental stress and 23.1% are in mortgage stress. This means these households are spending more than 30% of their income on these basic housing costs. This stress is more pronounced in some areas of Bayside than others.

Our priorities for the future of Bayside

What we heard from you

We engaged with the community on their vision and aspirations when we developed our Community Strategic Plan: Bayside 2032.

The newly elected Council used this feedback to develop their priorities to deliver those community outcomes through strategies and actions.



10 Bold Moves

These are our strategies and Capital Projects that are transforming the future of Bayside and will deliver significant benefits to the community by addressing future needs as Bayside grows.

Our 10 Bold Moves are actions that will:

- ▶ Deliver significant outcomes for the community through signature, high profile projects.
- ► Address key global trends around enhanced community awareness of environmental and social issues.
- ► Take the community forward in the post pandemic era.

The City Projects Program outlines Council's plan for renewal, expansion and/or new infrastructure, property, plant, and equipment (IPPE) assets.

These community owned assets help to support the many services and facilities provided to the public such as parks and open space, playgrounds, footpaths, public swimming pools, roads, stormwater systems, community buildings and libraries.

The investment of community funding in these assets helps to ensure the availability of these services for current and future generations of Bayside residents.



Environment & Resilience

We understand the environmental challenges that our community faces, and the need to act proactively on environmental sustainability, the natural environment, climate change, natural disaster preparedness, circular resource solutions and resilience. You, the Bayside community, told us that these are the most important issues for you when we developed this Delivery Plan.

We have listened to you and are taking a long-term approach to protect our precious resources, waterways, wetlands and wildlife, and our connected green spaces. We will make our Bayside streets and neighbourhoods greener by planting more trees.

We will develop an Environmental Strategy and Resilience Action Plan for Bayside. This Strategy aims to empower our community to survive, adapt and thrive no matter what challenges we face as a community.

We will take an evidence-based approach to embrace innovation and new technologies including electric vehicles, alternative energy, and real time flood monitoring. We will engage and partner with the community, government, and industry to avoid waste, reduce consumption, reuse valuable resources, recycle, and move toward a more circular economy where materials and products are valued and preserved.

We will work with federal, state, and regional organisations to provide and promote active transport via cycleways and footpaths.

Council has set ambitious goals for this Delivery Program and we are determined to achieve them with the help our of community. Council has adopted a transparent and interactive process where the community will be encouraged and inspired to take real action to improve the environment and our quality of life through community reporting, shared values, and learning.



Barton Park

Total Investment Value: \$47.8m

Completion: April 2024

Objectives:

- Provide playing fields and other sporting facilities for active recreation to meet sporting group and user needs
- ► Improve amenity and lighting to meet user groups and regulatory requirements
- ➤ Upgrade site conditions in accordance with the opportunities identified in the Environmental Management Plan
- ► Improve interface with Landing Lights Wetlands and other adjacent open space
- ► Improve landscape and biodiversity outcomes through increased plantings
- ► Identify integrated movement network with connections to adjacent areas
- ► Increase safety using Safety by Design (CPTED) principles



Boulevarde Car Park Redevelopment

The primary objective of the Boulevarde Car Park Redevelopment is to address the shortfall in public car parking spaces within the Brighton Le Sands core area.

The project will investigate the delivery of a community focused outcome for the site possibly involving limited commercial use with a parking capacity in excess of 500 spaces.

Botany Aquatic Centre Redevelopment

Total Investment Value: \$53.7m **Completion:** Summer 2025/26

The planned upgrade will future proof the much-loved

Centre for generations to come including:

- ▶ A 50-metre outdoor competition pool
- ► An indoor learn to swim pool
- ► A 25-metre indoor lap pool
- Adventure slides/major water play/splash pad
- ► A new building including entrance, amenities, change rooms and café
- New grandstand
- Landscaping works to the open green space
- ▶ Health and fitness/gym space
- Community/child minding space

Le Beach Hut

Total Investment Value: \$3.8m. **Completion:** 2024

The upgrade of the existing café building. The project aims to provide improved facilities for the community and will include:

- ▶ 200 sqm café/restaurant with associated kitchen, storage amenities.
- Outdoor dining.
- Public amenities including one accessible toilet and one unisex family toilet




Town Park (4 Guess Ave, Wolli Creek)

Total Investment Value: \$2.25m. **Completion:** September 2023

The acquisition of the site at 4 Guess Avenue from Property NSW has allowed Council to design a new Town Park to service the recreational needs of the local community in an area of highdensity development, that will feature:

- Grassed open space for picnics and play
- Multi-purpose active space with sports surfacing, including basketball hoops
- Variety of shaded playspaces and provision of a picnic shelter
- ► Range of seating throughout park
- ► New tree and mass plantings for shade and habitat
- ► Lighting throughout park



Angelo Anestis Aquatic Centre

In late 2022, Council resolved to directly run the Angelo Anestis Aquatic Centre in Bexley when the existing management agreement expired.

The transition model involves Council taking over full centre management and administrative control from 1 July 2023.

Council will ensure the continuity of existing aquatic functions and services to minimise the disruptions to the community.


These include

- Lifeguard services
- ► Learn to Swim programs
- Health Club
- Kiosk
- directly resourcing centre management, customer service, administration, bookings, and maintenance functions.

Customer Experience

Our bold move is to become a customer focused organisation. This means that in time we will have achieved, across the organisation:

- ▶ Increased ease when dealing with Council.
- Increased digital channels for customers enabling greater options for selfservice when desired.
- Changes in customer service solutions to support changing community expectations.
- ▶ Delivering a knowledgeable service with a personalised, easy, and simple transition between channels that are consistent in tone, content, navigation, capability, and functionality.
- ▶ An increased desire and capability to observe and capture the voice of the customer at key touchpoints.
- ▶ An uplift in the skills of our people to contemporary service interaction standards reflecting the changing needs particularly related to empathy and enquiry resolution.
- ▶ All areas of the organisation becoming more engaged and aware of the customer's needs.
- ▶ Whole-of-Council ownership for improving customer service.
- ► More operational decisions are based on customer-centric value improvements.
- ▶ A recognition of how changes in society such as working from home and the global pandemic has impacted our business and service offering and those of our residents and businesses.



Rockdale Community Cultural Centre

Total Investment Value: \$2.3m. **Completion:** 2024

The project involves construction of a new community cultural centre that will turn the original disused Church Hall into a Community Centre that can also be used for Council events and cultural activities.

The adjoining Chapel will be demolished to extend the park space area with a lawn suitable for community use when hiring the Community Centre. The project includes:

- ► Facilities for travelling and temporary visual arts exhibitions
- ▶ a new community park
- ▶ a new flexible community and cultural space with hireable rooms
- outdoor hire space in conjunction with the community room
- supporting infrastructure, including high quality IT capabilities



Rockdale Town Centre

The Rockdale Town Centre Masterplan aims to establish a unique identity for Rockdale and aims to:

- ► Grow the town heart and civic role
- ▶ Increase the vitality and lifestyle
- Improve the pedestrian experience
- Strengthen the Centre's economic hubs
- Provide convenient and legible access for visitors

Events, Festivals and Programs at Bayside

The annual events program is a whole of council approach, covering major community events, special events celebrating national weeks or days, business as usual programs and one-off events. The major events bring our communities together to celebrate and share experiences such as our Multicultural Spring Fair while the smaller business as usual programs provide regular learning experiences for the younger members of our community, or an opportunity for our seniors to enjoy activities and companionship.

Key Events are highlighted in the following pages and a full list can be found on our website.



Food & Wine Festival



Environmental Programs



Community Events



Library Activities & Programs

Key Events and Festivals



- NAIDOC Week
- National Tree Day
- Winter Holiday Program



- Halloween Movie Night
- Migrant Information Day
- Recycling Drop-off Event
- Transitioning to School session
- Small Business Month



- Photography Awards Presentation
- Book Week



- Food & Wine Festival
- 16 DAYS of ACTIVISIM -Community Walk against Domestic Violence
- Flag & Card Winners Presentation
- Remembrance Day
- Botany Historical Trust AGM & Christmas Function



- Spring Fair
- National Citizenship Ceremony
- Father's Day Tree Planting
- Dementia Action Week
- Book Week Award Presentation Evening
- Christmas Flag & Card Competition



- Seniors Christmas Function
- DISABILITY AWARENESS WEEK
- Christmas Flags & Decorations installed
- Movie & Carols Nights
- Bayside Community Christmas Function

Key Events and Festivals



- Australia Day Activities
- Citizen of the Year Announcement



- Lunar New Year
- Mardi Gras Street Banners & Billboards



- International Women's Day
- SENIORS WEEK



- Anzac Day Dawn Service
- Ramadan Street Festival
- YOUTH WEEK
- Arts & Culture Festival/Program
- Mascot RSL March



- Seniors' High Tea Sessions
- Reconciliation Week
- Mother's Day Tree Planting
- Photography Competition



- World Environment Day
- Refugee Week
- Community Grant Presentations

Your Council

Local government plays a key role within Australia's system of government. It is the level of government closest to the people and gives people a say in matters affecting their local area.

Bayside Council was formed in September 2016, following the amalgamation of the City of Botany Bay Council and Rockdale City Council. Bayside Council works within the laws established by NSW Parliament and the legislative framework outlined under the NSW Local Government Act 1993.

This framework gives Council broad powers to plan for and provide a wide variety of services and functions and enforce relevant federal, state, and local laws for the community. These include those affecting public health, traffic, parking, and animal management.

Additionally, Councils establish and maintain community infrastructure such as community buildings, libraries, sport and recreation facilities, parks, gardens, and roads.

Council is constantly reviewing its policies, practices, and procedures to ensure it is providing continual improvement and good governance to the community.



Governance Framework

Principles of Good Governance

Good governance exists when Council makes decisions for and on behalf of its community. Council has a good Governance Framework in place to ensure Council can make the best possible decisions. The key characteristics of good decision making are:

▶ Accountability

Local government has an obligation to report, explain and be answerable for the consequences of decisions it has made on behalf of the community it represents.

Transparency

People should be able to follow and understand the decision-making process. This means that they will be able to clearly see how and why a decision was made – what information, advice and consultation Council considered, and any legislative requirements Council was required to follow.

Equity

Local government should always try to serve the needs of the entire community while balancing competing interests in a timely, appropriate, and responsive manner. This means that all groups, particularly the most vulnerable, should have opportunities to participate in the process.

Participation

Anyone affected by or interested in a decision should have the opportunity to participate in the process for making that decision. A community's wellbeing results from all its members feeling their interests have been considered by Council in the decision-making process.

Implementation

Local government should implement decisions and follow processes that make the best use of the available people, resources, and time to ensure the best possible results for their community.



Decision Making

Effective decision-making demonstrates to the community and other stakeholders that Council is operating with transparency, probity, and in the best interests of all concerned. Sound decisions withstand scrutiny by regulators, courts, and the media.

Decision-making occurs at many levels within Council - it is supported by various forums that comprise Councillors, staff, community members and/or independent specialists. Council strives to have effective decision-making processes in place that underpin excellence in governance.

There are principally four groupings of meetings:

- ➤ Councillor meetings (Council, Councillor Information Sessions)
- ➤ Statutory Committees
 (Local Planning Panel, Audit Risk & Improvement Committee (ARIC), Flood Plain Management and Traffic)
- Committees (City Planning and Environment, City Services, City Works & Assets, and Corporate Performance)
- ► Administrative Committees (Executive and Leadership, Strategic Asset Management Committee)



Service Reviews

Service delivery reviews form part of best practice for Council to ensure that they are delivering appropriate services to meet community needs. They ensure Council takes a targeted approach to delivering services effectively and forms part of a continuous improvement process, so Council is efficient in its service delivery.

Bayside has recognised that service reviews are a key part of its business improvement program and have worked at advancing corporate culture over the last few years. The work started with the checking Improvement vs Transformation that identified projects and has seen the completion or near completion of many.

The Business Transformation Business Unit developed a medium-term delivery program to identify projects to be delivered over four financial years, and targets areas for improvement, or initiatives that would provide benefit to Council.

Council is now working towards developing a more complete service review program with selected reviews to be conducted in the short, medium, and long term.

Organisational Structure

Council

General Manager











Office of the General Manager

Business Transformation

City Projects

Communications & Events

Office of the Mayor

City Infrastructure

Development Services

> Strategic Planning

Community Life

Compliance & Community Safety

Environment & Resilience

Libraries & Lifestyle **Customer Experience**

Finance

Governance & Risk

Information Technology

Procurement & Fleet

Property

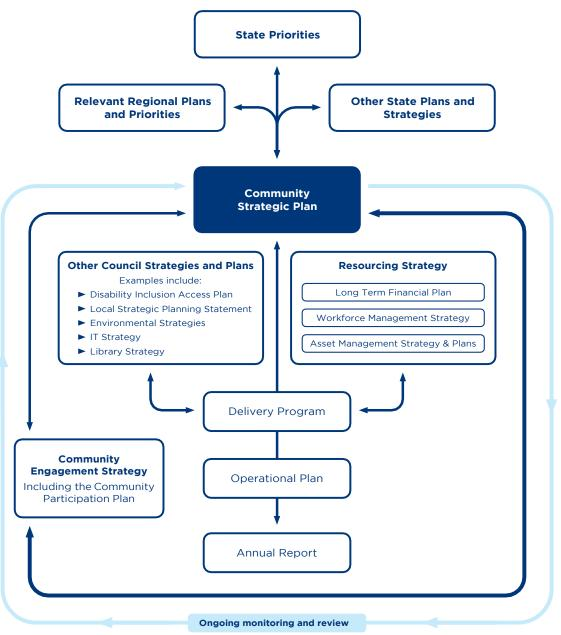
City Works

Parks & Open Space

Waste & Cleansing Services

Nursery

Integrated Planning & Reporting



How our plans work together

The Integrated Planning and Reporting (IP&R) Framework allows Council to bring all our plans and strategies together so that we have a clear vision and an agreed roadmap for delivering community priorities and aspirations. It requires us to take a long-term approach to planning and decision making and emphasises the responsibility to deliver and report back to the community on our progress.

The Community Strategic Plan Bayside 2032 (CSP)

is the highest-level plan and identifies our community's priorities and aspirations for the next 10+ years and contains strategies on how we can work towards achieving these goals.

The Community Engagement Strategy (CES)

supports the development of all our plans, policies, programs, and key activities. The CES ensures effective and meaningful engagement with communities to inform the vision and direction of Council.

The Delivery Program (DP)

is the 4-year commitment by each new Council on what they will prioritise in the CSP during their term of office.

The Operational Plan (OP)

contains the actions that will be scheduled each year to progress the commitment of the DP.

The Resourcing Strategy (RS)

has the responsibility to clearly articulate how Council will implement and resource the community's vision. It has three components: Long Term Financial Plan, Workforce Management Strategy and Asset Management Strategy & Plans.


Long-Term Financial Plan (LTFP) is a 10-year rolling plan that informs decision making and demonstrates how the objectives of the CSP and commitments of the DP and OP will be resourced and funded. The LTFP captures financial implications of asset management and workforce planning by identifying how additional assets will be funded, or existing assets renewed or upgraded and what provisions are made for changes to service levels.



▶ Workforce Management Strategy (WMS) is a proactive, 4-year document that shapes the capacity and capability of the workforce to achieve council's strategic goals and objectives. It must also have regard to the ICT Strategy. It clearly identifies how future staffing and skills requirements will be met, such as through recruitment, staff progression and development, internal redeployment, and succession planning.

Asset Management Strategy & Plans (AMS)

key objective is to provide the most cost-effective level of service required by the community in line with the CSP. Levels of service are key business drivers for asset planning, along with technical requirements that ensure asset sustainability. Assets may include roads, water and sewerage systems, drains, bridges, footpaths, buildings, recreational facilities, parks, and gardens.



Supporting Strategies

Community Engagement & Communications Strategy

Bayside Council's Engagement and Communications Strategy has been designed to clearly state how and when the community will be engaged in Council's decision-making processes so that we can work towards shaping a future for Bayside that reflects community aspirations and meets local needs.

Community engagement is how Council connects with the community to seek their opinion on the plans, projects and policies being developed. A coordinated and strategic approach to community engagement and communications aims to:

- Inform decision-making
- Build relationships and trust
- Strengthen community
- Build a sense of belonging
- Keep the community informed of engagement activities

Community engagement improves the efficiency and effectiveness of Council by ensuring that Council is aware of and responsive to community concerns. It also ensures that the community has a broad understanding of the functions and constraints of local government.



Information Technology (IT)

Strategy 2022-2024

Embracing data and digital technology, the IT Strategy identifies a significant opportunity for Council to deliver better quality and more personalised services for our community by enabling staff to focus on higher-value work. This will enhance the quality of our services for all Bayside residents, businesses, and visitors. Recent challenges in the world have highlighted the importance of having strong and streamlined IT systems and processes.

Responding to shifting circumstances with agility and within a complex and evolving cyber security environment requiring a strategy that enables valuable, resilient, and secure digital assets as well as intelligent and trusted services. The IT strategy will guide Council's investment decisions, approaches, and practices through to 2024 and beyond. We aspire to ensure that everything we do has the customer in focus, that our IT systems and services rest on flexible, scalable, and efficient foundations.

The significant investment over the three years will commence with the rollout of the strategy and will see benefit realisation beginning as early as 2023/24. Our IT Strategy will set bayside up to evolve and adapt and we will be well-positioned to serve our community and maintain the public's confidence that we are doing our best, with the best tools available, in their best interests.

Our Bayside IT Vision



Digital

Online, virtual services, enabling excellent service experiences for customers and staff



Smart

Automate process through technology and introduce capability to deliver technology change



Connected

Implement coordinated, business led solutions that connect people, systems and data securely and responsively, from anywhere, anytime



Major Projects

- Modern workplace
 Device rollout
- Employee self service/ online time sheets
- ► IT operating model implementation
- Review of property and rating system, and HR and payroll



Major Projects

- Cloud hosting migration
- ► Records management
- Master data management



Major Projects

- Strategic asset management
- Network Modernisation
- Implement outcomes of review of records management system

Customer Experience

Aim

The Customer Experience Strategy 2023-2026 sets out the long-term vision and strategic direction alongside a three-year action plan to ensure that we provide the services and standards our customers need and expect now and into the future.

The strategy is the first for Bayside Council since the former City of Botany Bay and former Rockdale Council amalgamated in 2016. It provides a holistic vision for what is Exceptional Customer Service and a road map on how we will achieve that vision.

Objective

The Customer Experience Strategy aligns with our organisation values and assists in further defining 'Exceptional Service' standards. The document sets a clear vision and direction for the organisation to consistently deliver exceptional customer service that our community want, need, and expect now and into the future.





Customer Experience Strategy2023-2026



Library Strategy

Bayside Libraries help to make our community stronger by encouraging and enabling lifelong learning, providing spaces and services where everyone is welcome, supporting digital inclusion and connecting people to each other, to Council and to local services.

The first Bayside Library Strategy, 2022-2025 sets out a long-term vision and strategic direction alongside a three-year action plan for Bayside Libraries to ensure that our services remain relevant, efficient, and impactful into the future and has six strategic focus areas;

▶ Community

Bayside library services are focal points for community life, strengthening social cohesion, resilience, and wellbeing for community members of all ages, abilities and cultural backgrounds. We listen to our community to promote and continually improve our services.

Spaces

Bayside libraries are modern, comfortable, and welcoming community hubs that provide a range of flexible spaces where everyone can shape their own experience - from quiet study to noisy play or collaboration. Our library network enables equitable access across our growing and changing LGA.

Programs

Bayside libraries work in partnership to deliver inclusive programs and initiatives that support literacy, lifelong learning, creativity and bring people from diverse backgrounds together around shared interests and experiences.

▶ Collections

Bayside libraries provide dynamic physical and digital collections in a range of formats and languages that evolve based on the needs and interests of our community. Our local history collections are shared and preserved for future generations.

▶ Technology

Bayside libraries provide access to contemporary technology resources, support, and skill- development opportunities that support our community to learn, work and collaborate.

Systems and processes

Bayside Libraries are well-managed, sustainable, and resourced to meet the needs of our growing and changing community. Our highly valued staff have the skills and resources to support our community and provide excellent customer service.

Delivering on the vision

The themes from the CSP for the Delivery Program and Operational Plan are:



Theme

In 2032 Bayside will be a vibrant place

Neighbours, visitors, and businesses are connected in dynamic urban environments. People are proud of living and working in bayside. Built forms are sympathetic to the natural landscape and make our area a great place to live.



Theme Two

In 2032 our people will be connected in a creative city

Knowledge sharing and collaboration ensure that we have the expertise and relationships to lead with integrity, adapt to change, connect vulnerable people to community, build resilience and effectively respond in times of adversity and stress. Our strong connections help our diverse community to equally valued.



Theme Three

In 2032 Bayside will be green, resilient, and sustainable

Our natural assets and biodiversity are protected and enhanced through collaborative partnerships, to benefit a healthy environment now and in the future. The community is resilient, and confident in its ability to work together to thrive, adapt and recover from risks and climate events. Energy, resources, and waste are managed sustainably.



Theme Four

In 2032 we will be a prosperous community

Business innovation, technology, flourishing urban spaces and efficient transport attract diverse business, skilled employees and generate home-based business. Growth in services to the local community generate employment support, a thriving community. and livelihoods. Council is viable across its quadruple bottom line: social, environmental, economic, and civic leadership.

Delivery Program

This Delivery Program shows our response to the community's long-term goals, identified through community engagement, and documented in the Community Strategic Plan. It is a commitment to our community from the elected Council and identifies the actions our organisation will take to work towards that commitment.

As well as the work that we do throughout the LGA, Council has an important role to play in advocating for and partnering with other agencies to achieve local outcomes.

The Delivery Program is linked to the Resourcing Strategy (Workforce Management Plan, Long-Term Financial Plan and Asset Management Strategy and Plans). They have been developed together to ensure that Council is in the best possible position to deliver community priorities while continuing to provide services at current levels.

The 2022-2026 Delivery Program is designed as the single point of reference for activities undertaken throughout the organisation for 2023/24. All plans, projects, activities, funding, and resource allocations are directly linked to the Delivery Program. The Delivery Program is structured on the themes outlined in the *Community Strategic Plan: Bayside 2032.*

Operational Plan

The Council's one-year Operational Plan for 2023/24 sits within the Delivery Program. It spells out the actions and projects that will be undertaken by the Council in 2023/24 financial year towards achieving the commitments made in the Delivery Program and Community Strategic Plan.

The Operational Plan also provides detailed information on the budget including a breakdown on each service area, our revenue policy which sets out the rates, charges and levies which form part of our revenue stream, our fees and charges for the services provided, and a list of capital works projects. The Operational Plan is maintained and revised annually to show progress.



How to read the 2023/24 Operational Plan

Delivery

Program

4 years

Strategy

Strategies to

achieve the goals



Reporting our progress

What we plan to do in

this Financial year

Who is responsible

Theme One

In 2032 Bayside will be a vibrant place

Neighbours, visitors, and businesses are connected in dynamic urban environments. People are proud of living and working in bayside. Built forms focus are sympathetic to the natural landscape and make our area a great place to live.



Community Outcome -1.1: Bayside's places are accessible to all

DELIVERY PROGRAM STRATEGY 2022-2026	2023/24 OPERATIONAL PLAN ACTION	MEASURE & TARGET	DIRECTORATE
1.1.1 Create spaces, places and interactions that are safe, accessible, and engaging (Deliver)	1.1.1.2 Delivery of <i>City Projects</i> Program on time and on budget	Measure: Botany Aquatic Centre redevelopment tender awarded Target: June 2024 Measure: Barton Park Target: April 2024 Measure: Sandringham Seawall & Sharepath - under construction Target: June 2024	General Manager's Unit
	1.1.1.3 Develop and maintain key partnerships to improve community safety	Measure: # Police meetings attended Measure: # DFV Partnerships attended Target: Report 6 monthly	City Life
	1.1.1.4 Implement the 'Keeping Children Safe' initiatives in the Community Safety Strategy 2022-2026	Measure: Implement the Child Safety Standards Target: June 2024	City Life
	1.1.1.5 Respond to community complaints about unauthorised development, uses or unsafe structures	Measure: % responded to within 3 days of receipt of complaint Target: 97%	City Life
	1.1.1.6 Roll out opportunities for smart cameras and License Plate Recognition technology to combat illegal parking, anti-social behaviour and increase community safety	Measure: Sandringham expansion Target: February 24	General Manager's Unit

DELIVERY PROGRAM STRATEGY 2022-2026	2023/24 OPERATIONAL PLAN ACTION	MEASURE & TARGET	DIRECTORATE
1.1.1 Create spaces, places and interactions that are safe,	1.1.1.7 Complete the <i>Rockdale Centre Masterplan</i>	Measure: Concept options are prepared for discussion with Councillors Target: June 24	City Futures
accessible, and engaging (Deliver)	1.1.1.8 Her Way Project – improved safety for women and girls around transport hubs	Measure: Project implemented Target: June 24	City Futures
	1.1.1.9 Install permanent beach matting at an appropriate location to improve beach access for people with mobility impairment	Measure: Matting installed Target: June 24	City Life
1.1.2			
Improve availability of parking for residents (Deliver, Advocate)	1.1.2.2 Enforce NSW Road Rules School Parking Patrol Program for 44 schools within the LGA	Measure: # school patrols per annum Target: 500	City Life
(Deliver, Advocate)	1.1.2.3 Redevelopment of the Boulevarde Carpark project	Measure: Detailed design and scope developed Target: June 24	City Performance
		Maria de Porto	0'' 5 '
1.1.3 Promote the provision of affordable housing for those who need it (Partner,	1.1.3.1 Prepare the implementation plan for the Bayside Local Housing Strategy	Measure: Report on progress Target: 6 monthly	City Futures
Advocate)	1.1.3.2 Prepare Affordable Housing Strategy	Measure: Evidence base updated, options paper prepared for Council direction Target: June 24	City Futures
	1.1.3.3 Progress analysis of 3 housing provision investigation areas – Botany Road, West Kogarah and Bexley North	Measure: Analysis undertaken, and first interaction held with Councillors Target: Report on progress	City Futures

DELIVERY PROGRAM MEASURE & TARGET 2023/24 OPERATIONAL PLAN ACTION DIRECTORATE **STRATEGY 2022-2026** 1.1.4 Measure: All parks maintained on a weekly to City Presentation 1.1.4.1 monthly schedule, depending on Ensure all active and passive parks are well Provide safe accessible usage maintained and fit for purpose open space with a range **Target:** ≥ 95% of active and passive recreation opportunities to 1.1.4.4 **Measure:** Playspace Renewals General Manger's match Bayside's growing Undertake the annual Playspace Renewal Target: Report 6 monthly Unit community (Deliver, Partner) & Shade Improvement Program **Measure:** Shade Structures Target: Report 6 monthly **Measure:** Kingsgrove Reserve Amenities **Target:** Report 6 monthly City Presentation 1.1.4.5 Measure: Completed as per schedule Undertake seasonal sports field renovation works program **Target:** ≥ 95% City Presentation 1.1.4.6 Measure: Audit complete Undertake an audit and mapping of current and future approved/funded sport and recreation Target: June 24 assets to inform a future recreation needs study plan 1.1.5.1 1.1.5 Measure: Plan created and implemented City Life Develop a Night-time Economy plan Target: June 24 Welcome visitors and to support the visitor economy and tourists to Bayside promote Bayside as a destination Measure: Map via data, the visitor economy (Partner) **Target:** 6 monthly

Community Outcome - 1.2: Bayside's places are dynamic and connected

DELIVERY PROGRAM STRATEGY 2022-2026	2023/24 OPERATIONAL PLAN ACTION	MEASURE & TARGET	DIRECTORATE
1.2.1 Create green and	1.2.1.1 Maintain all garden areas on council assets	Measure: Regular maintenance (weather permitting)	City Presentation
welcoming streetscapes (Deliver)	within LGA	Target: 8 times a year	

DELIVERY PROGRAM STRATEGY 2022-2026	2023/24 OPERATIONAL PLAN ACTION	MEASURE & TARGET	DIRECTORATE
I.2.2 Ensure public buildings are well maintained as important community	1.2.2.1 Promote and increase usage of community facilities (town halls, community halls, centres, and meeting rooms)	Measure: Utilisation of facilities - #hours booked Target: TBC	City Life
hubs with the opportunity	1.2.2.2	Measure: Transition complete	City Life
or shared and multiple use of facilities (Deliver, Advocate)	Implement the transition plan to directly manage the Angelo Anestis Aquatic Centre back to Council	Target: June 24	
.2.3	1.2.3.1	Measure: Partner with local active transport groups to encourage participation	City Life
Facilitate greater connectivity through active transport (Deliver, Partner, Advocate)	Advocate for better cycling connections and investigate ways to incorporate active transport into existing decision making	Measure: Incorporate Active Transport issues into the existing Traffic Committee Target: Report 6 monthly	
	1.2.3.2	Measure: Report on progress	City Presentation
	Implement the annual Footpath Program	Target: 6 monthly	
	1.2.3.3 Millpond Active Transport link investigation	Measure: Project implemented Target: Project satisfies grant milestones	City Futures
	1.2.3.4 T8 rail corridor Active Transport link investigation	Measure: Project implemented Target: Project satisfies grant milestones	City Futures
1.2.4 Support and deliver cultural and arts facilities, programs, events, and	1.2.4.1 Promote and deliver Bayside Council Annual Events Program which adds value to our community and City, activates public spaces and invigorates town centres	Measure: # events Measure: # participants Measure: Participant satisfaction Target: Report 6 monthly	General Manager's Unit
opportunities (Deliver, Partner, Advocate)	1.2.4.2 Deliver funded priority actions in the Arts & Culture Strategy	Measure: Arts & Culture Policy adopted Target: August 23 Measure: Review Public Arts Policy Target: August 23 Measure: Rockdale Community Cultural Centre design & implementation Target: June 24 Measure: Arts & Culture inclusion in Community events (e.g., NAIDOC) Target: June 24	General Manager's Unit

Community Outcome -1.3: Bayside's places are people focussed

DELIVERY PROGRAM STRATEGY 2022-2026	2023/24 OPERATIONAL PLAN ACTION	MEASURE & TARGET	DIRECTORATE
1.3.1 Activate local areas and town centres with facilities valued by the community (Deliver, Partner)	1.3.1.1 Deliver a range of library programs and initiatives that supports our community	Measure: # attendees Measure: # programs delivered Measure: # library members Target: Report 6 monthly Measure: # Capacity vs Attendance Target: 80% Measure: # library members Target: 80%	City Life
	1.3.1.2 Promote and maximise the use of library spaces and facilities (including public PC's, study spaces and meetings rooms)	Measure: # Facilities bookings Measure: # of hrs of PC bookings Measure: # Physical visits to libraries Target: Report 6 monthly Measure: Bookable Hrs vs Hrs booked Target: Baseline year	City Life
1.3.2 Create and maintain vibrant, visually appealing, and welcoming places with their own village atmosphere and sense of	1.3.2.1 Deliver an efficient street sweeping program across the Bayside Local Government area	Measure: All streets mechanically swept twice per month (weather permitting) Target: 95% Measure: Report on tonnage collected Measure: Report on % street waste recycled Target: 6 monthly	City Presentation
identity (Deliver, Partner, Advocate)	1.3.2.2 Manage removal of Graffiti on Council owned assets	Measure: % of incidents responded to within agreed standard of service Target: 95%	City Life
	1.3.2.3 Progress planning for the upgrade for Le Beach Hut Dolls Point	Measure: Ministerial approval received Target: June 2024	General Manager's Unit
	1.3.2.4 Promote and oversee the use of footways for outdoor dining and retailing	Measure: # of footway licences Target: Report on totals	City Life
	1.3.2.5 Provide an effective and responsive cleaning program of town centres	Measure: Cleaning to be completed at least weekly Target: 95%	City Presentation

DELIVERY PROGRAM STRATEGY 2022-2026	2023/24 OPERATIONAL PLAN ACTION	MEASURE & TARGET	DIRECTORATE
1.3.3 Promote innovative and well-designed local developments which incorporate open space and put people first (Deliver, Partner, Advocate)	1.3.3.1 Manage the Design Review Panel for Development Applications and Planning proposals in accordance with legislative requirements	Measure: Wait time to application assessment due to outstanding applications Target: No delays	City Futures
	1.3.3.3 Prepare submissions and reporting to Council on state significant developments	Measure: DRP meetings are available for referral Target: No delays	City Futures
	1.3.3.4 Provide an effective Development Assessment service	Measure: Median assessment time for applications Target: not exceed 95 days	City Futures

Community Outcome - 1.4: Bayside's transport systemworks

DELIVERY PROGRAM STRATEGY 2022-2026	2023/24 OPERATIONAL PLAN ACTION	MEASURE & TARGET	DIRECTORATE
1.4.1	1.4.1.1 Advocate for improvements in transport	Measure: Opportunities to make submissions and advocate are identified	City Futures
Promote adequate, accessible, reliable public transport for ease of travel to work and leisure (Advocate)	Advocate for improvements in transport	Target: submissions made within time allowed and report to next available Council meeting for endorsement	

DELIVE	RY I	PRO	GRA	M
STDATE	GV	202	2-20	126

2023/24 OPERATIONAL PLAN ACTION

MEASURE & TARGET

DIRECTORATE

1.4.2

Promote Bayside as a 30-minute City where residents do not have to travel for more than 30 minutes to work (Advocate)

1.4.2.1

Advocate and partner with local, state, and national organisations to facilitate and achieve shared objectives that directly benefit our community

Measure: # Initiatives or campaigns we

participate in

Target: Report on opportunities

General Manager's Unit

1.4.3

Support an effective and efficient local road network through investment in maintenance and reduced traffic issues in Bayside (Deliver, Partner, Advocate)

1.4.3.1

Administer Bayside Council's Traffic Committee

Measure: Report on progress

Target: 6 monthly

City Futures

1.4.3.3

Improve road safety and pathways by responding to issues raised with the Traffic Committee

Measure: Report on progress

Target: 6 monthly

General Manager's

Unit

1.4.3.4

Maintain Council's civil assets being roads, drainage, kerb and gutter and footpaths

Measure: Customer requests actioned to agreed

asset condition rating

Target: ≥ 95%

City Presentation

Theme Two

In 2032 our people will be connected in a creative City

Knowledge sharing and collaboration ensure that we have the expertise and relationships to lead with integrity, adapt to change, connect vulnerable people to community, build resilience and effectively respond in times of adversity and stress. Our strong connections help our diverse community to feel equally valued.



Community Outcome - 2.1: Bayside celebrates and respects our diverse community

DELIVERY PROGRAM STRATEGY 2022-2026	2023/24 OPERATIONAL PLAN ACTION	MEASURE & TARGET	— DIRECTORATE
2.1.1	2.1.1.1	Measure: # Meetings attended	City Life
Reflect and celebrate cultural diversity in Bayside's activities (Deliver, Partner)	Support and celebrate our culturally diverse community by being an active participant in the Local Government Migrant Network	Target: Report 6 monthly	
2.1.2	2.1.2.1	Measure: Foreshore Program	City Life
Support cultural and arts events that reflect and involve community	Continue to support the annual <i>Summer</i> Foreshores Program (1 November - Easter long weekend)	Target: May 24	
(Deliver, Partner)	2.1.2.2	Measure: Deliver the following events:	City Life
	Partner with community organisations to deliver	► Seniors Week	
	a wide range of key community events & activities	► Youth Week	
	activities	► Reconciliation Week ► NAIDOC Week	
		► Disability Awareness Week	
		► UN 16 Days of Activism Against Gender-based violence	
		Target: Report 6 monthly	

DELIVERY PROGRAM STRATEGY 2022-2026	2023/24 OPERATIONAL PLAN ACTION	MEASURE & TARGET	DIRECTORATE
2.1.3 Treat community members with dignity and respect (Deliver, Partner, Advocate)	2.1.3.1 Implement the <i>Disability Inclusion Action Plan</i> 2022-2026	Measure: Council staff to undertake Disability + Domestic Violence Training Target: June 24	City Life
2.1.4 Value, respect and celebrate Bayside's shared heritage and	2.1.4.1 Implement Year 2 priorities in Bayside's Local History Collection Management & Access Improvement Plan 2023	Measure: Report on progress Target: 6 monthly	City Life
history (Deliver, Partner, Advocate)	2.1.4.2 Implement the Reconciliation Action Plan 2022-26 - Stage 2 - INNOVATE	Measure: Report on progress Target: 6 monthly	City Life
	2.1.4.3 Install Heritage Interpretation signage	Measure: Audit of existing signage Target: December 23 Measure: Develop standards for signage Target: June 24	City Life

Community Outcome - 2.2: Bayside utilises and benefits from technology

DELIVERY PROGRAM STRATEGY 2022-2026	2023/24 OPERATIONAL PLAN ACTION	MEASURE & TARGET	- DIRECTORATE
2.2.1	2.2.1.1	Measure: Report on progress	City Performance
Harness technological changes and ensure benefits are shared across Bayside (Deliver, Advocate)	Action the initiatives contained in the 3-year <i>ICT Strategy</i>	Target: 6 monthly	

DELIVERY PROGRAM STRATEGY 2022-2026

2023/24 OPERATIONAL PLAN ACTION

MEASURE & TARGET

DIRECTORATE

2.2.2

Promote smart use of technologies to make life better (Advocate, Deliver)

2.2.2.1

Implement online services and smart forms for the community

Measure: Online services and smart forms

delivered for 36 identified

services

Target: June 24

General Manager's Unit

General Manager's

Unit

2.2.3

Provide accessible information and services online and through social media (Deliver)

2.2.3.1

Ensure Council communicates with community in physical and electronic ways to maximise reach

Measure: # newsletters - physical distributed to

targeted locations

Target: 4

Measure: # Bayside enewsletters

Target: 26 per annum

Measure: Social Media followers

Target: 5% increase

Community Outcome - 2.3: The community feels valued and supported

DELIVERY PROGRAM STRATEGY 2022-2026

2.3.1

Engage and communicate with all community members (Deliver)

2023/24 OPERATIONAL PLAN ACTION

2.3.1.2

Develop and launch a new Have Your Say Bayside website to enhance and increase engagement with the decisions of Council **MEASURE & TARGET**

Measure: Website launched

Target: July 23

Measure: Website functionality evaluated

Target: December 23

DIRECTORATE

City Life

DELIVERY PROGRAM STRATEGY 2022-2026	2023/24 OPERATIONAL PLAN ACTION	MEASURE & TARGET	DIRECTORATE
2.3.2	2.3.2.1	Measure: # completed	City Life
Promote access to active recreation, health care and education services	Conduct Food handling workshops with food shops across our Local Government Area	Target: minimum 4	
to support a healthy	2.3.2.2	Measure: Golf course - # bookings	City Life
community (Deliver,	Deliver Sport and Recreation services to	Target: Report 6 monthly	Oity Elic
Partner, Advocate)	the Community through Council's facilities	Measure: Aquatic Centres - # visits	
		Target: Report 6 monthly	
		Measure: # Sport & Recreation Bookable bookings	
		Target: Report 6 monthly	
	0.7.7.1	Macana Danah ang manana	City 1 if-
2.3.3	2.3.3.1	Measure: Report on progress	City Life
Provide services and facilities which ensure	Implement Year 1 of the 3-year Action Plan from the <i>Bayside Library Strategy 2023</i>	Target: 6 monthly	
all community members feel a sense of belonging, including children,	2.3.3.2 Support local youth through provision of youth drop-in and school holiday activities	Measure: Youth outreach activities across Bayside	City Life
families, young people,		Target: Report 6 monthly	
and seniors (Deliver, Advocate)		Measure: Holiday Programs delivered across Bayside	
		Target: 4 holiday periods	
		Measure: Youth events delivered	
		Target: 3 (including Youth Week)	
2.3.4	2.3.4.1	Measure: Time to respond to requests	City Life
Value and acknowledge	Enforce the Companion Animals Act 1988	Target: 100% within 72 hours	Oicy Life
our pets, and welcome them across Bayside (Deliver, Advocate)			

DELIVERY PROGRAM STRATEGY 2022-2026	2023/24 OPERATIONAL PLAN ACTION	MEASURE & TARGET	DIRECTORATE
2.3.5 Work with our partners to ensure flexible care/ support arrangements for seniors, children, people with disability and vulnerable members of our community are available across Bayside (Partner, Advocate)	2.3.5.1 Implement the <i>Age-Friendly Communities</i> Strategy 2022-2026	Measure: An annual calendar of events for older people is produced and implemented Target: June 24	City Life
	2.3.5.2 Investigate feasibility of a Still Gardening	Measure: Report provided to City Services Committee	City Life
	Program for isolated Bayside Seniors	Target: December 23	

Community Outcome - 2.4: The community is united and proud to live in Bayside

DELIVERY PROGRAM STRATEGY 2022-2026	2023/24 OPERATIONAL PLAN ACTION	MEASURE & TARGET	DIRECTORATE
2.4.1 Develop and support community connections and networks which enhance resilience (Partner, Advocate)	2.4.1.1 Continue to participate in the South-East Sydney Local Health District Multicultural Health Forums	Measure: # meetings held Target: Report 6 monthly	City Life
2.4.2 Develop and support emerging community	2.4.2.1 Continue to support and explore initiatives that encourage emerging leaders' participation in	Measure: Deliver ► Mayoral Student Program ► Bounce at Arncliffe Youth Centre ► Duke of Edinburgh	City Life
eadership (Partner)	decision making	► Youth Advisory Group	

DELIVERY PROGRAM STRATEGY 2022-2026	2023/24 OPERATIONAL PLAN ACTION	MEASURE & TARGET	DIRECTORATE
2.4.3 Ensure Council's decision reflects community objectives and desires (Deliver)	2.4.3.1 Ensure communications are culturally relevant, sensitive, and appropriate to the audience and targeted to diverse communities.	Measure: Engagement participant profiles reflect community demographics Target: Engagement Reports	City Life
2.4.4 Engage effectively with community and provide information in a timely manner (Deliver)	2.4.4.1 Ensure Council's events Calendar is published and promoted on Council's website and via other channels (e.g., eNewsletter, social media, library noticeboards) and provide a mechanism for promotion of community supported events	Measure: Community 'What's On' Page launched Target: December 23 Measure: Council events updated and promoted Target: Report 6 monthly	General Manager's Unit
2.4.5 Foster a sense of community pride in and satisfaction with Bayside (Deliver, Partner, Advocate)	2.4.5.1 Deliver and promote regular citizenship ceremonies that welcomes people to Bayside	Measure: # ceremonies Measure: Participation Target: Report 6 monthly	City Life
2.4.6 Support community to play their part and imagine the future together (Partner, Advocate)	2.4.6.1 Encourage attendance at Council and Committee Meetings and encourage volunteerism	Measure: Report on activities to raise awareness of opportunities to participate in decision making Target: Report 6 monthly	City Life

Theme Three

In 2032 Bayside will be green, resilient, and sustainable

Our natural assets and biodiversity are protected and enhanced through collaborative partnerships, to benefit a healthy environment now and in the future. The community is resilient, and confident in its ability to work together to thrive, adapt and recover from risks and climate events. Energy, resources, and waste are managed sustainably.



Community Outcome - 3.1: Bayside is resilient to economic, social, and environmental impacts

DELIVERY PROGRAM STRATEGY 2022-2026	2023/24 OPERATIONAL PLAN ACTION	MEASURE & TARGET	DIRECTORATE
3.1.1	3.1.1.1 Finalise Payside West Fleedelain Bick	Measure: Study complete	City Futures
Build community capacity and resilience to prepare for, cope with, adapt to and recover from economic, social, and environmental impacts (Deliver, Partner, Advocate)	Finalise Bayside <i>West Floodplain Risk Management Study</i>	Target: September 23	
3.1.2	3.1.2.1	Measure: Scheduling and attendance at LEMC	City Presentation
Engage with community	Chair and support Bayside Local Emergency Management Committee and provide assistance	meetings Target: 4 meetings	
to provide an appropriate response to threats and	to Emergency agencies	Measure: Attendance at REMC meetings	
adverse events (Deliver, Partner)		Target: 100%	
	3.1.2.2	Measure: Install Smart CCTV & AI to detect floods	City Life
	Deliver the grant funded "AI Early Warning	Target: 3 locations	
	Flood Detection System"	Measure: Trial Early Warning System	
		Target: June 24	

DELIVERY PROGRAM STRATEGY 2022-2026	2023/24 OPERATIONAL PLAN ACTION	MEASURE & TARGET	DIRECTORATE
3.1.3	3.1.3.1	Measure: Turnaround time to provide advice	City Futures
Promote education about climate change so that the community understands the potential impacts (Deliver, Partner, Advocate)	Provide flood level advice to the community	Target: 28 days	
3.1.4	3.1.4.1	Measure: Review and update Sustainable Waste Management Strategy	City Life
Support and promote local climate and resilience leadership and initiatives (Partner,	nd Resilience Plan as part of the Environmental Strategy	Target: December 23 Measure: Community engagement to raise awareness and prepare for shocks and stresses	
and initiatives (Partner, Advocate)		Target: June 24	

Community Outcome - 3.2: Bayside's use of renewable energy is increasing

DELIVERY PROGRAM STRATEGY 2022-2026	2023/24 OPERATIONAL PLAN ACTION	MEASURE & TARGET	DIRECTORATE
3.2.1 Promote and facilitate emerging transport technologies for greener transportation and to meet the community's changing needs (Partner, Advocate)	3.2.1.1 Continue the Introduction of electric vehicles to Council's fleet	Measure: Deploy EV Vehicles and review performance Target: Report 6 monthly	City Performance

DELIVERY PROGRAM STRATEGY 2022-2026	2023/24 OPERATIONAL PLAN ACTION	MEASURE & TARGET	DIRECTORATE
3.2.2 Promote the use of renewable energy through community education (Deliver, Partner, Advocate)	3.2.2.1 Implement the community sustainability program via events and workshops	Measure: # Workshops and events held Target: Report 6 monthly	City Futures
3.2.3 Prioritise renewable energy use by Council where possible to reduce greenhouse gas emissions, and report publicly on benefits (Deliver, Advocate)	3.2.3.1 Develop Environmentally Sustainable Development Policy and targets for Council facilities	Measure: Policy developed, and implementation started Target: June 24	City Life
	Maximise the opportunities for the installation of water and energy efficiency initiatives in community and administrative buildings (e.g. water tanks, solar panels, low embodied energy materials, and lifecycle costs)	Measure: Report on progress Target: 6 monthly	General Manager's Unit
	3.2.3.3 Implement actions in the NetZero Pathway & Climate Change Mitigation Adaptation Plan	Measure: Report on Progress Target: Report 6 monthly	City Life

Community Outcome - 3.3: Bayside's waterways and green corridors are regenerated and preserved

DELIVERY PROGRAM STRATEGY 2022-2026	2023/24 OPERATIONAL PLAN ACTION	MEASURE & TARGET	DIRECTORATE
3.3.1 Capture and re-use rainwater at Council facilities where feasible (Deliver)	3.3.1.1 Incorporate rainwater harvesting, storage and reuse in the design and construction of Council facilities when they are being built or renewed where this is practical and cost effective	Measure: Report on progress Target: 6 monthly	City Futures
3.3.2 Enhance and extend green	3.3.2.1 Work with Sydney Water for completion of the	Measure: Participate as required by Sydney Water	City Futures
grid corridors (Deliver, Partner, Advocate)	naturalisation of Muddy Creek	Target: Report 6 monthly	
3.3.2	3.3.3.1	Measure: Plan developed	City Life
Increase Bayside's tree canopy (Deliver)	Develop an <i>Urban Forest Plan</i> as part of the Environmental Strategy	Target: June 24	
	3.3.3.2 Improve the tree canopy across the LGA by undertaking tree planting in the public	Measure: Completion of the annual <i>Street Planting Project</i> as allocated by Strategic Planning	City Presentation
	domain & open space Plan as part of the Environmental Strategy	Target: Over 400 trees planted	
	3.3.3.3	Measure: Tree plantings vs tree removals	City Presentation
	Manage and maintain all trees within the LGA	Target: Net positive	
	3.3.3.4	Measure: Plant 400 additional trees & pilot on Woody Meadow	City Life
	Deliver the grant funded 'Greening Our City' project	Target: June 24itive	

DELIVERY PROGRAM STRATEGY 2022-2026	2023/24 OPERATIONAL PLAN ACTION	MEASURE & TARGET	DIRECTORATE
3.3.4 Involve community in the preservation of natural areas (Deliver, Partner)	3.3.4.1 Continue to support opportunities for volunteers to preserve our natural areas	Measure: Cooks River Alliance membership Measure: Bushcare Volunteer program Measure: Georges Riverkeeper membership Measure: Mother's Day Planting Target: Report 6 monthly Measure: Cooks River CleanUp Target: Report 6 monthly	City Futures
3.3.5 Respect, manage and	3.3.5.3 Ensure the beachfront is clea, safe, and fit for	Measure: 3 times a week (weather permitting) Target: 95%	City Presentation
protect the natural environment and biodiversity (Deliver, Partner)	3.3.5.5 Implement Botany Bay Foreshore Beach Flood Plain Risk Management Study & Plan	Measure: Project complete Target: December 23	City Futures
	3.3.5.6 Implement the Stormwater & Flood Management Strategy	Measure: Complete the Feasibility Study and Concept Design of Drainage Network Upgrade in the Mascot Catchment Target: December 24	City Futures
	3.3.5.7 Protect and restore the health of waterways and wetlands through planned Gross Pollutant Traps (GPTs) inspection and cleaning program	Measure: Tonnes of debris captured and removed from Council's GPTs Target: Report 6 monthly	City Futures
	3.3.5.8 Undertake Stormwater Drainage Rehab and Renewal Program	Measure: Report on progress Target: 6 monthly	City Futures

Community Outcome - 3.4: Bayside's waste is well managed

DELIVERY PROGRAM STRATEGY 2022-2026	2023/24 OPERATIONAL PLAN ACTION	MEASURE & TARGET	DIRECTORATE
3.4.1 Address illegal dumping proactively (Deliver, Advocate)	3.4.1.1 Analyse hotspot map data to inform interventions to reduce the incidence of illegal dumping	Measure: Report on progress Target: 6 monthly Measure: # incidents per year Target: All reported incidents investigated	City Life
	3.4.1.3 Remove abandoned vehicles reported to Council in accordance with the abandoned vehicle policy	Measure: Removal within 28 days Target: 100%	City Life
	3.4.1.4 Remove and dispose of illegally dumped materials throughout the LGA	Measure: Response within Standard Levels of Agreed Service Target: 95%	City Presentation

DELIVERY PROGRAM STRATEGY 2022-2026	2023/24 OPERATIONAL PLAN ACTION	MEASURE & TARGET	DIRECTORATE
3.4.2	3.4.2.2	Measure: Annual est. landfill diversion rate	City Presentation
Educate community on sustainable waste management and recycling practices (Deliver, Partner)	Implement initiatives that assist in reducing waste going to landfill	Target: 45%	
	3.4.2.3	Measure: #schools per year	City Presentation
	Program, offer and conduct waste education	Measure: #community events	
	campaigns	Target: Report 6 monthly	
	3.4.2.4	Measure: \$ funds received	City Presentation
	Actively seek funding through the NSW Environment Protection Authority's <i>Waste Less, Recycle More Waste</i> and <i>Resource Recovery</i> Initiative	Target: All funds spent or rolled over for future spending	
	3.4.2.5	Measure: # of Waste Calendars mailed	City Presentation
	Update the annual program of resources to	Target: 65,000	
	inform residents about Councils Domestic Waste and Clean Up programs (via electronic	Measure: # of Waste App downloads	
	and print media)	Target: > 23,000	
	3.4.2.6	Measure: Report on Progress	City Life
	Work with 'Grow It Local' to promote locally grown food to avoid food waste going into landfills, while promoting sustainable living behaviours in the community	Target: 6 monthly	

DELIVERY PROGRAM STRATEGY 2022-2026	2023/24 OPERATIONAL PLAN ACTION	MEASURE & TARGET	DIRECTORATE
3.4.3 Promote a circular economy by encouraging and/or implementing avoidance, reuse, rehoming, repair, recycling, recovery solutions before landfilling (Deliver, Partner, Advocate)	3.4.3.1 Review & Update Councils Waste Avoidance Resource Recovery Strategy (WARRS) 2030 & Action Plan	Measure: Strategy updated Target: June 24	City Life
	3.4.3.2 Provide an effective public place litter bin program	Measure: Tonnage per year Target: Report 6 monthly	City Life
	3.4.3.3 Undertake annual recycling drop off events	Measure: # events per year Target: 22	City Life
	3.4.3.4 Undertake the management of essential waste and recycling services	Measure: Services delivered regularly to households Target: 62,000	City Life

Theme Four

In 2032 Bayside will be a prosperous community

Business innovation, technology, flourishing urban spaces and efficient transport attract diverse business, skilled employees and generate home-based business. Growth in services to the local community generate employment support, a thriving community, and livelihoods. Council is viable across its quadruple bottom line: social, environmental, economic, and civic leadership.



Community Outcome - 4.1: Bayside generates diverse local employment and business opportunities

DELIVERY PROGRAM STRATEGY 2022-2026	2023/24 OPERATIONAL PLAN ACTION	MEASURE & TARGET	DIRECTORATE
4.1.1 Encourage and support improved employment outcomes for First Nations peoples (Deliver, Partner, Advocate)	4.1.1.1 Encourage the establishment of First Nations enterprises in Bayside	Measure: Participation of indigenous stall holders at our events Target: Report 6 monthly	City Life
4.1.2 Monitor socio-economic outcomes and work with partners to identify actions Council can support (Partner)	4.1.2.2 Provide free or low-cost activities for residents in suburbs with the highest proportion of low income households	Measure: # activities held Target: Report 6 monthly Measure: # participants Target: Report 6 monthly	City Life
4.1.3 Support innovative and new and emerging businesses to locate in Bayside (Partner, Advocate)	4.1.3.1 Deliver funded priorities in the 'Building Better Bayside Business' plan	Measure: Collaborative business events delivered Target: Report 6 monthly Measure: Bayside Business E-newsletter Target: Report 6 monthly Measure: Environmental Sustainability Best Practice Program Target: Report 6 monthly	City Life

DELIVERY PROGRAM STRATEGY 2022-2026	2023/24 OPERATIONAL PLAN ACTION	MEASURE & TARGET	DIRECTORATE
4.1.4	4.1.4.1	Measure: # of graduates and apprentices	General Manager's
Support local apprentiships	Review opportunities for apprentices, trainees	employed by Council	Unit
and cadetships, as a major employer (Deliver, Advocate)	and graduates as articulated in the Workforce Strategy Action Plan	Target: Maintain or increase	

Community Outcome - 4.2: Bayside recognises and leverages opportunities for economic development

DELIVERY PROGRAM STRATEGY 2022-2026	2023/24 OPERATIONAL PLAN ACTION	MEASURE & TARGET	DIRECTORATE
4.2.1 Support major employers to partner with local small business (Advocate)	4.2.1.1 Adopt & implement Local Area Fund Strategy	Measure: Plan adopted Target: June 24	City Life
4.2.2	4.2.2.1	Measure: Advocate during Greater Cities	City Life
Take advantage of Bayside's position as an international hub for transport and logistics related business (Advocate)	Advocate for Bayside to remain an important hub for international transport and logistics	Commission of Metropolitan & District plans Target: Report 6 monthly	
	Tido for international transport and logistics		
4.2.3	4.2.3.1	Measure: Submissions made during stakeholder	City Futures
Industrial lands and employment lands and partner with major employers to support local jobs (Deliver, Partner)	Provide submissions and feedback to the Greater Cities Commission	engagement Target: Report 6 monthly	

DELIVERY PROGRAM STRATEGY 2022-2026

2023/24 OPERATIONAL PLAN ACTION

MEASURE & TARGET

DIRECTORATE

City Life

4.2.4

Encourage participation from creative industries and entrepreneurial businesses (Advocate) 4.2.4.1

Deliver initiatives to support local businesses and improve resilience

Measure: Annual Vacancy audit conducted

Target: Report 6 monthly

Measure: Future Impact Report: Report on

the future impact of the Western Aerotropolis on existing Port, Airport, and Tourism activity in South Eastern

Sydney

Target: June 24

4.2.5

Ensure local Plans and regulations have kept pace with the sharing economy (Deliver)

4.2.5.1

Incorporate the sharing economy objectives in Investigate opportunities to incorporate sharing economy objectives in Bayside (including Car Share)

Measure: Report on activity

Target: 6 monthly

City Futures

Community Outcome - 4.3: Council is financially sustainable and well governed

DELIVERY PROGRAM STRATEGY 2022-2026	2023/24 OPERATIONAL PLAN ACTION	MEASURE & TARGET	DIRECTORATE
4.3.1 Ensure Council decision making is transparent, and data driven (Deliver)	4.3.1.1 All key polices are reviewed in accordance with legislative requirements	Measure: Legislative requirements are met Target: December 23 Measure: Review of other key policies Target: June 24	City Performance
	4.3.1.2 Complete nominated internal audits in the internal audit program	Measure: Report on progress Target: 6 monthly	City Performance
	4.3.1.3 Ensure the archival and disposal of records is compliant with current legislation	Measure: Report on progress Target: June 24	City Performance

DELIVERY PROGRAM STRATEGY 2022-2026	2023/24 OPERATIONAL PLAN ACTION	MEASURE & TARGET	DIRECTORATE
4.3.1 Ensure Council decision making is transparent,	4.3.1.4 Maintain the Enterprise Risk Management framework and provide advice and support	Measure: Quarterly reporting to R&AC on the framework Target: June 24	City Performance
and data driven (Deliver)	4.3.1.5 Maintain the governance framework and provide advice and support for Council meetings and Committees	Measure: Report on status Target: 6 monthly	City Performance
	4.3.1.6 Manage & coordinate the delivery of all IP&R documents and reports	Measure: Annual Report Target: November 23 Measure: Operational Plan 24/25 Target: June 24	City Performance
	4.3.1.7 Plan and prepare to transition to the new Audit Risk and Improvement Framework as specified in the new Office of Local Government Risk and Internal Audit Guidelines June 2022	Measure: Action Plan developed commenced Target: Within 3 months of Risk and Internal Audit Guidelines being published	City Performance
	4.3.1.8 Review, update and commence implementation of the <i>Information & Data Management Governance Strategy</i>	Measure: Review, update and implementation commenced Target: June 24	City Performance
	4.3.1.9 Undertake Councillor <i>Professional Development Program</i>	Measure: Program delivered Target: June 24	City Performance

DELIVERY PROGRAM STRATEGY 2022-2026	2023/24 OPERATIONAL PLAN ACTION	MEASURE & TARGET	DIRECTORATE
4.3.2	4.3.2.1	Measure: Digital maturity of Bayside	City Performance
Foster a customer centric culture (Deliver)	Deliver Customer Centric IT support - hardware, software, and systems	Target: Baseline year	
	4.3.2.2 Deliver the <i>Business Improvement Delivery Program</i> for 2023/24	Measure: Waste Services Request management efficiency Target: Decreasing time to respond Measure: Project Management Framework launch and uptake Target: Majority users satisfied Measure: Launch of fully integrated HR Platform Target: March 24	General Manager's Unit
	4.3.2.3 Address identified areas of improvement, and enhance and protect areas of strength in our workforce	Measure: Report on the implementation of initiatives from 22/23 staff focus groups Target: September 23 Measure: Conduct biennial staff survey Target: December 23 Measure: Develop 24/25 action plan to address areas of improvement Target: June 24	General Manager's Unit
	4.3.2.4	Measure: Compliance	City Performance
	Ensure information requests are responded to in compliance with legislative requirements	Target: 100%	
	4.3.2.5	Measure: Scheduled timeframes met	City Performance
	Implement recommendations from the Internal Audit of Fraud & Corruption Framework within agreed timeframes	Target: 100%	
	4.3.2.7	Measure: Report adopted	City Performance
	Customer Experience Commitment – Finalise the Customer Experience Strategy 2023-2026	Target: December 2023	
	4.3.2.8 Improved response to public enquiries & requests relating to traffic and parking issues	Measure: # of enquiries responded to within Service Standard Target: 95%	City Futures

DELIVERY PROGRAM STRATEGY 2022-2026	2023/24 OPERATIONAL PLAN ACTION	MEASURE & TARGET	DIRECTORATE
4.3.2 Foster a customer centric culture (Deliver)	4.3.2.9 Conduct an Operational level Service Review <i>Program</i>	Measure: Asset Management Service Review Target: December 23 Measure: Document Management Service Review Target: June 2024 Measure: Service Catalogue Development Target: July 2024 Measure: Harmonisation Review Target: September 2024	General Manager's Unit
	4.3.2.10 Customer Experience Responsiveness - Provide responsive customer experience via multiple customer request channels	Measure: # calls addressed at first point of contact Target: > 70% Measure: # digital requests received Target: Increase Measure: correspondence received & addressed within agreed levels of service Target: > 70%	City Performance
	4.3.2.11 Customer Experience Improvement - Embed Customer Experience as a priority across the organisation	Measure: Report on progress of projects in key areas to embed Customer Experience: - People - Technology - Data, Information & Processes - Governance & Performance Target: Report 6 monthly	City Performance
	4.3.2.12 Customer Experience Satisfaction – Develop and implement a program to regularly capture and report on customer experience satisfaction	Measure: Mechanisms developed and implemented Target: Report 6 monthly	City Performance
	4.3.2.14 Commission and conduct the Community Satisfaction Research Study	Measure: Survey complete and report presented Target: June 24	City Life


DELIVERY PROGRAM STRATEGY 2022-2026	2023/24 OPERATIONAL PLAN ACTION	MEASURE & TARGET	DIRECTORATE
Invest in a skilled and dynamic workforce to meet future challenges, meet accountability and compliance requirements, and deliver Council's quadruple bottom line: social, environmental, economic, and civic leadership (Deliver)	4.3.3.1 Review & update the Workforce Strategy 2026	Measure: Strategy Developed Target: June 24	General Manager's Unit
	4.3.3.2 Develop and implement a Training Plan based on the skill and capability needs for the Council as well as emerging requirements for future needs	Measure: Learning needs analysis conducted Target: June 24 Measure: Deliver training on core applications across Council Target: Report 6 monthly	General Manager's Unit
	4.3.3.4 Develop and undertake an annual program of WH&S inspections. Corrective actions to be identified, recorded and corrections implemented	Measure: Report on progress Target: 6 monthly	General Manager's Unit
	4.3.3.5 Embed a safety culture across the organisation using the new DAMSTRA as the foundation. Undertake education and safety cultural awareness programs to drive an increase to safety	Measure: Report on progress Target: 6 monthly	General Manager's Unit
	4.3.3.6 Reduce Lost Time Injuries and facilitate recovery at work as per Safe Work guidelines and best practice. Tailor individual rehabilitation plans and strategies to effectively manage each injury/workers compensation case	Measure: Benchmark LTI to comparable Councils as provided by SafeWork NSW Target: 6 monthly	General Manager's Unit

DELIVERY PROGRAM STRATEGY 2022-2026	2023/24 OPERATIONAL PLAN ACTION	MEASURE & TARGET	DIRECTORATE
4.3.4 Manage Council assets to meet community expectations within	4.3.4.1 Optimise the value and use of Council assets	Measure: Complete the year 2 priority actions of the Land & Property Strategy 2022-2025 Target: Report on progress	City Performance
available resources (Deliver)	4.3.4.2 Develop a new Depot Accommodation Strategy to incorporate sites at Mascot, Bexley, Botany and Banksmeadow	Measure: Strategy drafted Target: June 24	City Performance
	4.3.4.3 Develop the <i>Fire Safety Awareness and Action Program</i>	Measure: Program developed Target: June 24	City Life
	4.3.4.4 Ensure Council's properties and facilities are fit for purpose and meet statutory requirements	Measure: Compliance with legislative requirements Target: 100%	City Presentation
	4.3.4.5 Ensure Council's fleet is modern and operating effectively	Measure: Fleet utilisation Target: 80% Measure: Modern and fit for purpose - replacement program is maintained based on age and condition Target: Report on replacement totals	City Performance
	4.3.4.6 Ensure Council's stock levels are optimised and is managed and accounted for	Measure: Slow moving stock removed from stores Target: Annual Stocktake June - report in Q1	City Performance
	4.3.4.7 Implement the <i>Bayside Asset Management Strategy</i>	Measure: Report on progress Target: 6 monthly	City Futures

DELIVERY PROGRAM STRATEGY 2022-2026	2023/24 OPERATIONAL PLAN ACTION	MEASURE & TARGET	DIRECTORATE
4.3.4	4.3.4.8	Measure: Updates delivered to Committee	City Performance
Manage Council assets to meet community expectations within available resources	Report to the Strategic Asset Management Committee on the leasing performance of the Bayside Real Estate Portfolio - new leases, renewals, and income	Target: Monthly	
(Deliver)	4.3.4.9	Measure: Report on totals	City Presentation
	Undertake annual Kerb and Gutter Renewal Program	Target: 6 monthly	
	4.3.4.10	Measure: Report on totals	City Presentation
	Undertake annual Road Pavement Renewal Program	Target: 6 monthly	
	4.3.4.11	Measure: Condition assessments undertaken	City Futures
	Undertake asset condition audits for Council owned infrastructure	Target: Completed in accordance with rolling schedule	
	4.3.4.12	Measure: Restoration of affected assets	City Presentation
	Undertake restoration of Council assets impacted by public authority works e.g. gas, power etc. as required	Target: 100%	
4.3.5	4.3.5.1	Measure: Budget and QBRS completed	City Performance
Manage Council finances for the long-term benefit of the community and to prioritise infrastructure funding commitments (Deliver)	Annual Budget and QBRS completed within statutory timeframes	Target: 100%	

DELIVERY PROGRAM STRATEGY 2022-2026	2023/24 OPERATIONAL PLAN ACTION	MEASURE & TARGET	DIRECTORATE
A.3.5 Manage Council finances for the long-term benefit of the community and to prioritise infrastructure funding commitments (Deliver)	4.3.5.3 Develop a Financial Sustainability Policy to address council's long-term sustainability issues as forecasted in the LTFP	Measure: Policy developed and adopted by Council Target: June 24	City Performance
	4.3.5.4 Ensure all spend is in line with Council's Procurement Policy and Procedures by performing an annual spend analysis to inform a program of market testing	Measure: Report on progress Target: 6 monthly	City Performance
	4.3.5.5 Establishment of a Bayside controlled entity for the purpose of operating the Arncliffe Youth Centre	Measure: Entity established Target: Within 6 months of Ministers approval	City Performance
	4.3.5.7 Issue Annual Rate Levy allowing for the transaction to the harmonised rate over 4-year term as approved by IPART	Measure: Levy issued Target: August 24	City Performance
	4.3.5.8 Prepare annual financial statements in accordance with accounting standards to ensure a unqualified audit opinion	Measure: Statement prepared Target: October 23	City Performance
	4.3.5.9 Prudent management of Council's investment portfolio in accordance with relevant legislation in order to maximise returns as reported to Council in the monthly statutory financial reports	Measure: Reports presented to Council Target: Monthly	City Performance

DELIVERY PROGRAM STRATEGY 2022-2026	2023/24 OPERATIONAL PLAN ACTION	MEASURE & TARGET	DIRECTORATE
4.3.5	4.3.5.10	Measure: Test one per year	City Performance
Manage Council finances for the long-term benefit of the community and to prioritise infrastructure funding commitments (Deliver)	Review and test Council's <i>Business Continuity</i> Plans	Target: June 24	
	4.3.5.11	Measure: LTFP adopted	City Performance
	Review and update the Long-Term Financial Plan annually as part of the Resourcing Strategy	Target: June 24	
4.3.6	4.3.6.2	Measure: Report on progress	City Life
Plan for growth and development so the benefits of prosperity are shared (Deliver)	Offer effective and competitive Complying Development (CDC) and Construction Certificate (CC) Services	Target: 6 monthly	
	4.3.6.3	Measure: Plan complete	City Futures
	Unlock s.7.11 funds by creating a new s7.12 Development Contributions Plan to consolidate Rockdale and Botany Bay Plans in accordance with DPE reforms	Target: June 24	
	4.3.6.4 Prepare submissions and reporting to Council	Measure: Draft submissions submitted prior to deadline and reported for endorsement	City Futures
	on environmental planning instruments and policy	Target: At the next available Council meeting	
	4.3.6.5	Measure: Benefits are delivered in accordance with their agreements	City Futures
	Process and administer Planning Agreements		
	4.3.6.6	Measure: Plan prepared for endorsement by TfNSW	City Futures
	Develop a plan to expend SEPP64 funds	Target: December 23	





Revenue Policy

Rating Structure

The Rate Peg

The amount of funds Council can levy through rates annually is limited by the rate peg set by the Independent Pricing and Regulatory Tribunal (IPART) under delegation from the Minister for Local Government. The allowable increase estimated by IPART each year is based on the change to a local government (average) cost index (LGCI) less a productivity adjustment and allowance for a population growth factor.

For the rating year commencing 1 July 2023, the Independent Pricing and Regulatory Tribunal (IPART) has determined the rate pegging limit for Bayside Council to be 3.7%.

Rates Harmonisation (Minimum Rates)

Council continues to apply the 4-year transition path for minimum and ad-valorem rates as approved by IPART. For the 2023/24 rating year, the minimum rate for the former Rockdale City Council is \$833.22, compared to \$779.81 for the former City of Botany Bay Council.

On 17 May 2021, an instrument was issued by IPART to Bayside Council to set a transitional minimum ordinary rate from 1 July 2021 for all rating categories over a 4-year transition period.

The minimum rate transition path per the instrument has been adjusted slightly as a result of the 2023/24 rate peg (3.7%) being higher than the forecasted rate peg (2.5%) at the time of approval.

The instrument issued by IPART states that:

"In the event that the minimum ordinary rates set out in this instrument for year 2021-22 to year 2024-25 are less that the minimum ordinary rates that could otherwise be determined under section 548(4) and (5) of the Act, the minimum ordinary rates may be determined under section 548(4) and (5) of the Act and those rates prevail over those set out in this instrument."

This means that, under the instrument, should the actual rate peg in any year of the approved 4-year rate harmonisation period be higher than the forecasted rate peg of 2.5%, then the higher rate peg will prevail over those set out in the original instrument.

The table below shows the transition path under the original forecast rate peg of 2.5% versus the transition path under the actual rate peg.

	0	riginal Harmonisatio	n Pat	th	Revised Harmonisation Path				
		Min. Ordinary rate -	Min.	Ordinary rate -		Min. Ordinary rate - Min. Ordinary r			
	Forecast	parcels of land		parcels of land	Actual		parcels of land		parcels of land
	Rate	within the Former	wit	hin the Former	Rate	١	within the Former	٧	vithin the Former
Year	Peg	Botany Bay area		Rockdale area	Peg		Botany Bay area		Rockdale area
2021-22	2.50%	\$ 626.26	\$	783.89	2.50%	\$	626.26	\$	783.89
2022-23	2.50%	\$ 689.89	\$	803.49	2.50%	\$	689.89	\$	803.49
2023-24	2.50%	\$ 771.53	\$	823.57	3.70%	\$	779.81	\$	833.22
2024-25	2.50%	\$ 844.16	\$	844.16	2.5% *	\$	854.05	\$	854.05

^{*} Rate peg for 2024/25 is forecasted as 2.5% which is consistent with the long-term average and IPART guidance. However, it should be noted that should the actual rate peg for 2024/25 be higher than 2.5%, then the higher rate peg will apply.

Ordinary rating categories and sub-categories

The Local Government Act requires land to be categorised according to their dominant use as either residential, farmland, mining or business where the business category is the default category.

Councils ordinary rating categories and sub-categories are as follows:

- Residential Ordinary
- Business Ordinary
- Business Industrial*
- Business Port Botany
- Business Mall*
- Farmland

The boundaries of the business sub-categories are shown in Diagram 2, 3 & 4 below.

Rate Summary

The following tables provide a summary of the 2023/24 rates structures. It sets out:

- The number of rateable properties within the rating categories (and sub-categories) listed according to those to be rated at the minimum amount.
- The rate in the dollar applicable to each rating category and sub-category.
- The projected total rate revenue to be collected by rating category and sub-category for 2023/24.

2023/24 rates structure

Rate Type / Category	No. of Properties		Land Value (\$)		Rate Income (\$)	Ad	-valorem (Cents in the \$) or Min. Rate
Ordinary Minimum Rates							
Residential (former Rockdale)	26,687	\$	7,975,820,976	\$	22,236,075	S	833.22
Residential (former Botany)	15,378	\$	3,847,831,148	\$	11,991,668	\$	779.81
Business (former Rockdale)	916	S	154,888,035	\$	763,521	\$	833.22
Business (former Botany)	954	\$	76,057,223	\$	744,266	\$	779.81
Business - Industrial	275	\$	46,439,636	\$	214,448	S	779.81
Business - Port Botany	2	\$	137,400	\$	1,560	\$	779.81
Business Mall	5	\$	959,760	\$	3,899	S	779.81
Farmland		\$	-	\$	-	\$	833.22
Ordinary Ad-valorem							
Residential (former Rockdale)	18,829	\$	22,963,710,004	\$	22,579,670		0.00098328
Residential (former Botany)	6,903	\$	10,652,414,222	\$	8,988,154		0.00084377
Business (former Rockdale)	1,120	\$	2,345,151,148	\$	4,615,908		0.00196828
Business (former Botany)	1,007	\$	4,114,018,363	\$	8,131,805		0.00197661
Business - Industrial	477	S	2,477,442,792	\$	5,648,594		0.00228001
Business - Port Botany	14	\$	471,391,000	\$	3,203,927		0.00679675
Business Mall	8	S	83,712,805	\$	253,881		0.00303276
Farmland	5	\$	6,520,000	\$	7,238		0.00111008
Community Safety Levies							
Base Rate	47,557	n/a		\$	244,893	S	5.15
Residential Ad valorem	45,516	\$	30,939,530,980	s	235,836		0.00000763
Business Ad valorem	2,036	\$	2,500,039,183	S	31,964		0.00001279
Farmland Ad valorem	5	\$	6,520,000	\$	27		0.00000413
Infrastructure Levies							
Base Rate	47,557	n/a		s	3,999,599	S	84.11
Residential Ad valorem	45,516	S	30,939,530,980	s	7,994,565		0.00025840
Business Ad valorem	2,036		2,500,039,183	\$	1,085,256		0.00043410
Farmland Ad valorem	5	\$	6,520,000	\$	906		0.00013900
Continued on the following page.							

2023/24 rates structure (continued)

Rate Type / Category			Land Value (\$)	Rate Income (\$)	Ad-valorem (Cents in the \$) or Min. Rate
Local Areas Rates					
Arncliffe	45	S	33,346,272	\$ 22,258	0.000667490
Bexley	91	\$	55,780,791	\$ 41,947	0.000752000
Rockdale	277	S	403,280,368	\$ 270,197	0.000670000
Brighton Le Sands	91	S	127,623,762	\$ 103,758	0.000813000
West Botany St	95	\$	188,740,140	\$ 52,092	0.000276000
Ramsgate	92	\$	44,571,307	\$ 10,792	0.000242130
Kingsgrove	48	\$	63,013,050	\$ 27,285	0.000433000
Banksia	13	\$	7,008,020	\$ 2,649	0.000378000
Ramsgate Beach - Base rate	49	n/a		\$ 13,547	* 276.460000000
Ramsgate Beach - Ad valorem	49	\$	56,825,720	\$ 13,547	0.000238400
Mascot Local Area	76	\$	99,730,148	\$ 112,994	0.001133000
Mascot Street Scape	76	\$	99,730,148	\$ 112,994	0.001133000
Total Rateable Value			55,216,494,512		
Total Yield				\$ 103,761,719	

^{*} With regards to the Ramsgate Beach Local Area Rates, the base component of the levy represents 49.99% of the total forecasted yield.

Ordinary Rate Mix

The total ordinary rates have been apportioned across the categories as follows - residential 74%, business 26% with a minimal amount being collected from properties (5 in total) categorised as Farmland.

Where possible, Council should endeavour to continue with this apportionment, however, these percentages may be adjusted in order to comply with legislation or as to not disadvantage properties within a rate category where there has been significant development requiring a change of use (for example where commercial properties are redeveloped as residential flat buildings).

Diagram 1 - Bayside Council - Rating Categories

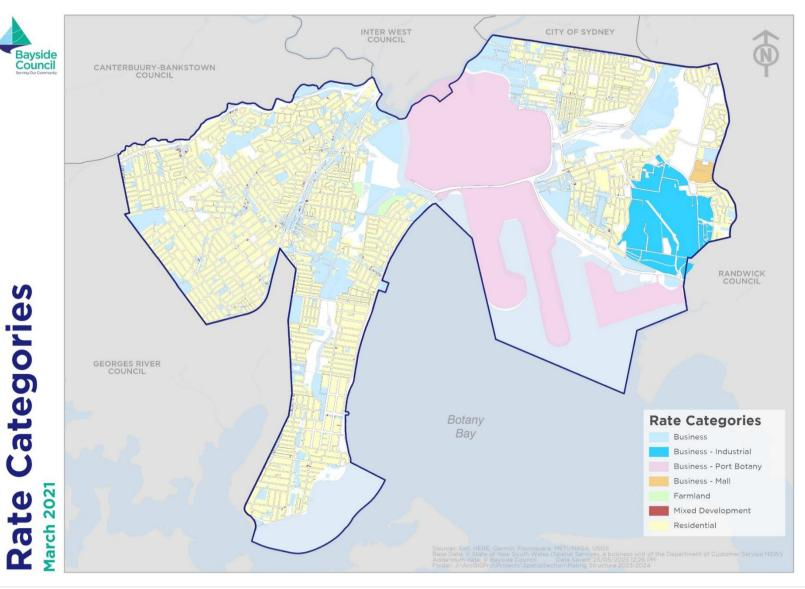
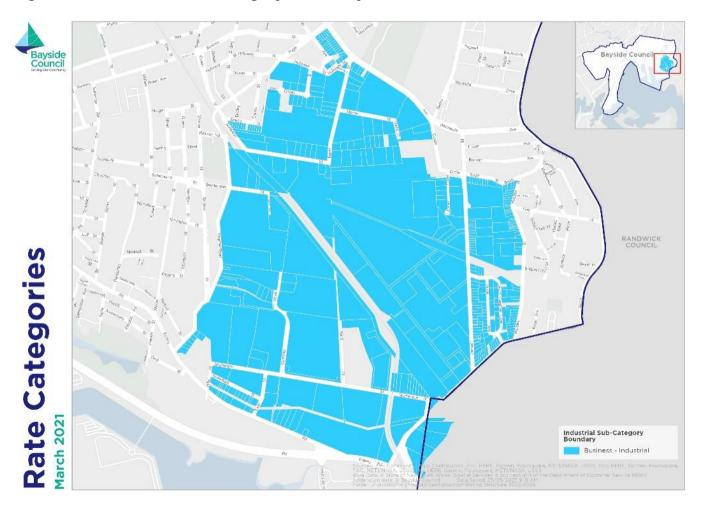


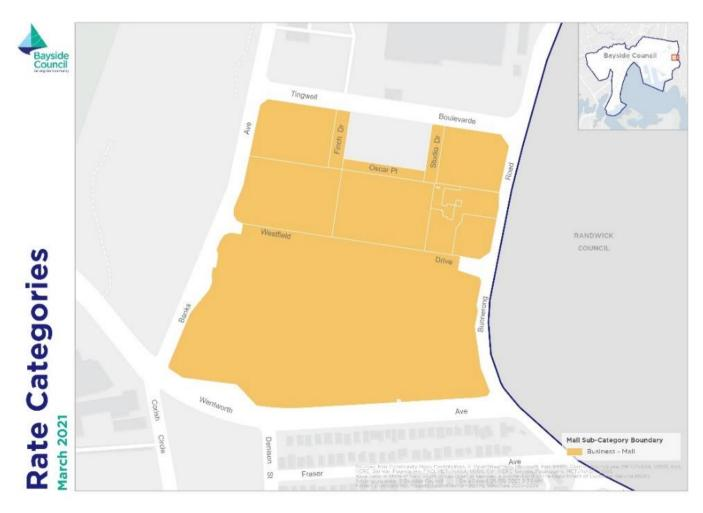
Diagram 2 - Industrial Sub-Category Boundary



Land with a dominant use of business in the area boundered by:

- 1717 Botany Road to 1813 Botany Road Banksmeadow (odd side only),
- Start to 48-50 Beauchamp Road Hillsdale
- Rhodes Street Hillsdale (odd side only),
- 19 Smith Street Eastgardens to end Smith Street (odd side only)
- Corish Circle Banksmeadow (odd side only)
- 96 Wentworth Avenue to 132 Wentworth Avenue Pagewood (even side only)
- 32-52 to 70 Page Street Pagewood (even side only)
- Collins Lane Pagewood
- 2 to 26 Spring Street Pagewood (even side only)
- 20 & 22 Ocean Street Pagewood
- Stephen Road Botany (odd side only)

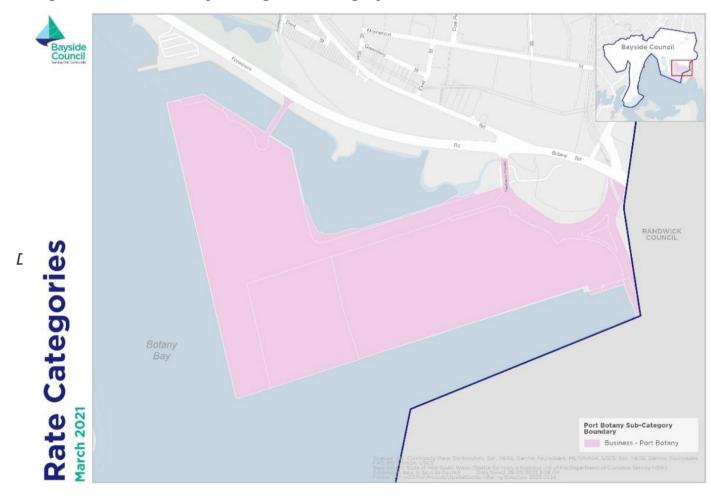
Diagram 3 - Mall Sub-Category Boundary



Land with a dominant use of business in the area boundered by;

- Wentworth Avenue Eastgardens
- Bunnerong Road Eastgardens
- Tingwell Boulevarde Eastgardens
- Banks Avenue Eastgardens

Diagram 4 - Port Botany Rating Sub-Category



 All rateable land on southern side of Foreshore Road

Safer City Program (funded by the Community Safety Levy)

This levy is to be continued for all rateable properties in the former Rockdale City Council. The levy is funded by a Special Rate Variation, which came into effect on 1 July 2007 and continues in perpetuity and will yield approximately \$512,720 for the 2023/24 rating year. The base component of the levy represents 47.8% of the total forecasted yield.

The Safer City Program comprises of four key components (please refer to Diagram 5):

- Graffiti Assess and Remove Graffiti (provides for 12,000 m² per year)
- CCTV Maintenance Costs, and Coordination of Facility
- Safer Places Undertake Safety Audits and Identify Improvement Measures. Works identified are to be prioritised and scheduled as part of the Capital Works Program
- Community Education Raising Awareness through community programs.

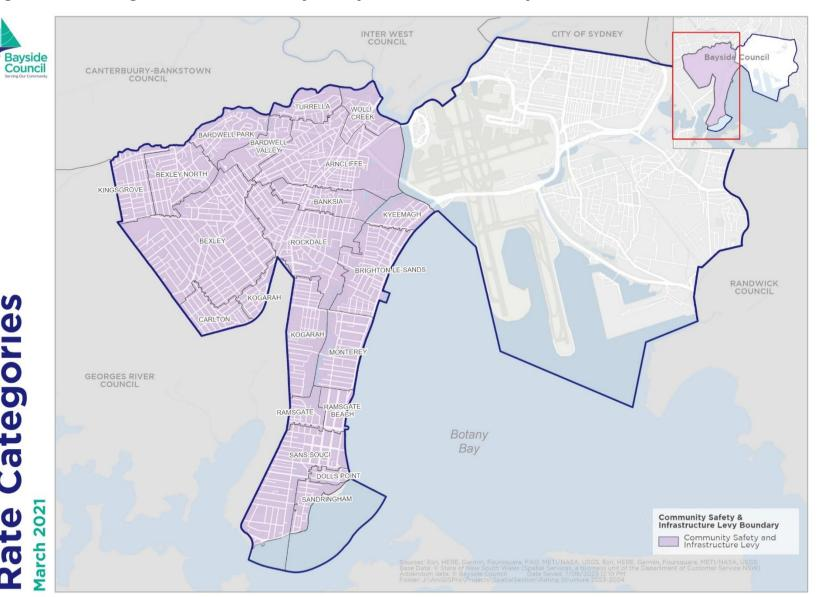
Asset Rehabilitation and Improvements Program (funded by the Infrastructure Levy)

This levy is to be continued for all rateable properties in the former Rockdale City Council. This levy which is funded by a Special Rate Variation, which came into effect on 1 July 2007, and which was supplemented by a further Special Rate Variation granted for the 4 years from the 1 July 2014 and will yield approximately \$13,080,326 for the 2023/24 rating year. A detailed program listing individual projects has been developed which is reviewed annually. The base component of the levy represents 30.6% of the total forecasted yield.

Please refer to Diagram 5 for the collection area.

Categories **March 2021**

Diagram 5 - Existing Rockdale Community Safety & Infrastructure Levy Boundaries



Local Area Rates

Special rates are levied on properties categorised as business for rating purposes within designated commercial districts to cover the cost of any works, services, facilities or activities carried out for the benefit of those specific local business areas.

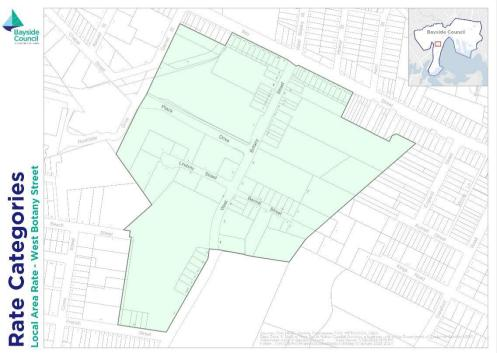
Rates collected are principally used for providing the following works:

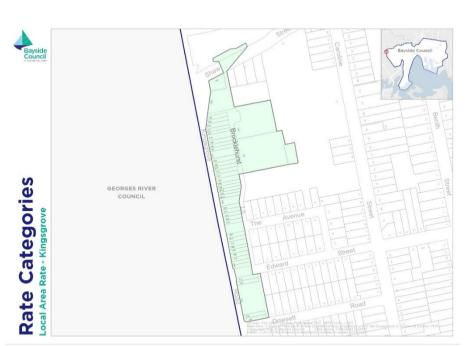
- Provision and maintenance of car parking facilities
- Street scaping and beautification of shopping centres

Please refer to Diagram 6 for the collection area.

Diagram 6 - Local Area Plans





















For Airport Land in the Bayside Council Valuation District

Income for Airport land is to be generated using an ad valorem and minimum rate equivalent to the Business - Port Botany rating category ad valorem and minimum rate adopted by Council.

Pension Rebates

Each year Council is required to grant a pension rebate to ratepayers deemed eligible under the provisions of the Local Government Act 1993. The rebate is calculated as 50 per cent of the ordinary rates and waste charges levied, up to a maximum of \$250.00 per annum.

Interest on Overdue Rates & Annual Charges

Council will calculate interest at the maximum rate announced by the Minister for the 2023/24 year.

Hardship Policy

Council recognises that from time-to-time certain ratepayers may have difficulty in paying their Council rates and charges. The Local Government Act allows Council to provide a range of assistance to these ratepayers in circumstances detailed in our Hardship Policy.

Annual Charges Policy

Domestic Waste Management Service Charge

Section 496 of the Act requires Council to levy a charge on each residential parcel of land for which the service is available, regardless of whether or not the garbage and recycling collection service is used. This charge is recovered via the domestic waste admin fee. Section 502 of the Act then allows Council to levy users of the service an annual waste charge dependent upon the number of waste bins being utilised.

It is important to note that until such time as the services provided to residents of the new Council are harmonised, the waste fees applicable to rateable parcel of land in each former Council district will vary. The domestic waste fees proposed for the 2023/24 rating year are:

Annual Domestic Waste Charge	Former Rockda	ale City Council	Former City of Botany Bay Council		
	2022/23	2023/24	2022/23	2023/24	
Domestic Administration Fee	\$140.10	\$152.55	\$140.10	\$152.55	
240L Domestic Waste Bin Service	\$371.00	\$385.00	\$418.70	\$435.05	
Additional 240L Domestic Waste Bin Service	\$371.00	\$385.00	\$418.70	\$435.05	
Strata Unit Domestic Waste Bin Service	\$371.00	\$385.00	\$418.70	\$435.05	
Non-strata Unit Domestic Waste Bin Service	\$371.00	\$385.00	\$418.70	\$435.05	
Additional non-strata 240L Domestic Waste Bin Service	\$371.00	\$385.00	\$418.70	\$435.05	
240L Non-rateable Waste Bin Service	\$511.10	\$537.55	\$558.80	\$587.60	
Additional 240L Non-rateable Waste Bin Service	\$371.00	\$385.00	\$418.70	\$435.05	
Additional 240L red-lidded bin only	\$301.60	\$308.80	\$301.60	\$308.80	
Additional 240L yellow-lidded bin only	\$69.40	\$76.20	\$69.40	\$76.20	
Additional 240L green waste green-lidded bin only	Available	2024/25*	\$47.70	\$50.05	

^{*} If the Former Rockdale City Council residents are provided with a green lidded bin service in 2023/24, the Council may impose a fee based on the present additional 240L green waste green-lidded bin service that is already accessible to the residents of the Former City of Botany Bay Council. The Council will proportionally adjust the charge to correspond to the duration of the service during the fiscal year.

These charges cover the reasonable cost of providing this service and are influenced by factors such as collection contract price, tipping fees, government levies and the associated costs of services, disposal, processing, and recycling. Council is committed to supplying a cost-effective waste service and complying with objectives of the Waste Avoidance and Resource Recovery Act 2001.

Bayside Council is required by the Local Government Act to levy an annual Domestic Waste Charge (DWC) for providing domestic waste management services to each parcel of rateable residential land where the service is available. The DWC islevied through rates notices to residential properties and includes administration, collection, processing, treatment, community education and other activities associated with domestic waste services.

Bayside Council allow residents that generate additional waste and/or recycling to request additional specific bin services, subject to published schedule of rates, to supplement their 240L domestic waste bin service.

The Domestic Waste Administration Fee is levied on all domestic properties and includes, but is not limited to, the provision of services such as the annual scheduled kerbside household clean up service, 22 annual community recycling drop off events (includes metal, white goods, mattresses, e-waste, green-waste, car tyres, etc.), management, waste regulation, waste education, and illegal dumping removal.

Commercial Waste and Recycling Service Charges

Bayside Council also offers standard and flexible waste and recycling collection services for non-residential properties, such as businesses or commercial premises.

Business or commercial refuse (including recyclable materials) is defined as generated as part of ordinary business activities. It does not include:

- Construction and demolition waste;
- Waste defined by the NSW EPA Waste Classification Guidelines 2014 as special waste, such as clinical and related waste (including pharmaceutical and sharps), asbestos and tyres;
- Liquid waste; and
- Restricted solid waste.

A Standard Commercial Waste Service Agreement provides a weekly kerbside garbage and organics recovery (red lid) bin, and fortnightly recycling (yellow lid) bin collection service for non-residential properties.

A Flexible Commercial Waste Service Agreement provides greater flexibility and capacity than the standard kerbside collection, as bins can be picked up as many times per week as required. Larger waste bins are also available.

A Commercial Waste Service is an optional service that Council can provide to businesses within the local government area. As a non-residential property, a business owner has the opportunity to choose and use any third-party waste collection provider and opt not to use the Commercial Waste Service options provided by Council if collected on private property. Please note that Section 68 of the Local Government Act requires any business owner and/or third-party operator to seek approval from Council to place any waste in a public place and/or placement of waste storage containers in a public place.

The commercial waste fees for 2023/24 are:

Commercial Waste and Recycling Service Charges	2022/23 (GST exempt)	2023/24 (GST exempt)
Kerb side collection		(
240L Commercial Waste Bin Service	\$919.60	\$997.05
Additional 240L Commercial Waste Bin Service	\$919.60	\$997.05
Strata Unit Commercial Waste Bin Service	\$919.60	\$997.05
Non-strata Unit Commercial Waste Bin Service	\$919.60	\$997.05
Additional non-strata 240L Commercial Waste Bin Service	\$919.60	\$997.05
On property collection	\$919.60	\$997.05
240L Commercial Waste Bin Service	\$919.60	\$997.05
Additional 240L Commercial Waste Bin Service	\$919.60	\$997.05
Strata Unit Commercial Waste Bin Service	\$919.60	\$997.05
1,100L Commercial Waste Bin Service	\$2,610.00	\$2,818.80
Community services collection		
240L Commercial Waste Bin Service (2 bin system)	N/A	\$537.55
240L Commercial Waste Bin Service (3 bin system)	N/A	\$587.60
Additional 240L red-lidded bin only	N/A	\$308.80
Additional 240L yellow-lidded bin only	N/A	\$76.20
Additional 240L green waste green-lidded bin only	N/A	\$50.05

Note: Council also provides additional commercial waste and recycling services on a per lift basis whereby bins can be emptied more often than the above-mentioned scheduled service. These additional lifts will be charged in accordance with section 502 which allows Council to 'charge for a service referred to in section 496 or 501 according to the actual use of the service'. Details of these charges, which will be levied via a sundry debtor invoice payable within thirty (30) days, can be found in the Waste Section of Council's 2023/24 Fees and Charges.

Stormwater Levy

Council charges a Stormwater Levy to every household and business in accordance with the policy gazetted by the Minister in October 2005 to improve themanagement of stormwater. The maximum amounts of the Levy are set by Legislation is outside the capped rates to improve the management of stormwater within our City. The Stormwater Levy allows Council to undertake significant improvements to the stormwater system to provide a cleaner and safer environment for the benefit of owners, residents and visitors. The stormwater levies proposed for the 2023/24 rating year are:

Residential Properties	
Units/Strata	\$12.50 per lot
Single Dwellings	\$25.00 per assessment

Business Properties										
Units/Strata Total fee for entire building (using calculation for business premises below) apportioned by the unit entitlement or \$5 per lot (whichever is the greater)										
Business Premises	\$25 per 350m	n² of site area, t	o a maximum	of \$250 (see t	able below)					
Land size (m²)	Up to 350	Up to 700	Up to 1,050	Up to 1,400	Up to 1,750	Up to 2,100	Up to 2,450	Up to 2,800	Up to 3,150	3,151 & over
Charge per year	\$25	\$50	\$75	\$100	\$125	\$150	\$175	\$200	\$225	\$250

For businesses over 3,500m² the full levy will be applied and then discounted to the maximum levy of \$250 per year. This provides an incentive for larger businesses to recycle their stormwater onsite rather than off site. For those properties that choose not to recycle, Council has the option of reducing the discount and therefore increasing the levy for individual assessments.

Section 7.11 (Formerly section 94) Developer Contributions

Section 7.11 of the Environmental Planning and Assessment Act (1979) enables Council to levy contributions for public amenities and services required as a consequence of development.

- Recreational facilities (including open space acquisitions and embellishments)
- Stormwater and Pollution Control Facilities
- Town Centre/Street scaping Improvements
- Community Facilities & Car Parking
- Roads and Traffic Management Facilities
- Plan Administration and Project Management.

Section 7.12 (Formerly Section 94A) Fixed Development Consent Levies

Council's Plans allow for the collection of a fixed development consent levy (between ½ per cent - 1.0 per cent) on applicable development proposals that don't pay section 7.11 contributions. The contribution plans have been prepared in accordance with the Environmental Planning and Assessment Act (1979).

Work on Private land

Council carries out work on private land on a cost recovery basis subject to the provisions of the Local Government Act (1993) unless there are extenuating circumstances and/or are part of Council's existing processes & procedures.

Rating of Gas Mains

Council charges AGL in accordance with the rating of gas mains provisions.

Commercial Activities

Council does not conduct any significant activities of a business or commercial nature.

Other Fees and Charges

Apart from the Rates and Charges outlined above, the full schedule of fees and charges is available as an attachment to this document

Financial Assistance Provided by Council

Council may seek to advance its strategic and operational objectives by providing financial and other support to individuals, community groups and businessentities. In line with Section 356 of the Local Government Act, Council may by way of resolution, contribute money or otherwise grant financial assistance.

To facilitate the provision of financial assistance to individuals, community groups and business entities, Council has adopted a Community Grants & Donations Policy.

The Community Grants & Donations Program provides for the following categories of financial assistance:

- Student Excellence Award where Council provides an annual donation to every primary and secondary school in the Bayside area to award to astudent who has made a significant and positive contribution to their school environment;
- Community Grants -where community groups or business entities can apply for financial assistance to stage not-for-profit civic, community orcultural events which addresses a community need or objective identified in Council's adopted strategic and other plans;
- Donations -where members of the public or community groups can apply for one off donation under the categories of youth representation, seniors' groups and general donations;
- Fee waivers where not for profit community organisations and clubs and in special circumstances, government entities, may be eligible for thewaiver of 50% of the fee for use of Council operated venues and facilities.

In addition to these categories of financial assistance, Council has a Rental Assessment and Subsidy Policy (RASP) providing a property rental subsidy based on specific criteria under the Policy as well as a Community Facilities Occupancy Renewal Policy.

Budget 2023/24

Executive Summary

Under the New South Wales Local Government Act (LGA) 1993, Council is required to prepare and adopt an annual budget by 30 June each year.

A Financial Plan has been developed to assist Council in adopting the budget. The Plan provides information and recommendations on a number of financial issues and highlights options in terms of expected outcomes in a number of key areas such as:

- Long Term Financial Sustainability
- City Projects Program
- Sale of Assets
- Revenue Policy
- Annual Charges Policy
- Pricing Policy
- Statement of Borrowings

The budget for 2023/24 presented in this Financial Plan has been developed through a rigorous process of consultation and review with Council and staff. The budget puts forward the framework for Council to achieve the objectives and actions in the Operational Plan 2023/24. It fits within a longer-term framework which seeks to achieve financial sustainability.

The Financial Plan has been developed within an overall planning framework which guides Council in identifying community needs and aspirations over the next four years through the Delivery Program. The Financial Plan outlines the financial resources required and how they will be used to achieve our Operational Plan outcomes.

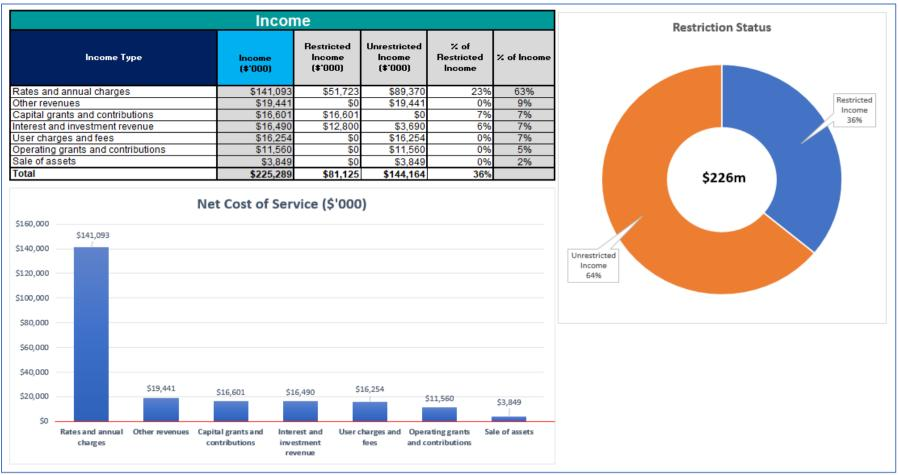
The Financial Plan forecasts a cash surplus of \$48,912 for 2023/24. This has been achieved by using the following parameters:

- Rate Peg set at 3.7% by IPART
- Council's IPART approved rates harmonisation instrument
- Operational income indexed by CPI at 7.5%
- Full Time Equivalent staff of 804 (excluding casuals)
- Other operational expenditure indexed by components of the Local Government Cost Index

As with the majority of councils in NSW, Bayside Council is faced with theissue of costs increasing at a greater rate than general revenue base. As an amalgamated Council, Bayside Council continues to examine strategies to address this issue.

Summary of Income Restriction

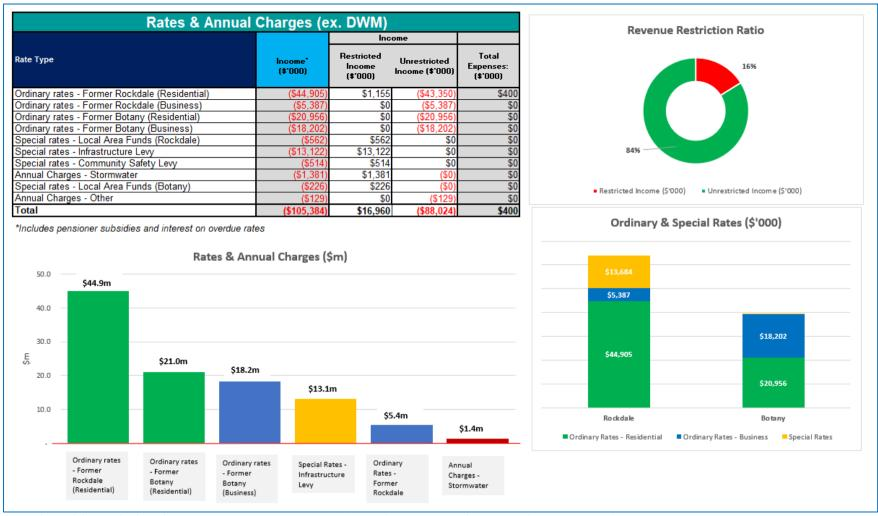
The following summary provides a breakdown of the extent to which Council's income is subject to restrictions. It reveals that out of the projected \$225 million income for the 2023/24 year, 36% of this amount is designated as restricted funds, earmarked solely for specific purposes.



Restricted income included in rates and annual charges include domestic waste changes, Infrastructure Levy, Stormwater levy and local area funds. Restricted interest relates to forecasted income earned on developer contributions.

Financial Plan Context

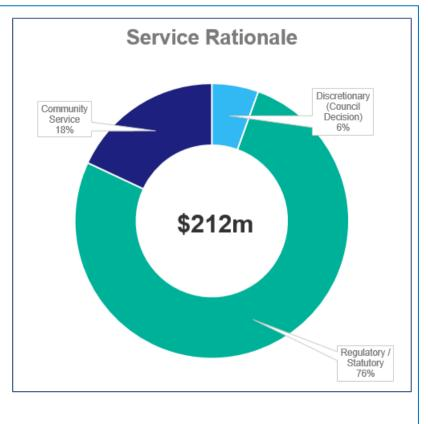
The following diagrams illustrate Council's revenue stream and expenditure allocation for 2023/24. Detailed breakdowns can be found in the BudgetSummary section of this plan.



NB: the table excludes the Domestic Waste Levy & Capital Income and Financial Assistance Grants.

Expenditure Profile by Service Rationale

Category	Description
Regulatory / Statutory / Essential	The provision of these services are mandated through requirements derived from regulations, required as a result of statutory requirements derived from legislation, or are essential services required to be provided by Council.
	E.g., Certification, Councilor Support, Compliance, Infrastructure & Asset management, Workplace Safety, Planning & Strategy, Financial Management & Reporting, Governance, Audit, etc.
Community Services	Services or functions which are not legislated but are expected to be provided by Council or has been agreed with the Community through the CSP. It would be very difficult for council to exit these services. E.g. Community Facilities, Parks and Open Space maintenance, Public Amenities and Street Scape Cleansing Services, Civil Maintenance, and Other Community Services
Discretionary	A service that is purely at the discretion of council and is being provided through a council resolution or has been historically provided to the community. These are services that other organizations are willing to provide and may be better placed to provide. E.g., Events, Economic Development, Commercial Waste, Childcare, Local History.



^{*}The above costs include internal expenses and depreciation expenses.

Long Term Financial Sustainability

The local government sector utilises various key performance indicators to assess a council's financial sustainability over the long term. These indicators primarily focus on the operating result before capital revenue, as well as infrastructure asset renewal and maintenance ratios. Unfortunately, the rising cost of goods and services constantly exceeds council's general income each year, as a result of various external income restrictions, such as rate pegging and pricing regulations. These issues create a structural financial challenge known as the "Income Gap."

To manage the Income Gap, the Council undertakes several measures within its control, such as pursuing grants, maximising discounts via government supply contracts and bulk buying, collaborating with neighbouring councils, striving for efficiencies and continuous improvements, and maximising returns on investments for general income where permissible.

Although the Council's 2023-24 budget shows a cash budget surplus of \$49k, this includes the adjustment for non-cash items, capital works funding, and net reserve movements for the year, and while it is a sign of sound financial management, it does not guarantee long-term financial sustainability.

Although the Council's 2023-24 budget displays an operating surplus before capital income of \$5.3 million, this outcome may seem encouraging, but it fails to reveal the real underlying structural budget deficit.

The primary driver behind the "operating surplus before capital income" is the significant rise in investment income, projected to reach \$16.5 million in the financial year 2023/24, as opposed to \$2.5 million in the previous year. This surge in interest earnings can be attributed to the aggressive monetary policy implemented by the RBA, resulting in higher interest rates. Although the increase in interest income has positively impacted the overall operating financials, it's important to note that approximately 80% of the total interest income is derived from investments tied to specific purposes. As a result, around \$12.8 million of the interest income remains restricted and unavailable for general operations.

Removing this income restriction from the operating surplus, causes a significant shift in the result, turning a surplus of \$5.3 million into a deficit of \$7.5 million. This indicates that although the underlying operating result before capital grants and contributions seems strong, the restrictions imposed on investment income obscure the true structural budget deficit.

This underlying operating deficit before capital can be attributed to various factors, with a substantial portion arising from the Council's inability to fully fund its depreciation expense (i.e., the spending required to address asset deterioration over time), which is due to the constraints imposed on general revenue, as outlined in this report.

Over the past few years, Council's depreciation expense has risen due to the delivery of new, more functional, and visually appealing assets that come with a higher cost and increased associated maintenance costs.

As mentioned in previous reports to Council, there is a projected shortfall in funding for infrastructure maintenance, and there is currently no designated source of funds to meet the required level of infrastructure expenditure over the next decade. To address this shortfall, Council has taken steps by establishing an internally restricted financial reserve known as the Infrastructure Maintenance Reserve. Through the budget process, ongoing recurrent financial improvements are being transferred to this reserve to fund future expenditure on necessary infrastructure asset maintenance and renewal.

As part of this effort, the Council has already transferred over \$3 million to the Infrastructure Maintenance Reserve in the past two years, and an additional allocation of \$2.9 million has been provisioned in the budget for the fiscal year 2022/23. However, due to escalating costs and statutory changes in the upcoming fiscal year 2023/24, Council has had to forego the planned transfer of funds to the Infrastructure Maintenance Reserve in order to accommodate these unforeseen expenses. As a result, this decision has significant long-term financial implications, amounting to approximately \$10 million, further exacerbating the funding shortfall to an estimated total of over \$130 million over the course of the Long-Term Financial Plan (LTFP).

Although individual budgets with operating deficits before capital may be manageable in isolation, the recurring adoption of such budgets underscores the difficulties Council encounters in achieving long-term financial sustainability. To address this challenge, Council will persist in implementing its improvement program across future budget cycles. However, it must also undertake ongoing service reviews, assess asset management practices (including depreciation), and seek alternative sources of revenue.

Similar to numerous other councils in NSW, Bayside Council confronts the issue of escalating costs surpassing its revenue base. Bayside Council remains committed to exploring various strategies to tackle this matter effectively.

Furthermore, Council will be obligated to revise its Long-Term Financial Plan, considering significant fluctuations in inflation and interest rates. This update will utilize the 2023/24 budget as a base and incorporate three scenarios: base, optimistic, and pessimistic.

Statement of Borrowings

In the 2021/22 fiscal year, the Council made the decision to secure external borrowing of \$9.65 million to partially finance a significant upgrade to a park. On June 2, 2022, the Council withdrew the full amount, which will be repaid in quarterly instalments over a three-year term, starting from the date of withdrawal.

By utilising debt funding for major capital projects, the Council is able to safeguard its general revenue, thereby minimising the effect on current levels of community service delivery and promoting the long-term use of assets across generations.

As of June 30, 2023, the Council is expected to have a total external debt of \$10.3 million.

Organisation Wide Budget Summary	2022-2023 Original Budget (\$'000)	2022-2023 Revised Budget (\$'000)	2023-2024 Draft Budget (\$'000)
Income from Continuing Operations			
Rates and annual charges	133,220	134,947	141,093
User charges and fees	10,879	11,650	16,254
Interest and investment revenue	2,453	15,127	16,490
Other revenues	15,654	17,302	19,441
Operating grants and contributions	11,096	9,388	11,560
Capital grants and contributions	21,227	42,503	16,601
Internal income	11,900	11,900	12,449
Total Income from Continuing Operations	206,428	242,816	233,889
Expenses from Continuing Operations			
Employee costs	80,675	76,244	87,245
Borrowing costs	318	318	193
Materials and services	69,419	72,804	74,895
Depreciation and impairment	31,112	31,112	32,454
Other expenses*	3,820	3,820	4,763
Internal Expenses	11,900	11,900	12,449
Total Expenses from Continuing Operations	197,245	196,197	211,999
Operating Surplus from Continuing Operations	9,183	46,619	21,889
Operating (Deficit)/Surplus from Continuing Operations before Capital Grants & Contributions	(12,044)	4,116	5,288
Capital & Reserve Movements			
Capital expenditure	61,831	53,872	71,597
Loan repayments	3,762	3,763	3,600
Proceeds from sale of assets	(3,774)	(3,774)	(3,849)
Book value of assets sold	3,774	3,774	3,849
Net transfers (from)/ to reserves	(21,556)	23,834	(17,053)
Net Capital and Reserve Movements	44,037	81,469	58,144
Net result (including depreciation)	(34,854)	(34,850)	(36,255)
Add back: non-cash items	34.886	34.886	36.304
Cash Budget Surplus	33	37	49

*Other expenses include the cost of the Emergency Services Levy, Council's contribution towards the Sydney Regional Development Fund & payments to other statutory bodies.

Operating Result before Capital Grants and Contributions

The main factor behind the significant increase in the Operating Surplus before Capital Grants and Contributions is the increase in investment income which is projected to be \$16.5 million for 2023/24, in contrast to \$2.5 million in the previous year. The escalation in interest income is a consequence of the RBA's aggressive monetary policy, which has led to higher interest rates. Council's average portfolio return has increased from 0.5% per annum to 4.0% per annum over the last 12 months.

While the increase in interest income has had a positive impact on the operating bottom line, it should be noted that approximately 80% of total interest income is earned from the investment of restricted funds. Therefore approximately \$12.8 million of interest income is restricted and not available for general operations.

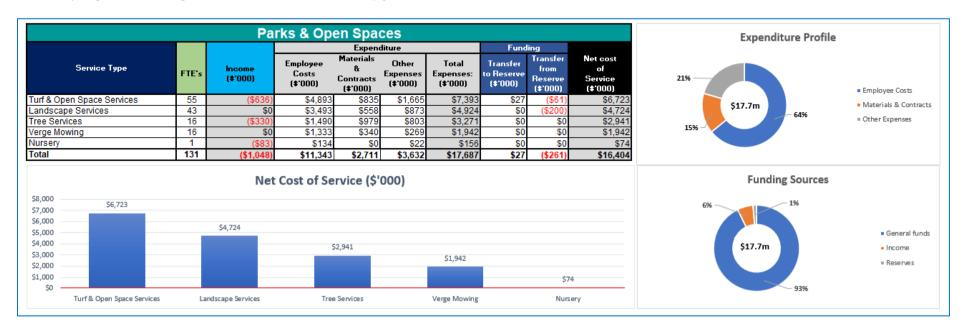
Adding back the restricted interest income to the operating result before capital grants and contributions causes a significant shift in the result, turning a surplus of \$5.3 million into a deficit of \$7.5 million. This indicates that although the underlying operating result before capital grants and contributions seems strong, the restrictions imposed on investment income obscure the true structural budget deficit.

Budget Summaries

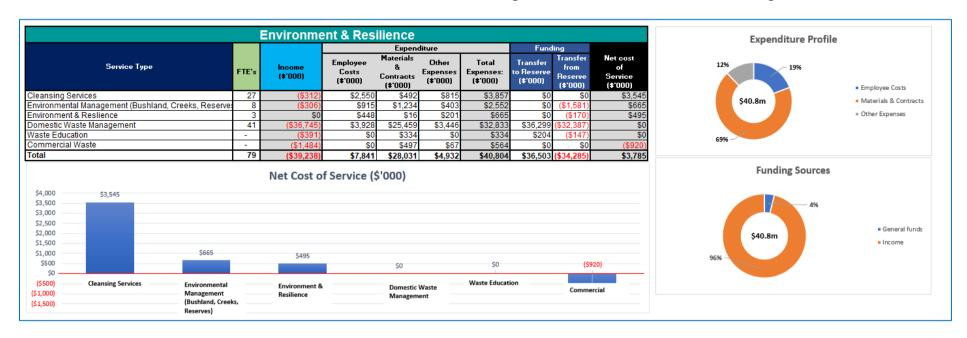
The table below shows Council's operating budget (excluding capital expenditure and associated reserve movements) at a service group level. Further details of each service group are show in the tables that follow.

All Services											
					Expenditure						
Service Group	FTEs	Income* (\$'000)	Employee Costs (\$'000)	Materials & Contracts (\$'000)	Other Expenses (\$'000)	Dep'n & WDV of Assets Disposed (\$'000)	Total Expenses: (\$'000)	Transfer to Reserve (\$'000)	Transfer from Reserve (\$'000)	Net Loan Funding (\$'000)	Net cost of Service (\$'000)
Parks and Open Space	131	(\$1,048)	\$11,343	\$2,711	\$3,632	\$0	\$17,687	\$27	(\$261)	\$0	\$16,404
Environment & Waste	79	(\$39,238)	\$7,841	\$28,031	\$4,932	\$0	\$40,804	\$36,503	(\$34,285)	\$0	\$3,785
Depot Support	16	(\$12,887)	\$1,831	\$342	\$3,969	\$3,849	\$9,992	\$6,330	(\$395)	\$0	\$3,039
Infrastructure	113	(\$4,888)	\$9,925	\$7,560	\$5,617	\$0	\$23,101	\$80	(\$283)	\$0	\$18,010
Planning and Development	72	(\$11,003)	\$8,104	\$1,513	\$741	\$0	\$10,358	\$6,990	(\$389)	\$0	\$5,956
Regulation & Compliance	60	(\$8,275)	\$6,151	\$805	\$1,278	\$0	\$8,235	\$150	(\$350)	\$0	(\$240)
Community	177	(\$13,775)	\$20,702	\$3,832	\$4,642	\$0	\$29,176	\$581	(\$474)	\$0	\$15,508
Executive Management & Governance	32	(\$525)	\$5,772	\$968	\$1,391	\$0	\$8,131	\$250	\$0	\$0	\$7,856
Administration	124	(\$5,572)	\$15,574	\$7,152	\$6,318	\$0	\$29,044	\$1,384	(\$2,494)	\$0	\$22,362
Payment to Statutory Bodies	-	\$0	\$0	\$0	\$6,171	\$0	\$6,171	\$0	\$0	\$0	\$6,171
Depreciation	-	\$0	\$0	\$0	\$0	\$32,454	\$32,454	\$0	\$0	\$0	\$32,454
Loan Funding	-	(\$24)	\$0	\$0	\$193	\$0	\$193	\$0	\$0	\$214	\$383
Rates & Annual Charges (ex. DWM)	-	(\$130,641)	\$0	\$502	\$0	\$0	\$502	\$33,792	\$0	\$0	(\$96,348)
Total	804	(\$227,876)	\$87,245	\$53,416	\$38,885	\$36,304	\$215,849	\$86,086	(\$38,931)	\$214	\$35,342

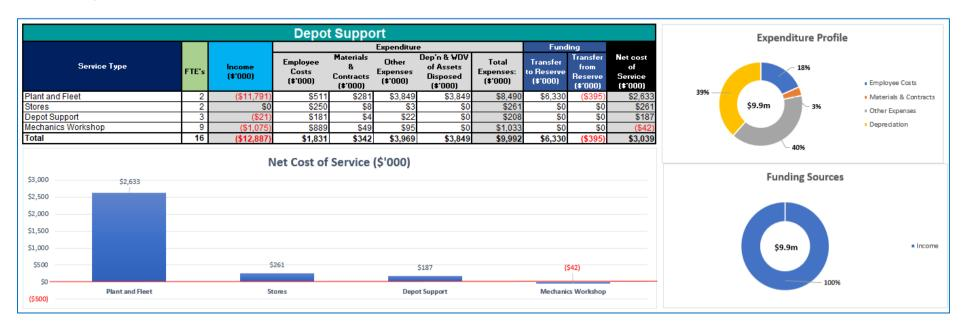
Parks and Open Space: Maintenance of Council's passive and active community spaces, floral displays, gateways, gardens, landscaping and management of urban tree canopy.



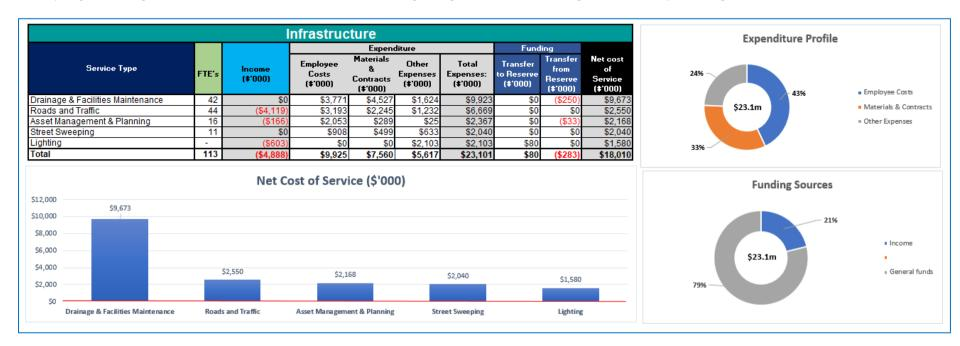
Environment & Waste: Includes the domestic waste service, cleansing services and environmental management.



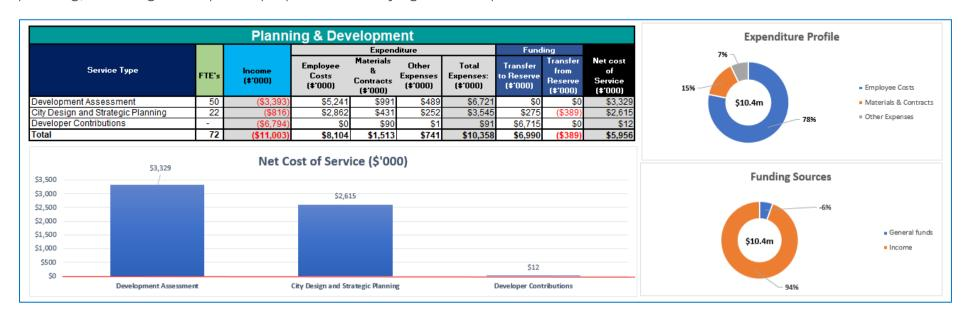
Depot Support: Internal support services for the outdoor workforce that includes the mechanics workshops, stores and plant and fleet operations.



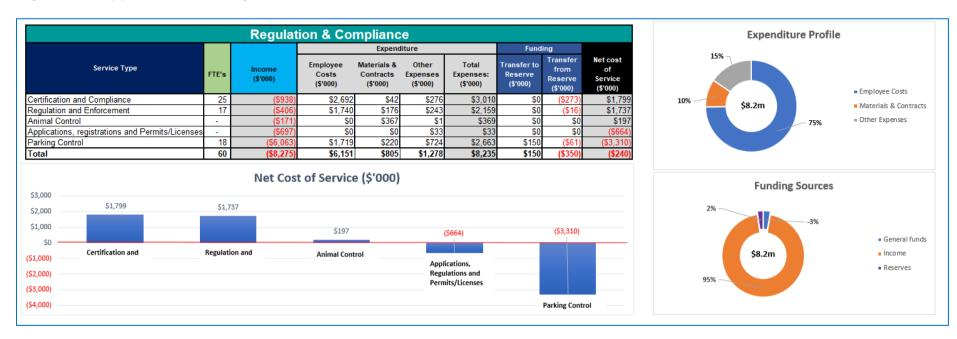
Infrastructure: Maintenance and upkeep of Council's infrastructure assets. Includes functional areas of roads, traffic, street sweeping, drainage and facilities maintenance, street lighting and asset management and planning.



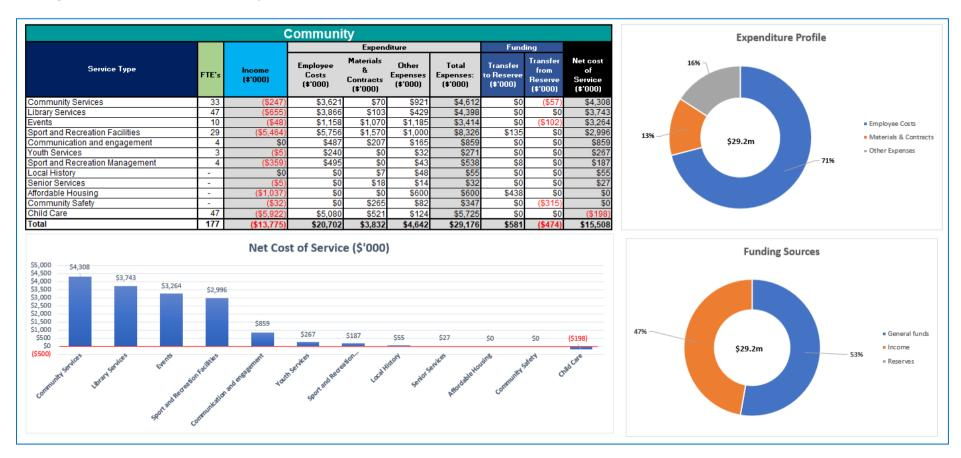
Planning & Development: Includes the strategic planning and development assessment functions that are essential for city planning, assessing development proposals and levying of developer contributions to fund future infrastructure.



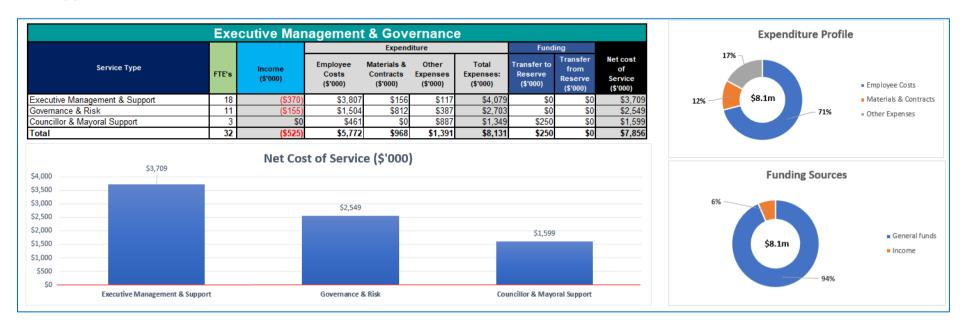
Regulation & Compliance: Includes functions such as councils parking compliance, animal control, certification, environment regulations, applications and registrations.



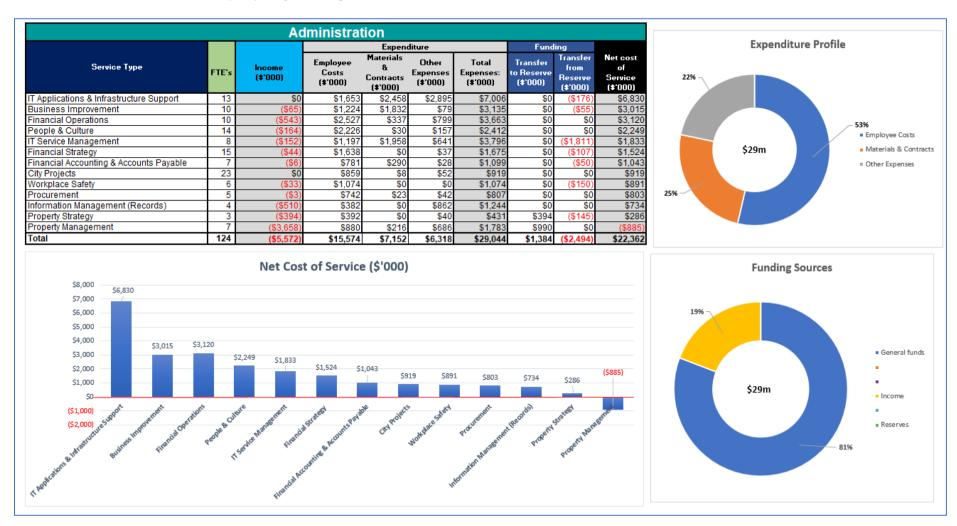
Community: External facing community services that include community safety initiatives, sport and recreation facilities management, customer services, youth services, childcare, etc.



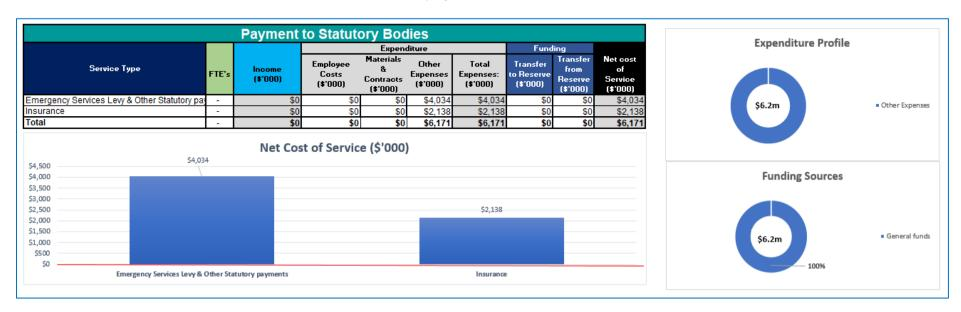
Executive Management & Governance: Includes the overall governance function, executive management, councillor payments and support.



Administration: Internal corporate services that support external facing services. Includes functions such as people & culture (HR) function, IT, finance and property management.



Statutory Payments & Insurance: Payments made by Council to other levels of Government and insurance premiums. Council does not have discretion in the amounts levied for these payments.



City Projects Program

Introduction

The City Projects Program outlines Council's plan for renewal, expansion and/or new infrastructure, property, plant and equipment (IPPE) assets. These community owned assets help to support the many services and facilities provided to the public such as parks and open space, playgrounds, footpaths, public swimming pools, roads, stormwater systems, community buildings and libraries. The investment of community funding in these assets helps to ensure the availability of these services for current and future generations of Bayside residents.

Program	Tota	al FY 2023-24
Open Spaces	\$	32,861,232
Roads and Transport	\$	14,260,010
Plant, Fleet and Equipment	\$	9,120,000
Buildings and Property	\$	5,866,000
Stormwater Drainage	\$	4,450,000
IT and Communications	\$	1,475,000
Beaches and Waterways	\$	665,000
Library Resources	\$	500,000
Pools & Aquatic Centres	\$	2,270,000
Asset Planning and Systems	\$	130,000
Total Capital Works	\$	71,597,242

Funding Sources	Amount (\$)
Infrastructure Levy Reserve	\$ 19,537,500
Developer Contributions	\$ 19,498,736
Voluntary Planning Agreements	\$ 3,657,000
Capital Grants	\$ 9,777,006
Plant & Equipment Reserve	\$ 6,320,000
Domestic Waste Reserve	\$ 5,720,000
Loan Funding Reserve	\$ 2,585,000
Office Equipment & IT Reserve	\$ 1,200,000
General Funds	\$ 793,000
Community Safety Levy Reserve	\$ 689,000
Infrastructure Maintenance Reserve	\$ 770,000
Stormwater Levy Reserve	\$ 400,000
Strategic Priorities Reserve	\$ 275,000
Roads Reserve	\$ 275,000
Local Area Funds Reserve	\$ 100,000
Total	\$ 71,597,242

Program / Project		TOTAL	
Asset Planning and Systems Asset Forward Planning Asset Inspection & Revaluation Programs	\$	130,000	
Beaches and Waterways Foreshore Infrastructure Seawall - Rock Armouring	\$	665,000	
Buildings and Property Building - New and Improvements, Renewals & Rehabilitation Mascot Public Toilet Block - Botany Rd Seniors & Community Centre - Accessible Toilet Upgrades Project Management Of M6 Works Fitout Of 1-7 Green Street Alf Kay Eastlakes Community Hall Renewal Beach Hut Dolls Point Mascot Oval Upgrade Works Moorefield Bowling Club Botany Golf Course Amenities And Proshop Sir Joseph Banks Park - Car Park And Toilet Design Bexley Depot Hvac Replacement Lrci Bexley Tennis Courts Citywide High Priority Asbestos Actions Program Botany Shopping Centre Public Toilet Block Kingsgrove Avenue Reserve Amenities Picnic Shelters Renewal Rockdale Community And Civic Centre Renewal Kogarah West Senior Citizens Centre Renewal Bona Park Girl Guide Hall Demolition Of Toilet Block Shaw St Bexley North Demolition Of Toilet Block Booralee Park - Daniel Street Demolition Of Cahill Park Dog Club Store Demolition Of Gilchrist Park Scout Hall Mascot Depot Upgrades Mascot Childcare Centre - Awning Installation Mutch Park Tennis Courts Amenities Rehabilitation - Design Wilsons Cottage Heritage Garden	\$	5,866,000	

Program / Project		TOTAL	
IT and Communications Software Application Lifecycle It & Communications Program Cloudmaster Renewal Smart Camera System	\$	1,475,000	
Library Resources Library Resources Purchase Library Resources	\$	500,000	
Active Parks Barton Park Open Space And Recreation Renewal Scarborough Park Improvements - Detailed Design Scarborough Park Tennis Courts - Detailed Assessment Rockdale Womens Turf Netball Court Reconstruction Cahill Park Oval Irrigation Bexley Oval Sports Field Lights Basketball - 1 Full Court Sans Souci Cahill Park Cricket Net Reallocation Gilchrist Park Cricket Net Renewal Tonbridge Reserve Cricket Net Renewal Basketball Court Bexley Botany Golf Course Dam Rehabilitation And Irrigation Astrolabe Park Master Plan, Detailed Design Riverine Park Sewer Connection	\$	32,861,232	
Passive Parks Wolli Creek Town Park Kyeemagh Lighting Upgrade - Studdert To Kyeemagh Community Domestic Violence Memordian Garden - Mutch Park Continuous Barrier Renewal (Fences/Bollards) Removal Of Underground Storage Tanks, Muddy Creek Depena Reserve Park Land Retaining Wall Renewal Nilson Avenue Reserve Upgrade Following Play Removal Fence - Chauvel Green Park Mascot Memorial Fence Victory Reserve Upgrade Sir Joseph Banks Foreshore Rd Carpark Seating Renewal - Parks And Bus Stops (Annual Ongoing)			

	23-24 City Projects Program	
Program	/ Project	TOTAL
Playgro Natural	Sir Joseph Banks Park Enhancements To Existing Playspace Playground Renewal - Victory Reserve Playspace Renewal - Patricia Carlon Reserve Playground Renewal - Empress Reserve Playground Renewal - Noel Seiffert Reserve Playspace Renewal - Heslehurst Reserve, Brighton-Le-Sands Playspace Renewal - Booralee Park Scarborough Park Lighting Playspace Design - Gardiner Park Playground Renewal /Refurbishment - Chant Reserve Environment Tree Planting In Public Domain & Open Space	
	Mcburney Reserve Embellishment	
	And Equipment Eplacement Domestic Waste Plant Replacement General Plant Replacement Heavy Plant Replacement Motor Vehicle Replacement	\$ 9,120,000
Pools and A	quatic Centres	\$ 2,270,000
Pools	Botany Aquatic Centre Redevelopment Botany Aquatic Centre Waterplay Construction Angelo Anestis Concept Design For Upper Level Carpark	
Roads and 1	Fransport Fran	\$ 14,260,010
Bridges	s and Structures Sir Joseph Banks Park Timber Footbridge Remediation Pedestrian Safety Brick Barrier On Railway Road Bridge Bridge Renewal - Rockdale Plaza Drive To The Strand Rockdale Hartill-Law Ave Bardwell Park Bridge Remediation - Stage 2 Bridge And Structures Renewal Program Stan Moses Reserve Sans Souci Footbridge Remediation -	
Car Par	ks Depena Reserve And Cook Park Sandringham - Carpark Upgrade Sir Joseph Banks Park - Fremlin Street Car Park	

FY 2023-24 City Projects Program

Program / Project TOTAL

Pedestrian Access and Mobility

Foreshore Path Renewal And Upgrade

Her Way Program

Footpath Rehabilitation And Renewal Program

Pedestrian Links Arncliffe To Barton Park

Pallisade Fence Renewal Of Unsafe Handrail

New Footpath Chestnut Dr.

Meriel St - New Footpath

Page Street Pedestrian Crossing Lighting

Lrci Phase 4 New Footpaths

Lighting Under M5 Off Eve St Shared Path

New Footpath Cook Park Along Waradiel Creek

Sign Replacement

Handley Ave - New Footpath

Mainerd Ave - New Footpath

Middleton Avenue - New Footpath

Orpington St - New Footpath

Road Pavements

Heaw Patching Grant Program

Road Renewal - West Botany Street, Rockdale

Road Renewal - Pemberton St

Road Renewal - New Illawarra Rd. Bexley North

Road Renewal - Washington St

Capital Road Patching

Road Renewal - Florence St

Road Renewal - Watkin St

Road Renewal - Gloucester St

Road Renewal - Station St

Road Renewal - Russell Avenue

Road Renewal - Horbury St

Road Renewal - Medway St

Road Renewal - Victoria St

Road Renewal - Ellerslie Rd

Kerb And Gutter Renewal Chuter Ave Ramsgate Beach

Road Renewal - Henson St

Road Renewal - Fripp St

Road Renewal - Wollongong Rd

Road Renewal - Tierney Ave

Road Renewal - Wazur St

Road Renewal - Henry St, Carlton

Road Pavement Testing And Design For 2023/24 Program

Road Renewal - Carrisbrook Ave

Road Renewal - Ascot St

Road Renewal - Fowler Ave

Road Renewal - Lloyd Ln

Road Renewal - Avenal Ln

Program / Project	TOTAL
Traffic and Road Safety Bestic Street Traffic Facilities Wentworth Ave/ Baker St/ Page St Intersections Bonar Street & Mt Olympus Lighting Traffic Committee Program Traffic Facility Renewal Traffic Facility Renewal Grace Campbell Dr And K&G Renewal Prior Resheet Program Parking Area And Drainage 222 - 230 Kingsgrove	
Stormwater Drainage	\$ 4,450,000
Drainage Infrastructure Bonar Street Stormwater Stage 2 Stormwater Drainage Rehab And Renewal Program Stormwater Asset Condition Investigation Stormwater Capital Patching And Repair Bardwell Valley Stream Bank Management	
Total	\$ 71,597,242





Bayside Customer Service Centres

Rockdale Library, 444-446 Princes Highway, Rockdale Westfield Eastgardens, 152 Bunnerong Road, Eastgardens Monday to Friday 8:30am - 4:30pm

> Phone 1300 581 299 | 9562 1666 Email council@bayside.nsw.gov.au Web www.bayside.nsw.gov.au